

Simulating at realistic quark masses: pseudoscalar decay constants and chiral logarithms

Meinulf Göckeler^a, Roger Horsley^{*b}, Yoshifumi Nakamura^c, Dirk Pleiter^c, Paul E. L. Rakow^d, Gerrit Schierholz^{ce}, Wolfram Schroers^c, Thomas Streuer^f, Hinnerk Stüben^g and James M. Zanotti^b

- ^a Institut für Theoretische Physik, Universität Regensburg, 93040 Regensburg, Germany
- ^b School of Physics, University of Edinburgh, Edinburgh EH9 3JZ, UK
- ^c John von Neumann Institute NIC / DESY Zeuthen, 15738 Zeuthen, Germany
- ^d Department of Mathematical Sciences, University of Liverpool, Liverpool L69 3BX, UK
- ^e Deutsches Elektronen-Synchrotron DESY, 22603 Hamburg, Germany
- f Department of Physics and Astronomy, University of Kentucky, Lexington KY 40506, USA
- g Konrad-Zuse-Zentrum für Informationstechnik Berlin, 14195 Berlin, Germany
 E-mail: meinulf.goeckeler@physik.uni-regensburg.de,
 rhorsley@ph.ed.ac.uk, yoshifumi.nakamura@desy.de,
 dirk.pleiter@desy.de, rakow@amtp.liv.ac.uk, gsch@mail.desy.de,
 wolfram.schroers@feldtheorie.de, thomas.streuer@uky.edu,
 stueben@zib.de, jzanotti@ph.ed.ac.uk

QCDSF-UKQCD Collaboration

Due to improvements in computer performance and algorithms, the rapidly increasing cost for unquenched Wilson-type fermions with lighter quarks has been ameliorated and new simulations are now possible. Here we present results using two flavours of O(a)-improved Wilson fermions for meson decay constants at pseudoscalar masses down to 320 MeV. Results are at several lattice spacings down to about 0.07 fm and include a non-perturbative determination of the renormalisation constant. This enables us to attempt contact with (partially quenched) chiral perturbation theory.

XXIVth International Symposium on Lattice Field Theory July 23-28, 2006 Tucson, Arizona, USA

* (Spea	aker.
-----	------	-------

1. Introduction

Chiral extrapolations of lattice data to the physical pion mass and the continuum or $a \to 0$ limit remain major sources of systematic uncertainty in the determination of hadron masses and matrix elements. A test that lattice QCD must successfully pass before predictions can be fully trusted is to reproduce known experimental results. One such indicator is the determination of meson decay constants, such as f_{π^+} and f_{K^+} , with phenomenological values of $92.42 \pm 0.07 \pm 0.25 \, \text{MeV}$ and $113.0 \pm 1.0 \pm 0.3 \, \text{MeV}$, [1] respectively. The problem is that simulations for smaller quark masses rapidly become very costly in computer time. Recent advances have been on two fronts: firstly faster machines have become available, with speeds in the Tflop range and secondly the hybrid Monte Carlo algorithm used in the simulations has been improved. In particular in the new simulations reported here, we have used trajectory length one with three time scales in the molecular dynamic step (one for the glue term [2] and now two [3] for the fermion term in the action) which allowed the computationally expensive pieces to be updated less frequently. This was coupled with the use of an auxiliary fermion mass, [4].

The results reported here use Wilson glue (plaquette) and two mass degenerate O(a)-improved Wilson quarks (so effectively we are simulating 2-flavour QCD). As emphasised by Lüscher [5], these 'clover' fermions are well understood: in particular the addition of certain irrelevant terms, both in the action and operators, and the non-perturbative determination of their coefficients allow discretisation errors to be reduced to $O(a^2)$. For example adding the 'clover' term together with the appropriate coefficient c_{sw} is sufficient to determine the O(a)-improved masses, such as the pseudoscalar mass m_{ps} while to determine the decay constant, given by

$$\langle 0|\mathscr{A}_4|ps\rangle = \frac{f_{ps}}{\sqrt{2}}m_{ps},\tag{1.1}$$

the axial current \mathscr{A}_{μ} must also be O(a)-improved, which can be achieved by setting

$$\mathcal{A}_{\mu} = Z_A \mathcal{A}_{\mu}^{MP}, \qquad \mathcal{A}_{\mu}^{MP} = \left(1 + \frac{1}{2}b_A(am_{q_1} + am_{q_2})\right) \left(A_{\mu} + c_A a \partial_{\mu} P\right),$$
 (1.2)

where $A_{\mu} = \overline{q}_1 \gamma_{\mu} \gamma_5 q_2$ and $P = \overline{q}_1 \gamma_5 q_2$.

Several years ago we started simulations at four β values and reached pseudoscalar masses of $\sim 600\,\mathrm{MeV}$. We have started new simulations at $\beta=5.29$ and $\beta=5.40$ at lower quark masses. Our present status of the lower quark mass runs used in this report is given in Table 1. This has enabled us to reach pseudoscalar masses of 350 MeV or less. The force-scale was the unit used to set the scale, together with a reference value $r_0=0.5\,\mathrm{fm}$. Our results for r_0^S/a are shown in Fig. 1. In our extrapolations we presently include results for heavier pseudoscalar masses; hopefully the situation will improve with more smaller quark mass results being generated so that a linear fit for the lighter quark masses will suffice. The extrapolated values of r_0^S/a in the chiral limit $(r_0/a)_c$ are used to determine the scale.

2. Chiral perturbation theory

While the sea quark masses (S) are given (implicitly) in Table 1, valence quarks (V) do not have to be chosen to have the same mass. Chiral Perturbation Theory, χPT , has been extended to

β	κ^{S}	Volume	Trajs	m_{ps}^{SS}/m_{vec}^{SS}	$m_{ps}^{SS}L$	a[fm]	L[fm]	$m_{ps}^{SS}[\text{MeV}]$
5.25	0.13575	$24^3 \times 48$	6000	0.60	6.1	0.085	2.05	590
5.29	0.1359	$24^{3} \times 48$	4900	0.61	5.8	0.081	1.95	580
5.29	0.1362	$24^{3} \times 48$	3400	0.42	3.7	0.081	1.95	380
5.29	0.13632	$32^3 \times 64$	1200	0.42	4.2	0.081	2.60	320
5.40	0.1361	$24^{3} \times 48$	3600	0.63	5.3	0.072	1.73	610
5.40	0.1364	$24^{3} \times 48$	2800	0.51	3.6	0.072	1.73	410

Table 1: Present data sets. The new runs are at $(\beta, \kappa^S) = (5.29, 0.1362)$, (5.29, 0.13632) and (5.40, 0.1364), where 'S' means sea quark. m_{ps}^{SS} , m_{vec}^{SS} are the pseudoscalar and vector particle masses respectively. L is the box size. For comparison, experimentally $m_{\pi^+}/m_{\rho^+} \sim 0.18$ and $m_{\pi^+} \sim 140\,\text{MeV}$.

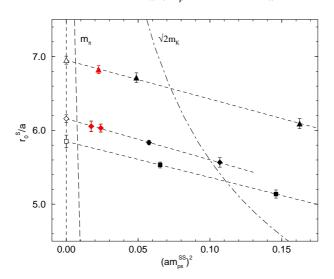


Figure 1: Results for r_0^S/a versus $(am_{ps}^{SS})^2$ for $\beta = 5.25$ (squares), 5.29 (diamonds) and 5.40 (triangles). The new runs are shown in red. Linear fits have been used to extrapolate r_0^S/a to the chiral limit, the results being denoted by open symbols. The vertical dashed lines (left to right) represent the chiral limit, and using LO χ PT approximate positions of a $\bar{l}l$, and fictitious $\bar{s}s$ pseudoscalar particle computed from π^+ and K^+ respectively.

Partially Quenched Chiral Perturbation Theory, $PQ\chi PT$, [6, 7]. While it is expensive to generate dynamical configurations, it is computationally cheaper to evaluate correlation functions on these configurations, so that a range of valence quark masses can be used. Using the Leading Order, LO, and Next to Leading Order, NLO, results [7] for the pseudoscalar masses and decay constants in terms of the quark mass, we eliminate (iteratively) the quark mass from these equations to give for degenerate mass valence quarks

$$F_{ps}^{VV} = f_a + f_b (M_{ps}^{SS})^2 + f_c (M_{ps}^{VV})^2 + f_d \left((M_{ps}^{SS})^2 + (M_{ps}^{VV})^2 \right) \ln \left((M_{ps}^{SS})^2 + (M_{ps}^{VV})^2 \right), \quad (2.1)$$

where we have also rescaled the pseudoscalar mass, m_{ps}^{AB} , and decay constant, f_{ps}^{AB} with say r_{0c} , ie

$$M_{ps}^{AB} = r_{0c} m_{ps}^{AB}, \qquad F_{ps}^{AB} = r_{0c} f_{ps}^{AB},$$
 (2.2)

with $A,B \in \{V,S\}$. f_a (the LO result) and f_i , i=b,c,d are given in terms of the low energy constants, LECs, $\alpha_4 \sim -0.76$, $\alpha_5 \sim 0.5$ (evaluated at a scale $\mu = \Lambda_{\chi} = 4\pi f_0$) and $f_0 \sim 86.2 \,\text{MeV}$ (the decay constant in the chiral limit) [8] by¹

$$f_{a} = r_{0c}f_{0}$$

$$f_{b} = \frac{1}{(4\pi)^{2}r_{0c}f_{0}} \left[\frac{1}{2}n_{f}\alpha_{4} + \frac{1}{4}n_{f}\ln\left(2(4\pi r_{0c}f_{0})^{2}\right) \right]$$

$$f_{c} = \frac{1}{(4\pi)^{2}r_{0c}f_{0}} \left[\frac{1}{2}\alpha_{5} + \frac{1}{4}n_{f}\ln\left(2(4\pi r_{0c}f_{0})^{2}\right) \right]$$

$$f_{d} = -\frac{1}{(4\pi)^{2}r_{0c}f_{0}} \frac{1}{4}n_{f}.$$
(2.3)

When V = S, eq. (2.1) further simplifies to

$$F_{ps}^{SS} = f_a + (f_b + f_c + 2f_d \ln 2)(M_{ps}^{SS})^2 + 2f_d(M_{ps}^{SS})^2 \ln(M_{ps}^{SS})^2.$$
 (2.4)

From eq. (2.1) the pion and kaon decay constants can be found. We have two mass degenerate sea quarks which we associate with the light quark (l where $m_l = (m_u + m_d)/2$), together with two valence quarks, which we associate with either the light, l, quark or the strange, s, quark. Again manipulating the structural form of the LO and NLO equations gives the result

$$F_{\pi^{+}} = f_{a} + (f_{b} + f_{c} + 2f_{d} \ln 2)M_{\pi^{+}}^{2} + 2f_{d}M_{\pi^{+}}^{2} \ln M_{\pi^{+}}^{2}$$

$$F_{K^{+}} = f_{a} + \left(f_{b} + f_{d} \left(\ln 2 + \frac{2}{n_{f}^{2}}\right)\right)M_{\pi^{+}}^{2} + \left(f_{c} + f_{d} \left(\ln 2 - \frac{2}{n_{f}^{2}}\right)\right)M_{K^{+}}^{2}$$

$$+ f_{d} \left(1 - \frac{1}{n_{f}^{2}}\right)M_{\pi^{+}}^{2} \ln M_{\pi^{+}}^{2} + \frac{f_{d}}{n_{f}^{2}}M_{\pi^{+}}^{2} \ln \left(2M_{K^{+}}^{2} - M_{\pi^{+}}^{2}\right) + f_{d}M_{K^{+}}^{2} \ln M_{K^{+}}^{2}.$$

$$(2.5)$$

Determining the f_a and f_i , i = b, c, d coefficients means that the pion and kaon decay constants can be found. While degenerate quark masses are sufficient, see eq. (2.1), for both pion and kaon decay constants, only the pion decay constant is possible with just sea quarks, eq. (2.4).

Detecting chiral logarithms is a notorious problem, but is necessary as it shows that we are entering a regime where χPT is valid. This is particularly difficult for decay constants, as can be seen from eq. (2.1) that this term is $\propto \left((M_{ps}^{SS})^2 + (M_{ps}^{VV})^2\right) \ln\left((M_{ps}^{SS})^2 + (M_{ps}^{VV})^2\right)$ which for fixed $(M_{ps}^{SS})^2$ does not vary much with $(M_{ps}^{VV})^2$. We wish for a term $\propto (M_{ps}^{SS})^2 \ln(M_{ps}^{VV})^2$. As suggested in [7] considering the ratio

$$R \equiv \frac{F_{ps}^{VS}}{\sqrt{F_{ps}^{VV}F_{ps}^{SS}}} - 1 = \frac{f_d}{n_f^2 f_a} \left((M_{ps}^{SS})^2 \ln \frac{(M_{ps}^{VV})^2}{(M_{ps}^{SS})^2} + (M_{ps}^{SS})^2 - (M_{ps}^{VV})^2 \right), \tag{2.7}$$

(with $f_d/(n_f^2 f_a) = -1/(4n_f(4\pi r_{0c}f_0)^2)$ enhances these chiral logarithms. The disadvantage is that mixed quark mass correlators $(V \neq S)$ must be computed. Note also that eqs. (2.1), (2.7) probe different parts of the χ PT expression; as can be seen from eqs. (19) and (20) of [7], eq. (2.7) sees only the $O(1/n_f)$ terms, while eq. (2.1) probes the remaining O(1), $O(n_f)$ terms.

¹If we had rescaled the pseudoscalar mass and decay constant with r_0^S/a (rather than $(r_0/a)_c$ as here) $r_0^S/a = (r_0/a)_c \left(1 - r_m (M_{ps}^{SS})^2 + \ldots\right)$ would just give an additional term $-(4\pi f_0 r_{0c})^2 r_m$ in eq. (2.3) in the square brackets for f_b .

3. Results

We use the well-established procedure outlined in [9] to compute decay constants. We only note here that in eq. (1.2), the improvement coefficient, c_A , has been computed non-perturbatively, [10], while b_A is only known perturbatively (we use a tadpole improved version here, [11]). We expect, however, that as the quark masses used here are quite small this leads to negligible corrections. The renormalisation constant has also been non-perturbatively computed, [10, 11] (the differences between these results appear to be $O(a^2)$ and hence vanish in the continuum limit).

We first investigate to see if we are entering a region where chiral logarithms are becoming visible. In Fig. 2 we show R defined in eq. (2.7) for $\beta = 5.29$ and $\kappa = 0.1359$ and 0.1362, together

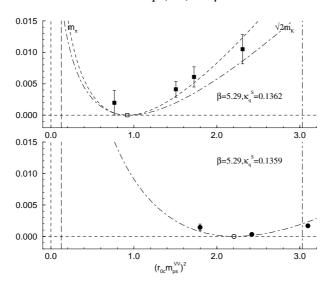


Figure 2: Results for R, eq. (2.7) for $(\beta, \kappa^S) = (5.29, 0.1359)$ (circles) and (5.29, 0.1362) (squares), against $(M_{ps}^{VV})^2 \equiv (r_{0c}m_{ps}^{VV})^2$. The opaque symbols represent the points where $V \equiv S$ when $R \equiv 0$ identically. The dash-dotted curves are also defined in eq. (2.7) and are plotted with c = -0.01659 (using $r_0 f_0 \sim 0.218$). The dashed curve is a fit, yielding $c \sim -0.0227$ or $r_{0c} f_0 \sim 0.187$. Other notation as Fig. 1.

with the curve also given in eq. (2.7). While we do not expect much influence from the chiral logarithm, the curves track the data quite well, indeed out to reasonably large quark masses. So it would appear the chiral logarithms are visible of about the expected size. (But note the y-axis scale – we have subtracted 1, so really this is a very small effect of O(1%).)

To determine the decay constants we must first take the continuum limit of the data, and then determine f_a and f_i , i = b, c, d. But as χPT is an infra-red expansion, while the $a^2 \to 0$ limit is ultra-violet and as we are using O(a)-improved fermions then we expect that there will be no problems with the order of the limits, ie first chiral and then continuum. More drastically we shall presently assume that we can ignore any $O(a^2)$ error. This assumption must however be checked in the future.

We now turn to a consideration of the partially quenched results. In Fig. 3 we show the results together with a fit from eq. (2.1). This is a global fit giving one parameter set f_a and f_i , i = b, c, d with values 0.190(16), 0.017(13), 0.030(12), -0.0015(59) respectively. (The fit is reasonably good given the fact that the data has three varying parameters: β , κ^S and κ^V .) We first note the

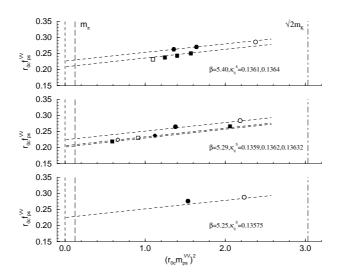


Figure 3: Results for $F_{ps}^{VV} \equiv r_{0c} f_{ps}^{VV}$ for the data sets given in Table 1. The fit curves are given by eq. (2.1), for a common parameter set. The opaque symbols represent the points with $V \equiv S$. Other notation as Fig. 1.

the value of $f_a \equiv r_{0c}f_0$ is in good agreement with the value determined from R. However using this value to determine f_d (see eq. (2.3)) gives ~ -0.017 , indicating that we should be seeing a much stronger logarithmic dependence (indeed the curves are almost linear). Furthermore using f_a and f_b , f_c gives from eq. (2.3) the values $\alpha_4 \sim -0.71$, $\alpha_5 \sim -0.63$. α_4 is in reasonable agreement with other phenomenological estimates; but α_5 is not. So at the moment there is no unambiguous confirmation of χ PT.

Consider now the sea quarks alone. In Fig. 4 we show these results. The curve joining the

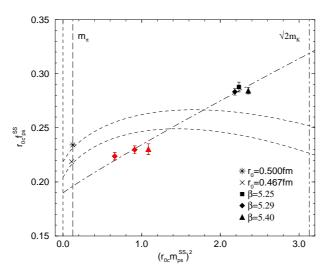


Figure 4: Results for $F_{ps}^{SS} \equiv r_{0c} m_{ps}^{SS}$ for the data sets in Table 1. The fit curve (dashed-dotted line) is taken from eq. (2.4) using the parameters that have been determined from Fig. 3. The dashed curves are possible phenomenological curves, using eqs. (2.3) and (2.4). The experimental value of $F_{\pi^+} \equiv r_0 f_{\pi^+}$ is indicated by a star and cross for $r_0 = 0.5$ fm and 0.467 fm respectively. Other notation as Fig. 1.

points uses the previously determined f_a , f_i , i = b, c, d coefficients. Consistency is seen. The

position of the new results is perhaps surprising because they have dropped to almost below where the phenomenological value might lie. Also shown is a possible phenomenological curve from eq. (2.3) for $r_0 = 0.5$ fm. As previously found here there is little agreement with the lattice results. Reducing the r_0 scale helps somewhat, the second curve shows the phenomenological results using $r_0 = 0.467$ fm, a result we estimated previously, see eg [11]. (This, of course, has the effect of making our pseudoscalar masses larger and box size smaller in Table 1.) It would seem that the strict applicability of χ PT is restricted to a rather narrow region $r_{0c}m_{ps}^{SS}\lesssim 1$; the choice of the scale is also rather delicate. Another issue are possible finite-size effects, which we are planning to investigate later.

Finally we note values of $f_{\pi^+}=77(4)\,\mathrm{MeV}$, $f_{K^+}=93(1)\,\mathrm{MeV}$ for $r_0=0.5\,\mathrm{fm}$ and $f_{\pi^+}=82(5)\,\mathrm{MeV}$, $f_{K^+}=98(2)\,\mathrm{MeV}$ for $r_0=0.467\,\mathrm{fm}$. Clearly using f_{K^+} to set the scale would, at present, make the lattice finer. The dimensionless ratio f_{K^+}/f_{π^+} is ~ 1.21 , 1.19 for $r_0=0.5\,\mathrm{fm}$, 0.467 fm respectively, to be compared with $(f_{K^+}/f_{\pi^+})_{expt}\sim 1.223$.

Acknowledgements

The numerical calculations have been performed on the Hitachi SR8000 at LRZ (Munich), on the Cray T3E at EPCC (Edinburgh) [13], on the Cray T3E at NIC (Jülich) and ZIB (Berlin), as well as on the APEmille and APEnext at DESY (Zeuthen), while configurations at the smallest three pion masses have been generated on the BlueGeneLs at NIC/Jülich, EPCC at Edinburgh and KEK at Tsukuba by the Kanazawa group as part of the DIK research programme. We thank all institutions. This work has been supported in part by the EU Integrated Infrastructure Initiative Hadron Physics (I3HP) under contract RII3-CT-2004-506078 and by the DFG under contract FOR 465 (Forschergruppe Gitter-Hadronen-Phänomenologie). We would also like to thank A. C. Irving for providing updated results for r_0^S/a prior to publication.

References

- [1] W.-M. Yao et al., J. Phys. G33, 1 (2006).
- [2] A. Ali Khan et al., Phys. Lett. **B564**, 235 (2003) [hep-lat/0303026].
- [3] C. Urbach et al., Comput. Phys. Commun. 174, 87 (2006) [hep-lat/0506011].
- [4] M. Hasenbusch, Phys. Lett. **B519**, 177 (2001) [hep-lat/0107019].
- [5] M. Lüscher, PoS LAT2005, 002 (2005) [hep-lat/0509152].
- [6] C. Bernard et al., Phys. Rev. **D49**, 486 (1994) [hep-lat/9306005].
- [7] S. R. Sharpe, Phys. Rev. **D56**, 7052 (1997), erratum ibid. **D62**, 099901 (2000) [hep-lat/9707018].
- [8] G. Colangelo et al., Eur. Phys. J. C33, 543 (2004) [hep-lat/0311023].
- [9] M. Göckeler et al., Phys. Rev. **D57**, 5562 (1998) [hep-lat/9707021].
- [10] M. Della Morte et al., JHEP **0503**, 029 (2005) [hep-lat/0503003].
- [11] A. Ali Khan et al., hep-lat/0603028.
- [12] M. Della Morte et al., JHEP **0507**, 007 (2005) [hep-lat/0505026].
- [13] C. R. Allton *et al.*, Phys. Rev. **D65**, 054502 (2002) [hep-lat/0107021].