PoS

Searches for Chargino-Neutralino Production at the Tevatron

Jared Yamaoka**

Duke University Department of Physics Physics Bldg., Science Dr. Box 90305 Durham, NC 27708 USA E-mail: yamaoka@cern.ch

> The production of chargino-neutralino $(\chi_1^{\pm}\chi_2^0)$ pairs and their subsequent leptonic decays is one of the most promising supersymmetry (SUSY) signatures at the Tevatron proton-antiproton collider. We present here the most recent results on the search for the three-lepton and missing transverse energy SUSY signature using data collected with the CDF and DØ detectors. At CDF, charginoneutralino pairs are also searched for using events with a Z (decaying to e^+e^-), two or more jets from a W decay, and large missing transverse energy. The presented results, based on data corresponding to 1.0-3.2 fb⁻¹ of integrated luminosity, are interpreted in the minimal supergravity scenario.

European Physical Society Europhysics Conference on High Energy Physics, EPS-HEP 2009, July 16 - 22 2009 Krakow, Poland

*Speaker.

[†]On behalf of the CDF and DØ Collaborations.

1. Introduction

Supersymmetry (SUSY) [1] is one of the most popular extensions of the standard model (SM). SUSY can solve the hierarchy problem which the SM suffers from and allows the unification of the gauge couplings. Each SM particle has a corresponding SUSY particle (sparticles) that contributes to the Higgs mass squared with opposite sign relative to the contributions of SM particles. This protects the weak mass scale, M_W , from divergences. SUSY is a broken symmetry since the sparticles do not have the same mass as their SM partners. If R_p parity is conserved, the lightest SUSY particle (LSP) is stable and provides a candidate for cosmological dark matter. We use as a reference the minimal super gravity (mSUGRA) model of SUSY breaking [2]. The mSUGRA scenario is described by five independent parameters: the unified scalar and gaugino masses m_0 and $m_{1/2}$, the ratio of the vacuum expectation values of the two Higgs doublets, $\tan \beta$, the unified trilinear coupling A_0 , and the sign of the Higgs mass parameter μ . These parameters determine all the properties of the model, e.g. masses and cross sections.

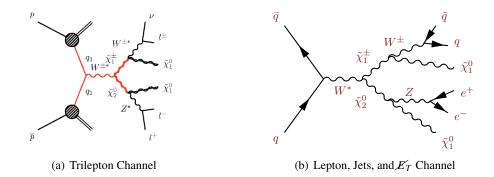


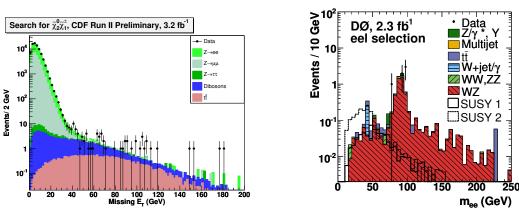
Figure 1: Feynman diagrams for the decay channels discussed in this paper.

2. Chargino-neutralino in trilepton final states

The 'classical' signature for SUSY is the trilepton channel, Figure 1(a). The advantage of this channel is that the expected contributions from SM processes are very low for final states with three isolated leptons and large missing transverse energy (E_T) . The disadvantage is the SUSY processes leading to a trilepton signature has a low cross section times branching ratio. Furthermore, the leptons have relatively low transverse momentum (p_T) so reconstructing them is more difficult.

2.1 Analysis strategy at the CDF experiment

In the CDF analysis [3,4], we select events and separate them, based on lepton type, into exclusive samples based on expected purity. This channel independence allows easy statistical combination of the results. For each event, we select tracks, ('tight' and 'loose') muons (μ), and electrons of some quality. Each of these objects, except the tracks, have tight and loose categories. We then assign each event to an exclusive channel composed of combinations of these objects. While all the channels are kept exclusive, this effectively gives two larger categories of events; those with three identified leptons (trileptons) and those with two leptons and a track (dilepton+track). We



(a) \mathcal{E}_T dilepton control region for the CDF trilepton analysis.

(b) Dielectron invariant mass *eel* channel. Data compared to SM prediction for the DØ trilepton analysis.

Figure 2: Data comparisons for the CDF and DØ trilepton analysis.

create two types of control samples to test our background estimations against data. The first type is a dilepton selection, which consists of the first two objects of the trilepton selection, Figure 2(a). The second type adds a third lepton. These trilepton events are chosen in a kinematic region where we do not expect any signal. Good agreement is found between data and SM predictions in all the control regions. We then apply SUSY specific cuts optimized for $m_0 = 60$ GeV, $m_{1/2} = 190$ GeV, $\tan \beta = 3$, $A_0 = 0$ and $\mu > 0$, and look at signal region data to compare against background. This analysis is performed with data collected until 1 July, 2008, totaling 3.2 fb⁻¹.

2.2 Analysis strategy at the DØ experiment

In the DØ analysis [5], we define four different channels distinguished by the lepton content of the final state. For the dielectron plus lepton channel ($\mu\mu l$), we require two identified electrons and a track. In the dimuon plus lepton channel ($\mu\mu l$), we require one tight and one loose muon and a track. The selection in the electron, muon plus lepton channel ($e\mu l$) requires one electron and one tight muon and a track. Finally, we select events with a tight muon, a hadronically decaying tau, and either a track ($\mu\tau l$) or another hadronically decaying tau ($\mu\tau\tau$). For each of the *eel*, $\mu\mu l$ and $e\mu l$ channels, one "low- p_T " and one "high- p_T " selection is designed to exploit the different kinematic properties for different mass ranges. Primarily these selections tune the p_T cuts of the leading leptons to maximize the expected sensitivity. The $\mu\tau l$ and $\mu\tau\tau$ channels use only one set of cuts similar to the low- p_T selection. The analysis is optimized using mSUGRA as a reference model. Two sets of mSUGRA parameters ($m_0 = 150$ GeV and $m_{1/2} = 250$ (170) GeV, with tan $\beta = 3$, $A_0 = 0$ and $\mu > 0$) are used as a reference for a high- p_T (low- p_T) signal, labeled SUSY1 (SUSY2), Figure 2(b). This analysis is performed with data collected until June, 2007, totaling 2.3 fb⁻¹. The analysis using hadronic τ decays is based on 1.0 fb⁻¹.

2.3 Results for the trilepton analysis

Neither CDF nor DØ analyses see an excess of events relative to the SM predictions, Table 1.

	Channel	SM Expectation	data
CDF	trilepton	1.5 ± 0.2	1
	dilepton+track	9.4 ± 1.4	6
DØ	Low p_T	5.4 ± 0.6	9
	High p_T	3.3 ± 0.4	4

Table 1: Standard Model expectation and data for the CDF and DØ trilepton analysis.

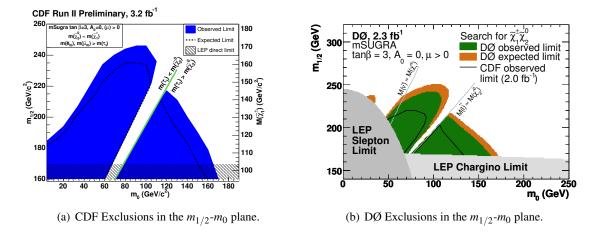


Figure 3: Limits in the mSUGRA model from the trilepton analysis. $(\tan \beta = 3, A_0 = 0, \text{ and } \mu > 0)$

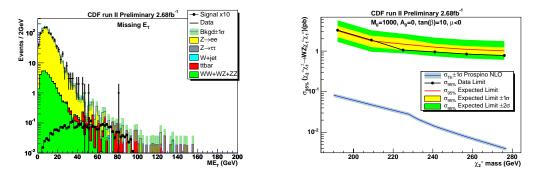
However, we can turn these null results into exclusions on the mSUGRA model. Assuming a parameter space ($m_0 = 60$ GeV, $\tan \beta = 3$, $A_0 = 0$, and $\mu > 0$) we exclude the chargino (χ_1^{\pm}) of a mass less than 155 GeV/c² at DØ and less than 164 GeV/c² at CDF. The results are interpreted in the mSUGRA scenario, and translated into limits on m_0 vs $m_{1/2}$, Figure 3.

3. Chargino-neutralino in leptons, jets, and E_T final states

The aim of this analysis [6] is very similar to the trilepton analysis but designed to explore a different mSUGRA parameter space. The trilepton analysis includes decays through virtual Z⁰ and W[±], and thus can cover a lower mass region. The parameter space in the trilepton analysis also allows gauginos to decay through sleptons resulting in trilepton final state almost 100% of the time. Here we explore a higher mass range where the $\chi_1^{\pm}\chi_2^0$ can decay via real Z⁰ and W[±] bosons, Figure 1(b). By requiring Z decaying to ee and W decaying to two jets, we exploit these resonances to reduce our backgrounds. We also require large missing energy coming from the LSP. The analysis optimizes the \not{E}_T selection to obtain the best the expected limit. Figure 4(a) shows the data and SM background prediction. A test signal ($m_0 = 1000$ GeV and $m_{1/2} = 275$ GeV, with tan $\beta = 10$, $A_0 = 0$ and $\mu > 0$) is overlaid. This analysis is performed with data collected until February, 2008, totaling 2.68 fb^{-1} . Like the trilepton analysis there is no excess of events, Table 3 so we try to set a limit on the χ_1^{\pm} mass. (In this parameter space $m_{\chi_1^{\pm}} \approx m_{\chi_2^0}$). Figure 4(b) shows we are not able to exclude any masses in the mSUGRA model.

Cut	SM Expectation	data
$\not E_T > 40 \text{ GeV}$	6.4 ± 0.9	7
$\not E_T > 50 \text{ GeV}$	3.8 ± 0.6	2
$\not E_T > 60 \text{ GeV}$	2.0 ± 0.3	1

Table 2: Standard Model expectation and data for the CDF Leptons+Jets+ E_T analysis.



(a) Data compared to background for the CDF Lepton, Jets, and \mathcal{E}_T analysis.

(b) CDF limits on mSUGRA

Figure 4: Limits from the CDF Lepton, Jets, and E_T analysis.

4. Conclusions

The Tevatron is collecting high quality data at an unprecedented rate and both the CDF and DØ experiments are doing their best to probe new models. Within the mSUGRA model we are able to exclude large areas of the parameter space using trilepton searches.

References

- [1] S. P. Martin, A Supersymmetry Primer, [hep-ph/9709356].
- [2] H. Baer, C. h. Chen, F. Paige and X. Tata, Phys. Rev. D 52, 2746 (1995) [hep-ph/9503271].
- [3] T. Aaltonen *et al.* [CDF Collaboration], Phys. Rev. Lett. **101**, 251801 (2008) [hep-ex/0808.2446].
- [4] [CDF Collaboration], CDF SUSY Trilepton Search with 3.2 fb⁻¹, (2009) [http://www-cdf.fnal.gov/physics/exotic/r2a/20090521.trilepton_3fb/Welcome.html].
- [5] V. M. Abazov *et al.* [D0 Collaboration], *Search for associated production of charginos and neutralinos in the trilepton final state using 2.3 fb-1 of data*, [hep-ex/0901.0646].
- [6] [CDF Collaboration], CDF Gaugino Search using Z, W, and Missing E_T, (2009) [http://www-cdf.fnal.gov/physics/exotic/r2a/20090423.gaugino_wzmet/].