

Calculation of Nucleon Electric Dipole Moments Induced by Quark Chromo-Electric Dipole Moments

Taku Izubuchi *a , Michael Abramczyk b , Tom Blum a,b , Hiroshi Ohki a , Sergey Syritsyn a,c,d

- ^a RIKEN/BNL Research Center, Brookhaven National Laboratory, Upton, NY 11973, USA
- ^b Physics Department, University of Connecticut, Storrs, CT 06269, USA
- ^c Department of Physics and Astronomy, Stony Brook University, Stony Brook, NY 11794, USA
- ^d Thomas Jefferson National Accelerator Facility, 12000 Jefferson Avenue, Newport News, VA 23606, USA E-mail: izubuchi@quark.phy.bnl.gov

We present initial results of computing nucleon electric dipole moment induced by quark chromo-EDM, CP-violating quark-gluon coupling. Using chirally-symmetric domain wall and Möbius fermions with pion mass $m_{\pi}=172$ MeV, we calculate the connected part of the electric dipole form factor $F_3(Q^2)$. In addition, we perform an exploratory study of the method to calculate EDM using uniform background electric field on a lattice introduced without breaking the periodicity in the time direction.

34th annual International Symposium on Lattice Field Theory 24-30 July 2016 University of Southampton, UK

*Speaker.

1. Introduction

The origin of nuclear matter, or the excess of nucleons over antinucleons in the early Universe, is one of the greatest puzzles in physics known as the baryonic asymmetry of the Universe (BAU). One of the required conditions for the BAU is violation of the *CP* symmetry. Standard Model (SM) *CP* from CKM matrix phases is not sufficient to explain BAU, and signs of additional *CP* are actively sought in experiments. The most promising ways to look for *CP* are measurements of electric dipole moments (EDM) of atoms, nucleons and nuclei. Planned EDM experiments will improve their bounds by 2 orders of magnitude. Knowledge of nucleon structure and interactions is required to interpret these experiments in terms of quark and gluon fields and put constraints on many potential extensions of particle physics beyond the Standard Model (BSM) such as SUSY and GUT as sources of additional *CP*. Connecting the quark- and hadron-level effective *CP* interactions is a task for lattice QCD (an extensive review of EDM phenomenology can be found in Ref. [1]).

Proton and neutron electric dipole moments may be induced by \mathcal{CP} operators. The only dim-4 operator is the QCD $\bar{\theta}$ -angle. The $\bar{\theta}$ -induced nucleon EDMs have been calculated on a lattice previously from energy shifts in background electric field [2, 3, 4] or extracting \mathcal{CP} electric dipole form factor (EDFF) $F_3(Q^2)$ [5, 6, 7, 8, 9]. Nucleon EDMs (nEDMs) induced by dim-6 operators have been studied using QCD sum rules and chiral perturbation theory [1]. Another important dim-6 operator is quark chromo-electric dipole moment (cEDM)

$$\mathcal{L}_{cEDM} = i \sum_{\Psi = u,d} \frac{\tilde{\delta}_{\Psi}}{2} \bar{\Psi} (T^a G^q_{\mu\nu}) \sigma^{\mu\nu} \gamma_5 \Psi, \qquad (1.1)$$

and calculations of cEDM-induced nEDMs have started using Wilson fermions [10].

In this work, we present initial calculations of nEDM induced by quark chromo-EDM using chirally-symmetric Domain wall fermions. We compute connected parts of the EDFF F_3 from 4-point correlation functions of nucleon with quark current and cEDM quark-bilinear operator (1.1). In addition, we test the method to compute EDM from energy shift in background electric field, which is introduced without violating boundary conditions following Ref. [11], on a small $16^3 \times 32$ lattice and find ballpark agreement between the two methods¹.

2. Lattice details

In our preliminary calculation, we employ two lattice ensembles with $N_f=2+1$ dynamical domain wall fermions listed in Tab. 1. The first is a DSDR ensemble [12] with light pion mass $m_\pi\approx 172$ MeV, on which we calculate the electric dipole form factor (EDFF) $F_3(Q^2)$ from vector current matrix elements of the nucleon in \mathcal{CP} vacuum. The forward limit of the EDFF gives the EDM, $d_N=F_3(0)/(2m_N)$. The second is a Iwasaki+DWF ensemble with heavier pion mass $m_\pi\approx 420$ MeV [13], on which we calculate the nucleon EDFF from vector current matrix elements and the nucleon EDM from nucleon energy shifts in background electric field. In large-statistics calculations on the second ensemble, we aim to compare the EDFF and EDM computed with the two different methods.

¹Preliminary results presented in the conference poster did not show the form factor dependence on momentum transfer and energy shift method. We omit gradient flow study from this manuscript because of space considerations.

Table 1: Lattice ensembles on which the simulations were performed. The statistics are shown for "sloppy" (low-precision) samples.

	$L_x \times L_t \times L_5$	a [fm]	am_l	am_s	m_{π} [MeV]	conf	stat	N_{ev}	N_{CG}
DSDR	$32^3 \times 64 \times 32$	0.1432(7)	0.001	0.045	172.3(9)	28	896	1400	125
Iwasaki	$16^3 \times 32 \times 16$	0.114(2)	0.01	0.032	422(7)	500	16500	150	100

We use *all-mode-averaging* [14] framework to optimize sampling, in which we approximate quark propagators with truncated-CG solutions to a Möbius operator [15]. We use the Möbius operator with short 5th dimension L_{5s} and complex s-dependent coefficients $b_s + c_s = \omega_s^{-1}$ (later referred to as "zMobius") that approximates the same 4d effective operator as the Shamir operator with the full $L_{5f} = 32$ (DSDR) or $L_{5f} = 16$ (Iwasaki). The approximation is based on the domain wall-overlap equivalence

$$[\mathcal{D}^{\text{DWF}}]_{4d} = \frac{1 + m_q}{2} - \frac{1 - m_q}{2} \gamma_5 \varepsilon_{L_5}(H_T), \quad H_T = \gamma_5 \frac{\mathcal{D}_W}{2 + \mathcal{D}_W},$$
 (2.1)

$$\varepsilon_{L_{5s}}^{\text{M\"obius}}(x) = \frac{\prod_{s}^{L_{5s}} (1 + \omega_{s}^{-1} x) - \prod_{s}^{L_{5s}} (1 - \omega_{s}^{-1} x)}{\prod_{s}^{L_{5s}} (1 + \omega_{s}^{-1} x) + \prod_{s}^{L_{5s}} (1 - \omega_{s}^{-1} x)} \approx \varepsilon_{L_{5f}}^{\text{Shamir}}(x).$$
(2.2)

where the coefficients ω_s are chosen so that the function $\varepsilon_{L_{5s}}^{\text{M\"obius}}(x)$ is the *minmax* approximation to the $\varepsilon_{L_{5f}}^{\text{Shamir}}(x)$. We find that $L_{5s}=10$ is enough for efficient 4d operator approximation. Shortened 5th dimension reduces the CPU and memory requirements, which is especially significant for the lighter pion mass ensemble $L_{5f}=32$ is reduced to $L_{5s}=10$ saving 70% of the cost. We deflate the low-lying eigenmodes of the the internal even-odd preconditioned operator, to make truncated-CG AMA efficient. The numbers of deflation eigenvectors N_{ev} and truncated CG iterations N_{CG} are given in Tab. 1. Figure 1 (left) shows the deviation of truncated solutions to the zMöbius operator from the exact Shamir solution, demonstrating the effect of deflating the eigenmodes between the light and the strange quark masses (Fig. 1, right). We compute 32 sloppy samples per configuration. To correct any potential bias due to the approximate $\not D$ operator and truncated CG, we compute one exact sample with the Shamir operator per configuration. The latter is computed iteratively by refining the solution of the "zMobius" to approach the solution of the Shamir operator, again taking advantage of the short L_{5s} and deflation.

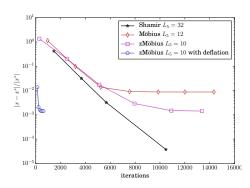
3. Electric Dipole Form factor F_3

The EDFF F_3 is a parity-odd quantity induced by \mathscr{CP} interactions. To compute the effect of chromo-EDM (1.1), we Taylor-expand QCD+ \mathscr{CP} vacuum averages as $S \to S + i \sum_x \tilde{\delta}_{\psi} \mathcal{O}_{\psi,x}^{\overline{CP}}$

$$\langle N \left[\bar{q} \gamma_{\mu} q \right] \bar{N} \rangle_{\mathcal{O}} = C_{NJ\bar{N}} - i \tilde{\delta}_{\psi} \, \delta_{\psi}^{\overline{CP}} C_{NJ\bar{N}} + O(\tilde{\delta}_{\psi}^{2}), \qquad (3.1)$$

with
$$C_{NJ\bar{N}} = \langle N[\bar{q}\gamma_{\mu}q]\bar{N}\rangle$$
, $\delta_{\psi}^{\overline{CP}}C_{NJ\bar{N}} = \langle N[\bar{q}\gamma_{\mu}q]\bar{N}\cdot\sum_{x}\mathscr{O}_{\psi,x}^{\overline{CP}}\rangle$, $\mathscr{O}_{\psi}^{\overline{CP}} = \frac{1}{2}\bar{\psi}(T^{a}G_{\mu\nu}^{a})\sigma^{\mu\nu}\gamma_{5}\psi$,

where $\langle \cdot \rangle$ in the second line stand for vacuum averages computed with *CP*-even action *S*. In this work, we calculate only fully connected contributions to the correlation functions $C_{NJ\bar{N}}$ and



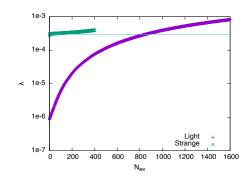


Figure 1: (Left) Comparison of 4d solution vectors (quark propagators) between approximate 5D Dirac operators ($L_5 = 10$ complex "zMobius" and $L_5 = 12$ regular Mobius) and the exact Shamir quark propagator with $L_5 = 32$ vs the iteration count. (Right) Low-mode eigenvalues of zMobius $L_5 = 10$ computed with light and strange quark masses.

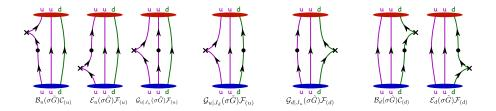


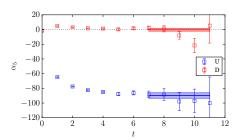
Figure 2: Quark-connected contractions of nucleon, quark current, and cEDM operators.

 $\delta^{\overline{CP}}C_{NJ\bar{N}}$. To compute the latter, the quark-bilinear cEDM density (1.1) is inserted once in every ψ -quark line of $C_{NJ\bar{N}}$ diagrams, generating the four-point functions shown in Fig.2. We evaluate these 4-point contractions using sequential propagators. In addition to the usual one forward and two backward (sink-sequential) propagators, we compute one cEDM-sequential and four doubly-sequential ({cEDM, sink}-sequential) propagators. This is the minimum number inversions required to compute cEDM-induced nEDM for all combinations of two degenerate flavors u and d, with one source-sink separation $t_{\rm sep}$ and one sink momentum \vec{p}' . Compared to the method used in Ref. [10], in effect we compute the first derivative in the CP-odd coupling ε at $\varepsilon=0$, obviating any higher-order dependence on ε . We use $\vec{p}'=0$ and $t_{\rm sep}=8a=1.14$ fm for the $32^3\times64$ and $t_{\rm sep}=\{8,10\}a=0.91,1.15$ fm for the $16^3\times32$ ensemble. The CP-even part of the nucleon-current correlator (3.1) requires only contractions but no additional inversions. Both $C_{NJ\bar{N}}$ and $\delta^{CP}C_{NJ\bar{N}}$ are computed with the polarization projector $T_{\rm pol}=\frac{1+\gamma_4}{2}\Sigma_3=\frac{1+\gamma_4}{2}(-i\gamma_1\gamma_2)$. This projector is sufficient to extract form factors $F_{1,2}$ and F_3 from CP nucleon matrix elements of the vector current²

$$\langle N_{p'}|\bar{q}\gamma^{\mu}q|N_{p}\rangle = \bar{u}_{p'}\big[F_{1}(Q^{2})\gamma^{\mu} + F_{2}(Q^{2})\frac{\sigma^{\mu\nu}q_{\nu}}{2m_{N}} + F_{3}(Q^{2})\frac{i\gamma_{5}\sigma^{\mu\nu}q_{\nu}}{2m_{N}}\big]u_{p}.$$
 (3.2)

We employ the usual C_{3pt}/C_{2pt} ratios to cancel overlaps and exponential factors and we extract matrix elements of the ground state as the central plateau average (see Fig. 4, right). Excited state contaminations are neglected in this preliminary analysis. The P-even form factors $F_{1,2}$ are

²All conventions for form factors and momenta are Euclidean



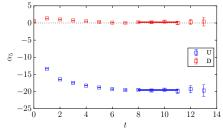
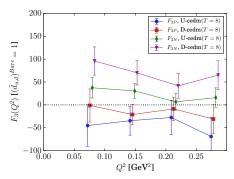


Figure 3: The parity-mixing phase of the proton propagator induced by u- and d-cEDM, for the $m_{\pi} = 172$ (left) and 422 MeV (right). The mixing is noticeably larger when the unpaired quark is affected by cEDM.



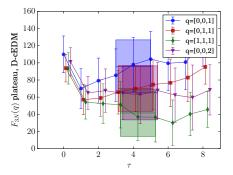


Figure 4: Form factors computed on $m_{\pi} = 172$ ensemble: proton and neutron EDFF $F_3(Q^2)$ induced by u-and d-cEDM (left) and form factor plateaus for neutron F_3 induced by d-quark cEDM (right). Source-sink separation is $t_{\text{sep}} = 8a = 1.15$ fm.

extracted from overdetermined fit (e.g., Ref. [16]) of $C_{NJ^{\mu}\bar{N}}$ combining all orientations of the current and momenta. The EDFF F_3 is extracted from the timelike-component of $\delta^{\overline{CP}}C_{NJ^4\bar{N}}$. \mathscr{CP} interaction leads to parity mixing of the nucleon spinors

$$\tilde{u}_{p} = e^{i\alpha_{5}\gamma_{5}}u_{p}, \quad \langle N_{\delta}(t,\vec{p})\bar{N}_{\delta'}(0)\rangle \stackrel{t\to\infty}{=} \frac{[-i\not p + m_{N}e^{2i\alpha_{5}\gamma_{5}}]_{\delta\delta'}}{2E_{N}}e^{-E_{N}t}$$
(3.3)

that complicates analysis of F_3 , as $\delta^{\overline{CP}}C_{NJ^4\bar{N}}$ receives contributions from $F_{1,2}$ due to "polarization mixing" $\sim \alpha_5\{\gamma_5, T_{\rm pol}\}$ [17]. To subtract them, we determine the cEDM flavor-dependent mixing angle from the CP-odd two-point function $\delta^{\overline{CP}}C_{N\bar{N}}$ as (see Fig. 3)

$$\alpha_5(t) = -\operatorname{ReTr}\left[T^+ \gamma_5 \, \delta^{\overline{CP}} C_{N\bar{N}}(t)\right] / \operatorname{ReTr}\left[T^+ C_{N\bar{N}}(t)\right], \tag{3.4}$$

where $T^+ = (1 + \gamma_4)/2$ is the positive-parity projector. Remarkably, connected cEDM leads to parity rotation only when \mathcal{CP} interaction affects the "spectator" (non-diquark) flavor in the nucleon. We use the value $\alpha_5(t_{\text{sep}})$ and τ -dependent plateau values of $F_{1,2}$ for the subtraction. The subtracted formula for F_3 is [17]

$$F_3^{\Psi} = \frac{2m_N}{E_N + m_N} \left[\frac{2E_N(E_N + m_N)}{q_3} \operatorname{Tr} \left[T^+ \Sigma_z \delta_{\Psi}^{\overline{CP}} R_{NJ^4 \bar{N}} \right] - \alpha_5 G_E \right], \tag{3.5}$$

where spin $\Sigma_z = -i\gamma_1\gamma_2$ and $\delta^{\overline{CP}}R_{NJ^4\bar{N}}$ is the $\delta^{\overline{CP}}C_{3pt}/C_{2pt}$ ratio canceling nucleon field normalization and time exponentials. The F_3 results for the $m_\pi=172$ MeV ensemble are shown in Fig. 4^3

³On one out of 30 analyzed configurations, we have encountered an outlier sample that had values for the 2- and 3-point functions strongly deviating from the rest of the ensemble. We have omitted the entire gauge configuration as well as one adjacent to it from the preliminary analysis, and we are investigating what caused this outlier.

4. Energy shift in background electric field

The background field method provides opportunity to compute EDMs directly, whereas $Q^2 \to 0$ extrapolation of $F_3(Q^2)$ may lead to systematic uncertainties. We have done an exploratory calculation of cEDM-induced nEDM on the $16^3 \times 32~m_\pi = 422$ MeV ensemble in uniform electric field to compare these two methods. We use the Wick-rotated electric field, which, if quantized as $Q_q \mathcal{E}_k = n_k \frac{2\pi}{L_k L_t}$, does not break (a)periodic boundary conditions [11]. The Wick-rotated electric field cannot create pion pairs out of vacuum, but it can "accelerate" charged particles and complicate calculation of their rest mass. For this reason, we apply this analysis only to the neutron.

We compute the energy shift from the CP-odd correction $\delta^{\overline{CP}}C_{N\bar{N},\mathscr{E}_z}$ to the neutron propagator in presence of the uniform electric field \mathscr{E}_z

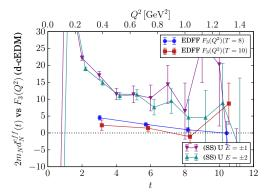
$$U_{\mu} \rightarrow U_{\mu} e^{iQA_{\mu}}, \quad A_{\hat{t}}(z,t) = z \mathcal{E}_z \left(\forall z = 0 \dots (L_z - 1) \right), \quad A_{\hat{z}}(z,t) = -tL_z \mathcal{E} \left(\forall t = L_t - 1 \right). \quad (4.1)$$

 $\delta^{\overline{CP}}C_{N\bar{N},\mathscr{E}_z}$ is computed similarly to Fig. 2 but without the quark current. *CP*-odd interaction leads to spin-dependent energy shift $\delta E = -d_N \hat{S} \cdot i \vec{\mathcal{E}}$, from which we extract d_N as

$$2m_N d_N^{\text{eff}}(t) = -\frac{2m_N}{\mathscr{E}_z} \left[R_z(t+1) - R(t) \right], \quad R_z(t) = \frac{\text{Tr} \left[T^+ \Sigma_z \, \delta^{\overline{CP}} C_{N\bar{N},\mathscr{E}_z}(t) \right]}{\text{Tr} \left[T^+ C_{N\bar{N},\mathscr{E}_z}(t) \right]}. \tag{4.2}$$

We have computed $d_N^{\rm eff}(t)$ for two values of the electric field (1× and 2× $\mathscr{E}_{\rm min}$), and averaged the result over \mathscr{E}_z and S_z directions. The statistics are the same as in the form factor calculation.

In Figure 5 we compare $F_3(Q^2)$ and $2m_N d_N^{\rm eff}(t)$, where the EDM "units" are adjusted for a direct comparison. The EDM value from the energy shift appears to reach plateau for t=4...6. However, the comparison EDFF values computed with $t_{\rm sep}=8a$ and 10a shows that F_3 requires detailed analysis of excited state contributions. For the d-cEDM, there appears to be $\times 2... \times 2.5$ difference between $d_N^{\rm eff}$ and $F_3(Q_{\rm min}^2)$. Considering the trend of $F_3(Q^2)$ with $Q^2 \to 0$, the results of form factor and energy shift calculations appear to be compatible. We note that the minimal electric field is $\mathscr{E}_{\rm min}=0.097~{\rm GeV}^2=490~{\rm MeV/fm}$ on the small $16^3\times32$ lattice. Such strong electric field may distort the nucleon and introduce systematic shift to $d_N^{\rm eff}$, complicating the comparison. Nevertheless, we find the data suggest encouraging agreement between the two methods.



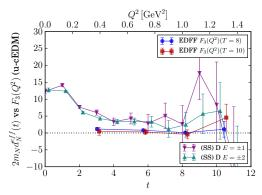


Figure 5: Comparison of neutron EDFF $F_3(Q^2)$ vs. Q^2 (top scale) effective EDM $2m_N d_N^{\text{eff}}(t)$ (4.2) vs. t (bottom scale) computed from energy shift on the 422 MeV ensemble, for d-cEDM (left) and u-cEDM(right).

5. Summary

We have obtained preliminary results for the nucleon electric dipole form factors induced by light quark chromo-EDM interaction using chirally-symmetric domain wall fermions. Our initial calculation does not take into account renormalization and mixing of chromo-EDM operators with other *CP* operators, and neglects effects of excited states. In addition, we have performed an exploratory study of electric dipole moments using the background electric field method and have compared them to the form factor results. While the statistical and systematic precision is insufficient to draw definite conclusions, these results appear to be comparable. Using methods developed in this work, the studies will be extended to the physical point and will include analysis of excited states, as well as renormalization and mixing of *CP* operators.

ACKNOWLEDGEMENTS

We are grateful to the RBC/UKQCD collaboration for the gauge configurations and to the RIKEN ACCC facility for the computing resources provided for this work. T.B. is supported by US DOE grant DE-FG02-92ER40716. T.I. is supported in part by the Japanese Ministry of Education Grant-in-Aid, No. 26400261 The work of H.O. is supported by the RIKEN Special Postdoctoral Researcher program. S.S. thanks RBRC for support under its joint tenure track fellowship with Stony Brook University S.S. also thanks KITP UCSB for hospitality at the "Nuclear16" workshop and support by the National Science Foundation under Grant No. NSF PHY11-25915.

References

- [1] J. Engel, M. J. Ramsey-Musolf, and U. van Kolck, Prog.Part.Nucl.Phys. 71, 21 (2013).
- [2] S. Aoki and A. Gocksch, Phys. Rev. Lett. **63**, 1125 (1989), [Erratum: Phys. Rev. Lett.**65**,1172(1990)].
- [3] E. Shintani et al., Phys.Rev. **D75**, 034507 (2007).
- [4] E. Sintani, S. Aoki, and Y. Kuramashi, Phys.Rev. **D78**, 014503 (2008).
- [5] F. Berruto, T. Blum, K. Orginos, and A. Soni, Phys.Rev. **D73**, 054509 (2006).
- [6] E. Shintani et al., Phys.Rev. **D72**, 014504 (2005).
- [7] A. Shindler, T. Luu, and J. de Vries, Phys. Rev. **D92**, 094518 (2015).
- [8] E. Shintani, T. Blum, T. Izubuchi, and A. Soni, Phys. Rev. D93, 094503 (2016).
- [9] C. Alexandrou et al., Phys. Rev. **D93**, 074503 (2016).
- [10] T. Bhattacharya et al., PoS LATTICE2015, 238 (2015).
- [11] W. Detmold, B. C. Tiburzi, and A. Walker-Loud, Phys. Rev. D79, 094505 (2009).
- [12] R. Arthur et al., Phys. Rev. **D87**, 094514 (2013).
- [13] T. Blum et al., Phys. Rev. **D84**, 114503 (2011).
- [14] E. Shintani et al., Phys. Rev. **D91**, 114511 (2015).
- [15] R. Brower, H. Neff, and K. Orginos, Nucl. Phys. Proc. Suppl. 153, 191 (2006).
- [16] S. Syritsyn et al., Phys.Rev. **D81**, 034507 (2010).
- [17] M. Abramczyk et al., (2017), arXiv:1701.07792[hep-lat].