

# Measurement of inclusive cross section and observation of electroweak production of two jets in association with a *Z*-boson pair in *pp* collisions at $\sqrt{s} = 13$ TeV with the ATLAS detector

## Heling Zhu, on behalf of the ATLAS Collaboration\*

University of Science and Technology of China, Brookhaven National Lab *E-mail:* heling.zhu@cern.ch

The observation of electroweak production of two jets in association with a Z-boson pair using 139 fb<sup>-1</sup> of pp collision data at  $\sqrt{s} = 13$  TeV collected by the ATLAS detector at the LHC is presented. Two different final states originating from the decays of the Z boson pair, one containing four charged leptons, and the other two charged leptons and two neutrinos, are considered. A significant deviation from the background-only hypothesis is observed, which corresponds to a statistical significance of 5.5  $\sigma$ . The observed excess is compatible with the electroweak production of two jets in association with a Z-boson pair. In addition, cross-sections for inclusive production of ZZ plus two jets, as well as the observed signal strength of the EW production, are reported.

Corfu Summer Institute 2019 "School and Workshops on Elementary Particle Physics and Gravity" (CORFU2019) 31 August - 25 September 2019 Corfù, Greece

ATL-PHYS-PROC-2020-032

29 March 2020

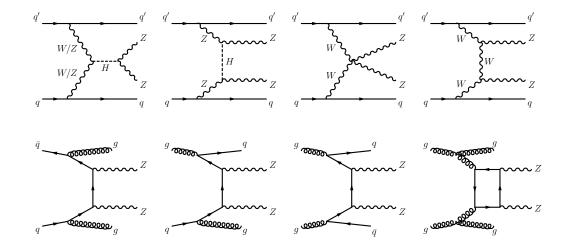
<sup>\*</sup>Speaker.

<sup>©</sup> Copyright owned by the author(s) under the terms of the Creative Commons Attribution-NonCommercial-NoDerivatives 4.0 International License (CC BY-NC-ND 4.0).

#### 1. Introduction

After discovering the Higgs boson [1, 2], the examination of electroweak symmetry breaking (EWSB) has become a main focus at the LHC. In addition to measuring the properties of the Higgs boson directly, the vector boson scattering (VBS) process is another key avenue to probe EWSB [3, 4, 5]. In the Standard Model (SM), the Higgs boson acts as a "moderator" to unitarize high-energy longitudinal VBS amplitudes at the TeV scale. Therefore, studying the high energy behaviour of VBS is crucial to understand the mechanism of EWSB.

While no VBS process was observed prior to the LHC era, the LHC provides an exceptional opportunity to study them due to its unprecedented high energy and luminosity. At the LHC, the VBS process is typically studied through the measurements of electroweak (EW) production of two vector bosons radiated from initial-state quarks plus a pair of hadronic jets with high energy in the backward and forward regions (denoted as EW VV jj). In the searches for EW VV jj production, the quantum chromodynamic (QCD) production of VV jj, which contains two QCD vertices at the lowest order (denoted as QCD VV jj processes), constitutes an irreducible background, while it is part of the signal in the inclusive VV jj cross section measurement in this contribution. The features of EW VV jj production include a large invariant mass of jet pair ( $m_{jj}$ ) and a significant separation of rapidity between two jets ( $\Delta y_{jj}$ ). Figure 1 presents some typical Feynman diagrams of EW and QCD ZZ jj processes.



**Figure 1:** Typical diagrams for the production of *ZZjj*, including the relevant EW VBS diagrams (first row) and QCD diagrams (second row).

The first evidence of the EW VV jj process was seen in the same-sign WW channel (EW  $W^{\pm}W^{\pm}jj$ ) by the ATLAS collaboration with 20.3 fb<sup>-1</sup> of 8 TeV data [6], in which a 3.6 $\sigma$  excess was observed in data over the background-only prediction. In LHC Run 2, observation of the EW  $W^{\pm}W^{\pm}jj$  process has been reported in both ATLAS and CMS collaboration with 36 fb<sup>-1</sup> of 13 TeV data [7, 8]. In the WZ channel (EW WZjj), an observation with 5.3 $\sigma$  excess was also reported by the ATLAS collaboration recently [9]. The EW production in the ZZ final state (EW ZZjj) is typically rare, in the defined fiducial space described in Section 4, its fiducial cross section is of

order 0.1 fb<sup>-1</sup>in the final state where both Z bosons decay leptonically. EW ZZjj production was searched by the CMS collaboration using 35.9 fb<sup>-1</sup> of 13 TeV data, and no evidence was found [10]. Despite the small rate, EW ZZjj production offers a clean and competitive channel to study EWSB physics.

This contribution presents the first observation of EW ZZ *i i* production by the ATLAS Collaboration using the complete set of LHC Run 2 data [11]. It is a new milestone in the study of EWSB at the LHC, and completes the last missing part of the observation of weak boson scattering for massive bosons. The search is performed in two final states where both Z bosons decay leptonically: four charged leptons with two jets  $(\ell \ell \ell \ell j)$ , and two charged leptons, two neutrinos with two jets  $(\ell \ell v v j j)$ , in which charged lepton refers to either electrons or muons. Event selections are optimized to suppress reducible backgrounds, which mainly include the contributions from Z+ jets, top-quark and WZ processes. Fiducial cross-sections for the inclusive production of EW and QCD processes are reported separately in individual channels. The ZZ *j j* production involving intermediate  $\tau$ -leptons from Z decays is considered as signal but has a negligible contribution to the selected event sample. Reducible backgrounds give minor contributions in the  $\ell\ell\ell\ell i j$  channel. In the  $\ell \ell v v j j$  channel, large missing transverse momentum  $(E_T^{\text{miss}})$  is required to suppress the background from Z + jets events; other major backgrounds are the production of  $WW_{jj}$ ,  $WZ_{jj}$ and  $t\bar{t}$ . To enhance the separation between the EW signal and the main backgrounds, multivariate discriminants (MDs) are trained from event kinematic information using simulated samples. The MD distributions are fitted simultaneously in the two channels to evaluate the contribution from EW processes.

## 2. ATLAS detector

The ATLAS experiment [12, 13, 14] at the LHC is a multi-purpose particle detector with a forward-backward symmetric cylindrical geometry and a near  $4\pi$  coverage in solid angle.<sup>1</sup> It consists of an inner tracking detector (ID) surrounded by a thin superconducting solenoid providing a 2T axial magnetic field, electromagnetic and hadron calorimeters, and a muon spectrometer. The inner tracking detector covers the pseudorapidity range  $|\eta| < 2.5$ . It consists of silicon pixel, silicon microstrip, and transition radiation tracking detectors. Lead/liquid-argon (LAr) sampling calorimeters provide electromagnetic (EM) energy measurements with high granularity. A hadron (steel/scintillator-tile) calorimeter covers the central pseudorapidity range  $(|\eta| < 1.7)$ . The end-cap and forward regions are instrumented with LAr calorimeters for both EM and hadronic energy measurements up to  $|\eta| = 4.9$ . The muon spectrometer (MS) surrounds the calorimeters and is based on three large air-core toroidal superconducting magnets with eight coils each. The field integral of the toroids ranges between 2.0 and 6.0 Tm across most of the detector. The muon spectrometer includes a system of precision tracking chambers and fast detectors for triggering. A two-level trigger system [15] is used to select events for offline analysis. The first-level trigger is

<sup>&</sup>lt;sup>1</sup>ATLAS uses a right-handed coordinate system with its origin at the nominal interaction point (IP) in the centre of the detector and the *z*-axis along the beam pipe. The *x*-axis points from the IP to the centre of the LHC ring, and the *y*-axis points upwards. Cylindrical coordinates  $(r, \phi)$  are used in the transverse plane,  $\phi$  being the azimuthal angle around the *z*-axis. The pseudorapidity is defined in terms of the polar angle  $\theta$  as  $\eta = -\ln \tan(\theta/2)$ . Angular distance is measured in units of  $\Delta R \equiv \sqrt{(\Delta \eta)^2 + (\Delta \phi)^2}$ .

implemented in hardware and uses a subset of the detector information. This is followed by the software-based high-level trigger, that reduces the event rate to about 1 kHz.

## 3. Data and simulation

The data sets for this analysis were recorded using single and multi-lepton triggers. The transverse momentum  $(p_T)$  thresholds of these triggers vary from 8 to 26 GeV, depending on the lepton flavour and data-taking periods. The overall trigger efficiency for selected inclusive ZZjj signal events in the analysis region ranges from 95 to 99%. The dataset corresponds to a luminosity of 139 fb<sup>-1</sup>after the requirement that the detector is fully functional and the quality of the data is good for physics studies.

The EW ZZ jj production is modelled using MADGRAPH5\_aMC@NLO 2.6.1 [16] matrix elements (ME) calculated in the LO approximation in perturbative QCD (pQCD) and with NNPDF2.3LO [17] parton distribution functions (PDF). The QCD ZZ jj production is modelled using SHERPA 2.2.2 [18] with the NNPDF3.0NNLO [19] PDF, where events with up to one (three) outgoing partons are generated at NLO (LO) in pQCD. The production of ZZ jj from the gluon-gluon initial state with a four-fermion loop or with an exchange of the Higgs boson has an order of  $\alpha_S^4$  in QCD, and is not included in the SHERPA simulation. This process, denoted as the ggZZ jj process, is modelled using SHERPA 2.2.2 with the NNPDF3.0NNLO PDF in the  $\ell\ell\ell\ell\ell jj$  channel, and using GG2VV [20] with the CT10NNLO PDF [21] in the  $\ell\ell\nu\nu jj$  channel. Due to the limited accuracy of the ME calculation, the second (both) jets in ggZZ jj events are produced in parton showering in the  $\ell\ell\ell\ell\ell jj$ ( $\ell\ell\nu\nu jj$ ) channel. The leptonic decays of Z bosons are included in the simulation. Interference between EW and QCD ZZ jj is modelled with MADGRAPH5\_aMC@NLO 2.6.1 calculated at LO.

The production of QCD WW jj as well as EW and QCD WZ jj with subsequent leptonic decays of vector bosons are modelled with SHERPA 2.2.2 with the NNPDF3.0NNLO PDF. Diboson processes with the subsequent semileptonic decays (WW  $\rightarrow lvqq$  and WZ  $\rightarrow qqll$ ) are modelled using POWHEG-BOX v2 [22] with the CT10 PDF [23]. Triboson production is modelled using SHERPA 2.2.2 with the NNPDF3.0NNLO PDF. For top-quark pair production, the POWHEG-BOX v2 event generator with the CT10 PDF is used. The production of single top-quark in the *t*-channel, *s*-channel and W*t*-channel were simulated using the POWHEG-BOX v1 event generator [24, 25, 26]. The production of  $t\bar{t}$  in association with vector bosons (ttV) is modelled with MADGRAPH5\_aMC@NLO 2.3.3 for ttW and ttZ with the Z to vv/qq decays, with MAD-GRAPH5\_aMC@NLO 2.2.2 for ttWW, and with SHERPA 2.2.1 for ttZ with the Z to dilepton decays, respectively. The Z + jets processes are modelled using SHERPA 2.2.1 with the the NNPDF3.0NNLO PDF, where the ME is calculated for up to two partons with next-to-leading-order (NLO) accuracy in pQCD and up to four partons with LO accuracy.

The parton showering is modelled with PYTHIA 8.186 [27] using the NNPDF2.3 [17] PDF and the A14 set of tuned parameters [28] for all the samples except for those from SHERPA, where the parton showering is simulated within the SHERPA programme.

All simulated events were processed with a detailed detector simulation [29] based on GEANT4 [30]. Furthermore, simulated inelastic pp collisions were overlaid to model additional pp collisions in the same and neighbouring bunch crossings (pileup). Simulated events were reweighted to match the pileup conditions in the data. All simulated events were processed using the same reconstruc-

tion algorithms as used in data. Furthermore, the lepton and jet momentum scale and resolution, and the lepton reconstruction, identification, isolation and trigger efficiencies in the simulation were corrected to match those measured in data.

#### 4. Event selection

The selection of the  $\ell\ell\ell\ell j j$  and  $\ell\ell\nu\nu j j$  events relies on multiple physics objects, including electrons, muons, jets, and  $E_T^{\text{miss}}$ . Events are first required to have a collision vertex associated with at least two tracks each with  $p_T > 0.4$  GeV. The vertex with the highest sum of  $p_T^2$  of the associated tracks is referred to as the primary vertex.

Muons are identified by tracks reconstructed in the MS and are matched to tracks reconstructed in the ID. In the region  $2.5 < |\eta| < 2.7$ , muons can also be identified by an MS track alone (denoted as stand-alone muons). The identified muons described above are required to have  $p_T > 7$  GeV. In the MS gap region ( $|\eta| < 0.1$ ) muons are identified by an ID track with  $p_T > 15$  GeV associated with a compatible calorimeter energy deposit (denoted calorimeter-tagged muons). Muons are required to have  $|\eta| < 2.7$  (2.5) and satisfying the 'loose' ('medium') identification criterion [31] in the  $\ell\ell\ell\ell\ell j j (\ell\ell\nu\nu j j)$  channel.

Electrons are reconstructed from energy deposits in the electromagnetic calorimeter matched to a track in the ID. The electron identification imposes requirements on the number of hits in the ID and on a likelihood discriminant, built from variables related to EM calorimeter shower shapes, track-cluster matching, track quality, and transition radiation. Electrons must satisfy the 'loose' ('medium') identification criterion [32] in the  $\ell\ell\ell\ell\ell jj$  ( $\ell\ell\nu\nu jj$ ) channel, and have  $p_T > 7$  GeV and  $|\eta| < 2.47$ .

All electrons and muons are required to be isolated by requiring low activity in regions of the ID and calorimeters that surround them, and the 'FixedCutLoose' and 'loose' isolation criteria [31, 32] are imposed in the  $\ell\ell\ell\ell\ell jj$  and  $\ell\ell\nu\nu jj$  channels, respectively. Furthermore, leptons are required to have associated tracks satisfying  $|d_0/\sigma_{d_0}| < 5$  (3) and  $|z_0 \times \sin \theta| < 0.5$  mm for electrons (muons), where  $d_0$  is the transverse impact parameter relative to the beam line,  $\sigma_{d_0}$  is its uncertainty, and  $z_0$  is the longitudinal impact parameter relative to the primary vertex.

Jets are clustered using the anti- $k_t$  algorithm [33, 34] with radius parameter R = 0.4. The jet energy scale is calibrated using simulation and further corrected with in-situ methods [35]. A jet-vertex tagger [36] is applied to jets with  $p_T < 60$  GeV and  $|\eta| < 2.4$  to preferentially select jets from the hard interaction. In addition, jets containing *b*-hadrons (*b*-jets) are identified using a multivariate algorithm (*b*-tagging) [37]. A cut on the b-tagging multivariate discriminant corresponding to an efficiency of 85% on simulated b-jets is chosen. The expected background rejection factor is about 33.

An overlap-removal procedure detailed in Ref. [38] is applied to the selected leptons and jets in the  $\ell\ell\nu\nu jj$  channel, to avoid ambiguities in the event selection and in the energy measurement of the physics objects. A similar approach is adopted in the  $\ell\ell\ell\ell\ell jj$  channel, except that leptons are given a higher priority to be kept when overlapping with jets, to enhance the selection efficiency. The  $\vec{E}_{T}^{miss}$  vector is computed as the negative of the vector sum of transverse momenta of all the leptons and jets, as well as the tracks originating from the primary vertex but not associated with any of the leptons or jets ("soft-term") [39]. The soft-term is computed such that it minimises the impact of pile-up in the  $E_{\rm T}^{\rm miss}$  reconstruction. The statistical significance of  $E_{\rm T}^{\rm miss}$  is built using resolution information of physics objects used in the  $E_{\rm T}^{\rm miss}$  reconstruction [40].

In the  $\ell\ell\ell\ell jj$  channel, quadruplets of leptons are formed by selecting two opposite-sign, sameflavour (OSSF) lepton pairs ( $\ell^+\ell^-$ ), where the leptons are required to be separated from each other by  $\Delta R > 0.2$ . At most one muon is allowed to be a stand-alone or calorimeter-tagged muon, and the three leading leptons must have  $p_T > 20$ , 20 and 10 GeV, respectively. If multiple quadruplets are found, the one that minimises the sum of the differences between the dilepton masses and the PDG Z boson mass,  $|m_{\ell^+\ell^-} - m_Z| + |m_{\ell'+\ell'^-} - m_Z|$ , is selected. The dilepton masses are required to be within 66–116 GeV. In the  $\ell\ell\ell\ell\ell jj$  channel with four electrons (4*e*) or four muons (4 $\mu$ ), all the  $\ell^+\ell^-$  pairs are required to have  $m_{\ell^+\ell^-} > 10$  GeV, to reject events with low mass resonances.

In the  $\ell\ell v v j j$  channel candidate events are required to have one OSSF lepton pair with  $m_{\ell^+\ell^-}$ in the range from 80 to 100 GeV, and the leading (sub-leading) lepton must have  $p_T > 30$  (20) GeV. Events with *b*-tagged jets or additional leptons ( $p_T > 7$  GeV and satisfying the 'loose' requirement) are rejected, to reduce the background contributions from  $t\bar{t}$  and WZ events. Events should satisfy the requirement of  $E_T^{\text{miss}}$ -significance greater than 12 to suppress the background from Z + jets processes.

In both channels, the two most energetic jets satisfying  $y_{j_1} \times y_{j_2} < 0$  are selected. In the  $\ell\ell\ell\ell\ell jj$  channel the jets are required to have  $p_T > 30$  (40) GeV in the  $|\eta| < 2.4$  (2.4  $< |\eta| < 4.5$ ) region, while in the  $\ell\ell\nu\nu jj$  channel the selected jets are required to have  $p_T > 60$  (40) GeV for the leading (sub-leading) one. Finally, to further suppress background contributions,  $m_{jj}$  is required to be greater than 300 (400) GeV in the  $\ell\ell\ell\ell\ell jj$  ( $\ell\ell\nu\nu jj$ ) channel, and  $\Delta y(jj)$  is required to be greater than 2. The harsher jet requirement in the  $\ell\ell\nu\nu jj$  channel is optimised to suppress the more significant contamination from reducible backgrounds.

The analysis signal regions (SRs), defined with the above selection requirements, are summarized in Table 1.

	$\ell\ell\ell\ell jj$	ℓℓvv jj	
Electrons	$p_{ m T} > 7~{ m GeV},   \eta  < 2.47$		
	$ d_0/\sigma_{d_0}  < 5$ and $ z_0  imes \sin  heta  < 0.5$ mm		
Muons	$p_{\rm T} > 7 { m ~GeV},  \eta  < 2.7$	$p_{ m T} > 7 \; { m GeV},   \eta  < 2.5$	
	$ d_0/\sigma_{\!d_0}  < 3  ext{ and }  z_0  imes \sin  heta  < 0.5  ext{ mm}$		
Jets	$p_{\rm T}$ > 30 (40) GeV for $ \eta $ < 2.4 (2.4 < $ \eta $ < 4.5)	$p_{\rm T} > 60 (40)$ GeV for the leading (sub-leading) jet	
ZZ selection	$p_{\rm T}$ > 20, 20, 10 GeV for the leading, sub-leading and third leptons $p_{\rm T}$ > 30 (20) GeV for the leading (sub-leading)		
	Two OSSF lepton pairs with smallest $ m_{\ell^+\ell^-} - m_Z  +  m_{\ell'+\ell'^-} - m_Z $	One OSSF lepton pair and no third leptons	
	$m_{\ell^+\ell^-} > 10$ GeV for lepton pairs	$80 < m_{\ell^+\ell^-} < 100 \text{ GeV}$	
	$\Delta R(\ell,\ell')>0.2$	No b-tagged jets	
	$66 < m_{\ell^+\ell^-} < 116 \text{ GeV}$	$E_{\rm T}^{\rm miss}$ significance > 12	
Dijet selection	Two most energetic jets with $y_{j_1} \times y_{j_2} < 0$		
	$m_{jj} > 300 \text{ GeV}$ and $\Delta y(jj) > 2$	$m_{jj} > 400$ GeV and $\Delta y(jj) > 2$	

**Table 1:** Summary of selection of physics objects and candidate events at detector level in the  $\ell\ell\ell\ell jj$  and  $\ell\ell\nu\nu jj$  signal regions [11].

The fiducial volumes for the cross-section measurements are defined closely following the detector-level selections, using 'particle-level' physics objects, which are reconstructed in simulation from stable final-state particles, prior to their interactions with the detector. For electrons and muons, QED final-state radiation is for the most part recovered by adding to the lepton four-momentum the four-momenta of surrounding photons not originating from hadrons within an angular distance  $\Delta R < 0.1$ . Particle-level jets are built with the anti- $k_t$  algorithm with radius parameter R = 0.4, using all final-state particles (excluding muons and neutrinos) as input. Particle-level  $E_T^{\text{miss}}$  is defined as the vector sum of all the transverse momenta of neutrinos not originating from hadrons. In the  $\ell\ell\ell\ell\ell jj$  channel, the dilepton mass requirement is relaxed (with respect to the detector-level selection) to be within 60 to 120 GeV to reduce the migration effect and keep compatibility with the previous CMS publication [10]. In the  $\ell\ell\nu\nu jj$  channel, both electrons and muons are selected in the  $|\eta| < 2.5$  region to simplify the lepton selections. In addition, no requirement is applied on the  $E_T^{\text{miss}}$  significance due to the complexity of defining this variable at 'particle-level', however, the particle-level  $E_T^{\text{miss}}$  is required to be greater than 130 GeV. All the other kinematic selection requirements have the same definition as the detector-level ones.

## 5. Background estimation

The QCD ZZjj production is an irreducible background in the search for EW ZZjj production. This process is estimated from simulation via a data-driven correction for its normalization in the  $\ell\ell\ell\ell\ell jj$  channel, and estimated purely from simulation in the  $\ell\ell\ell\nu\nu jj$  channel. For the *gg*-initial process in ZZjj channel, an additional *K*-factor of 1.7 [41] is applied to account for the NLO QCD correction. In the  $\ell\ell\ell\ell\ell jj$  channel, the normalization of the QCD ZZjj processes is constrained by a dedicated control region (CR) defined in data by reverting either the  $m_{jj}$  or  $\Delta y(jj)$  requirements, and is then included as a floating parameter in the statistical fit to properly treat the uncertainty correlations between SR and CR. This CR cannot be defined in the  $\ell\ell\nu\nu jj$  channel, due to large contributions from reducible background.

In the  $\ell\ell\ell\ell jj$  channel, background contributions from Z + jets, top-quark and WZ processes are estimated from data. These events may contain two or three isolated leptons from Z or Wdecays, together with heavy-flavour jets or misidentified components of jets yielding reconstructed leptons, i.e. 'fake-leptons'. These 'fake-lepton' backgrounds are estimated using a method similar to that described in Ref. [42], where the lepton misidentification is measured in data regions with enhanced contributions from Z + jets and top-quark processes. Small background contributions from triboson and ttV production are estimated from simulation. Backgrounds from all these non-ZZ processes collectively yield a contribution of about 3% to the selected data sample. These minor backgrounds are hereafter referred to as "Others" in the  $\ell\ell\ell\ell\ell jj$  channel.

In the  $\ell\ell vvjj$  channel, the QCD ZZjj processes constitute 26% of the selected sample, and the remaining major backgrounds originate from WZjj (29%), WWjj and  $t\bar{t}$  production (27%). The shape of WZjj background is estimated from MC simulation, while its normalization is then fixed using a data CR defined by requiring three selected leptons and a looser event selection, following the methodology explained in Ref. [43]. The simulation is found to overestimate the WZjj contribution by 15% in this CR in data, and therefore, the WZjj yield in the SR is scaled by 0.85. The WZjj estimate is found to have a relative uncertainty of 5%, due to the data statistical uncertainty

in the CR as well as the experimental and theoretical uncertainties. The  $WZ_{jj}$  distribution of the MD is evaluated from simulation with the EW WZjj normalisation scaled by 1.77, corresponding to the difference between data and simulation observed in a previous analysis, in a similar phase space [9], where the overall normalization factor is found to be consistent with the one derived in this note. The  $WZ_{ij}$  shape uncertainty originates from experimental and theoretical uncertainties as well as from the uncertainty in the quoted EW WZjj cross-section measurement. The nonresonant- $\ell\ell$  background, including the WW jj and  $t\bar{t}$  processes, contain genuine  $E_{T}^{miss}$  and a lepton pair not originating from a Z decay. This background is estimated using a CR selected in data by requiring the same selection as in the SR with the exception that an  $e\mu$  pair is required, following the methodology explained in Ref. [43]. The non-resonant- $\ell\ell$  estimate has a relative uncertainty of 20%, dominated by the data statistical uncertainty in the CR. The MD distribution for the nonresonant- $\ell\ell$  process is estimated from simulation, with an uncertainty assigned to account for the difference between shapes in data and simulation. The Z + jets background is largely suppressed, and the yield is evaluated by extrapolating the low  $E_{\rm T}^{\rm miss}$ -significance region distribution in data to the high  $E_{\rm T}^{\rm miss}$ -significance region using an exponential function, while the MD distribution in the SR is modelled by simulation. A conservative uncertainty is assigned to account for variations in the fitting functions as well as differences between estimated and simulated yields and distributions. In addition, triboson and ttV backgrounds are modelled with simulation. Similar to the *lllljj* channel, these minor backgrounds are denoted as "Others".

The observed and expected yields are listed in Table 2, where in total 127 (82) data events are selected in the  $\ell\ell\ell\ell jj$  ( $\ell\ell\nu\nu jj$ ) channel. No significant deviation from the SM prediction is observed.

**Table 2:** Observed data and expected signal and background yields in 139 fb<sup>-1</sup> of data. Minor backgrounds are summed together as 'Others'. Uncertainties on the predictions include both statistical and systematic components [11].

Process	lllljj	<i>llvvjj</i>
EW ZZjj	$20.6\pm~2.5$	$12.30 \pm 0.65$
QCD ZZjj	$77 \pm 25$	$17.2 \hspace{0.1in} \pm 3.5$
QCD ggZZjj	$13.1\pm~4.4$	$3.5 \hspace{0.1in} \pm 1.1$
Non-resonant- $\ell\ell$	-	$21.4 \hspace{0.1in} \pm 4.8 \hspace{0.1in}$
WZ	-	$22.8 \hspace{0.2cm} \pm 1.1$
Others	$3.2\pm~2.1$	$1.15 \!\pm\! 0.89$
Total	$114 \pm 26$	$78.4 \pm 6.2$
Data	127	82

#### 6. Uncertainties

This analysis performs cross-section measurements in the fiducial volumes as well as a statistical fit to MD distributions to extract the EW ZZjj contributions. Therefore, experimental and theoretical uncertainties may influence the analysis in the predictions of background yields and MD shapes, correction factors to extrapolate the QCD and EW ZZjj events from detector-level to fiducial volume (i.e. *C*-factors, calculated as the ratio of the number of ZZjj events passing the detector-level event selection to the number of events selected in the fiducial volume), as well as ZZjj MD shapes. The statistical uncertainties of the simulated samples for both the signal and background processes are also taken into account. The systematic uncertainty sources that affect ZZjj production are detailed below.

The major experimental uncertainties originate from the luminosity uncertainty, the momentum scale and resolution of leptons and jets, as well as from the lepton reconstruction and selection efficiencies. Smaller experimental uncertainties are also considered, such as those due to the trigger selection efficiency, the calculation of the  $E_T^{\text{miss}}$  soft-term, the pile-up correction, and the *b*-jet identification efficiency. The uncertainty in the combined 2015–2018 integrated luminosity is 1.7% [44], obtained using the LUCID-2 detector [45] for the primary luminosity measurements. In addition, a conservative uncertainty is assigned on the QCD ZZ jj processes by comparing the MD distributions in low and high pile-up conditions, to account for a potential mismodelling of pile-up in simulation.

The theoretical uncertainties on the EW and QCD  $ZZ_{ij}$  processes include the uncertainties from PDF, QCD scales,  $\alpha_{S}$ , and parton showering. The PDF uncertainty is estimated following the PDF4LHC [46] procedure, where the envelope of the NNPDF internal errors and the differences between the nominal and alternative PDFs are considered as the final uncertainty. The QCD scale uncertainty is estimated by varying independently by factors of 0.5 to 2.0 the nominal renormalisation and factorisation scales ( $\mu_r$  and  $\mu_f$ ), which results in seven different configurations excluding the two extreme variations, ( $\mu_r = 2$ ,  $\mu_f = 0.5$ ) and ( $\mu_r = 0.5$ ,  $\mu_f = 2$ ), where the largest deviation is chosen as the uncertainty. The parton showering uncertainty is estimated by comparing the nominal PYTHIA8 parton showering with the alternative HERWIG7 [47, 48] algorithm. The  $\alpha_{\rm S}$ uncertainty is estimated by varying the  $\alpha_s$  value within  $\pm 0.001$ . The interference effect between the EW and QCD processes is checked with MADGRAPH5\_aMC@NLO 2.6.1 at particle level, and found to be +7(+2)% of the EW contribution in the fiducial volume in the  $\ell\ell\ell\ell i j (\ell\ell v v j i)$  channel. This effect is taken as an additional uncertainty in the EW  $ZZ_{jj}$  predictions. The total theoretical uncertainty in the fiducial volume yields for the EW (QCD) ZZ j j process is estimated to be about 10% (30%), where the large uncertainty in the QCD prediction is dominated by the QCD scale uncertainty. As the shape of QCD  $ZZ_{jj}$  production is critical in the determination of EW  $ZZ_{jj}$ signal contributions, an additional uncertainty affecting the MD shapes ('generator modelling uncertainty') is considered, estimated by comparing SHERPA with MADGRAPH5\_aMC@NLO 2.6.1 predictions at particle level, where two partons are explicitly required in the Matrix Element (ME) calculation.

#### 7. Measurement of fiducial cross-sections

The fiducial cross-section for the production of inclusive ZZjj is measured in each channel, following the formula  $\sigma = (N_{data} - N_{bkg})/(L \times C)$ , where  $N_{data}$  and  $N_{bkg}$  refer to the number of events in data and expected background events, respectively, and *L* refers to the integrated luminosity. The *C*-factors are found to be  $(69.9 \pm 0.3(\text{stat}) \pm 1.2(\text{theo}) \pm 2.8(\text{exp}))\%$  in the  $\ell\ell\ell\ell\ell jj$ channel, and  $(21.6 \pm 0.3(\text{stat}) \pm 0.8(\text{theo}) \pm 0.8(\text{exp}))\%$  in the  $\ell\ell\nu\nu jj$  channel. The small *C*-factor in the  $\ell\ell\nu\nu jj$  channel is due to the large event migration effect, where events passing the  $E_{\rm T}^{\rm miss}$ significance requirement at detector-level could have a soft  $E_{\rm T}^{\rm miss}$  at particle-level. The measured and predicted fiducial cross-sections are presented in Table 3. The predicted fiducial cross-sections are calculated using simulated samples under defined phase space directly. The measured crosssection has a total uncertainty of 11% (29%) in the  $\ell\ell\ell\ell\ell jj$  ( $\ell\ell\nu\nu jj$ ) channel, and is found to be compatible with the SM prediction. The statistical uncertainty on the data is dominating, while the experimental uncertainties relating to jet energy scale and resolution and the background estimations are the major systematic uncertainties in the  $\ell\ell\ell\ell\ell jj$  and  $\ell\ell\nu\nu jj$  channels, respectively.

**Table 3:** Measured and predicted fiducial cross-sections in both the  $\ell\ell\ell\ell jj$  and  $\ell\ell\nu\nu jj$  channels. Uncertainties due to different sources are presented [11].

	Measured fiducial $\sigma$ [fb]	Predicted fiducial $\sigma$ [fb]
lllljj	$1.27 \pm 0.12 (stat) \pm 0.02 (theo) \pm 0.07 (exp) \pm 0.01 (bkg) \pm 0.03 (lumi)$	$  1.14 \pm 0.04 (\text{stat}) \pm 0.20 (\text{theo})  $
llvvjj	$1.22 \pm 0.30 (stat) \pm 0.04 (theo) \pm 0.06 (exp) \pm 0.16 (bkg) \pm 0.03 (lumi)$	$  1.07 \pm 0.01 (\text{stat}) \pm 0.12 (\text{theo})  $

## 8. Observation of electroweak ZZjj

Figure 2 presents the  $m_{jj}$  spectra in the  $\ell\ell\ell\ell jj$  and  $\ell\ell\nu\nu jj$  SRs, as well as in the  $\ell\ell\ell\ell jj$  QCD ZZjj CR, where the normalization of the ZZjj processes is fixed to the observed value, as explained later in this section. This figure indicates that the high  $m_{jj}$  region is the most sensitive to EW ZZjj event detection. Figure 3 depicts the invariant mass of the four-lepton system ( $m_{ZZ}$ ) in the  $\ell\ell\ell\ell jj$  channel.

To separate the EW ZZ jj processes from their backgrounds, MDs based on the Gradient Boosted Decision Tree algorithm [49] are trained with simulated events using the TMVA framework [50]. In each channel, a single MD is trained in the SR, which uses event kinematic information sensitive to the characteristics of the EW signal. In the  $\ell\ell\ell\ell\ell jj$  channel, twelve input variables are used:  $m_{jj}$ ,  $\Delta y(jj)$ ,  $p_T$  of the leading and subleading jets  $(p_T^{j1} \text{ and } p_T^{j2})$ , product of jet rapidities  $(y_{j1} \times y_{j2})$ ,  $p_T$  of the Z boson reconstructed from the lepton pair with the mass closer to the Z boson mass, rapidity of both Z bosons  $(y_{Z1} \text{ and } y_{Z2})$ ,  $p_T$  and mass of the four-lepton system,  $p_T$  of the third lepton,  $p_T$  of the ZZ jj system divided by the scalar  $p_T$  sum of Z bosons and two jets  $(S_T)$ . Thirteen input variables are utilized in the  $\ell\ell\nu\nu jj$  channel, which are  $m_{jj}$ ,  $\Delta y(jj)$ ,  $y_{j1} \times y_{j2}$ ,  $p_T^{j2}$ ,  $E_T^{\text{miss}}$ ,  $E_T^{\text{miss}}$  significance,  $S_T$ , difference in pseudorapidity and azimuthal angle between the two leptons  $(\Delta \eta, \Delta \phi)$ ,  $\Delta R = \sqrt{(\Delta \eta)^2 + (\Delta \phi)^2}$ , invariant mass of the lepton pair, and  $p_T$  of the leading and subleading leptons. The jet-related information provides the greatest sensitivity in the  $\ell\ell\ell\nu\nu jj$ channel, while both the jet-related and the dilepton-related variables are important in the  $\ell\ell\nu\nu\nu jj$ channel.

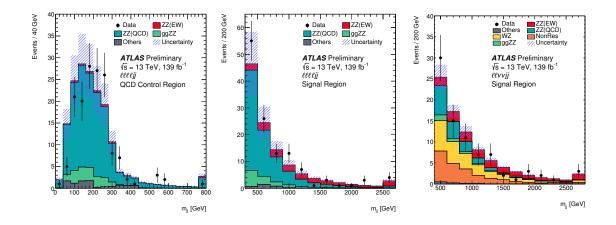
In the  $\ell\ell\ell\ell jj$  channel the MD distributions in both the SR and the QCD ZZjj CR are used in the statistical fit, while only the MD distribution in the SR is fitted in the  $\ell\ell vvjj$  channel. The yields of the background processes in the  $\ell\ell vvjj$  channel are determined in the CRs in data and are subsequently fixed in the statistical fit. Figure 4 presents the observed and predicted MD distributions in the WZjj CR in the  $\ell\ell vvjj$  channel, where the predictions and the data are found to be compatible.

To examine the compatibility of the data and the signal-plus-background hypothesis, a test statistic is defined using the profile likelihood ratio method [51]. The likelihood function is the product of all the Poisson probability density functions built in individual MD bins and across all the regions, including the  $\ell\ell\ell\ell jj$  and  $\ell\ell\nu\nu jj$  SRs and the  $\ell\ell\ell\ell jj$  QCD ZZ jj CR. In each bin the observed number of events in data is modelled by a Poisson probability density function with a mean equal to the sum of the predicted signal and background yields. The systematic uncertainties are implemented as nuisance parameters (NPs) constrained by Gaussian functions. In most cases, a common NP is used to account for each systematic uncertainty in all the bins and regions, except the QCD scale uncertainty and generator modelling uncertainty described below. The statistical uncertainties of the simulated samples are uncorrelated among all bins, and the background uncertainties only apply to the corresponding backgrounds. The theoretical uncertainties for ZZ *jj* production are uncorrelated between the  $\ell\ell\ell\ell j i$  and  $\ell\ell\nu\nu j i$  channels, due to the different fiducial volume definitions. The QCD scale uncertainty for QCD ZZ *j j* production is treated as uncorrelated between the SR and the QCD CR in the  $\ell\ell\ell\ell\ell jj$  channel, as the two regions are selected with a large phase-space difference. Furthermore, two separate NPs are implemented to account for the generator modelling uncertainty for QCD ZZ jj production in the low and high MD regions.

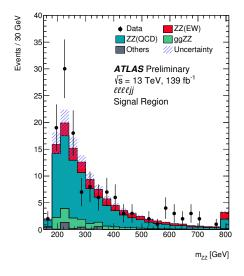
The binning of MD distributions in the SRs is optimised to maximise the sensitivity of detecting EW ZZjj events. In the  $\ell\ell\ell\ell jj$  channel, the normalisation of QCD ZZjj production ( $\mu_{\rm QCD}^{\ell\ell\ell\ell jj}$ ) is varied simultaneously in the fit in the SR and QCD CR. The measured fiducial cross-section over the SM prediction for EW ZZ jj production ( $\mu_{\rm EW}$ ) is taken as the parameter of interest. The effects of the uncertainties associated to normalizations and shapes of background processes in the MD distribution are taken into account, except for theoretical uncertainties associated to the EW signal normalization, so that the uncertainty in the fitted  $\mu_{\rm EW}$  directly corresponds to that in the measured fiducial cross-section. The statistical tests are performed in both the individual  $\ell\ell\ell\ell\ell i$ and  $\ell \ell \nu \nu j j$  channels, and in the combined channel. The results are shown in Table 4. To build the test statistic and to derive the expected results, observed data is used in the QCD ZZ jj CR in the *lllljj* channel, while in the SRs Asimov datasets are constructed from the SM predictions with  $\mu_{\rm EW} = 1$  and  $\mu_{\rm QCD}^{\ell\ell\ell\ell jj} = 1$  in both the  $\ell\ell\ell\ell jj$  and  $\ell\ell\nu\nu jj$  channels. From the combined channel, the observed  $\mu_{\rm EW}$  is  $1.35 \pm 0.34$ , while  $\mu_{\rm QCD}^{\ell\ell\ell\ell jj}$  is determined to be  $0.96 \pm 0.22$ . The total systematic uncertainty in  $\mu_{\rm EW}$  is about 0.1, while the data statistical uncertainty is 0.3. The background-only hypothesis is rejected at 5.5  $\sigma$  (4.3  $\sigma$ ) from the data (expectation), leading to the observation of EW  $ZZ_{ij}$  production. The post-fit MD distributions are shown in Figure 5. The EW  $ZZ_{ij}$  cross-section (combing the  $\ell\ell\ell\ell j j$  and  $\ell\ell\nu\nu j j$  channels) in the fiducial volume is derived to be  $0.82 \pm 0.21$  fb, which is consistent with the SM prediction of  $0.61 \pm 0.03$  fb.

#### 9. Conclusion

This talk summarizes the observation of electroweak production of two jets in association with a Z-boson pair using the  $\ell\ell\ell\ell$  and  $\ell\ell\nu\nu$  decay final states of the two Z bosons. The search uses 139 fb<sup>-1</sup> of 13 TeV *pp* collision data collected by the ATLAS detector at the LHC. In the optimised



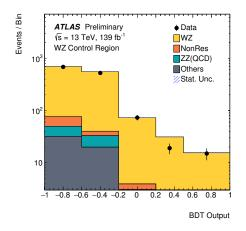
**Figure 2:** Observed and expected  $m_{jj}$  distributions in the  $\ell\ell\ell\ell jj$  QCD CR (left), and in the  $\ell\ell\ell\ell jj$  (middle) and  $\ell\ell\nu\nu jj$  (right) signal regions. The error bands include the expected experimental and theoretical uncertainties. The error bars on the data points show the statistical uncertainty on data. The contributions from the QCD and EW production of ZZjj events are scaled by 0.96 and 1.35, respectively, which correspond to the observed normalization factors in the statistical fit to the combined channel. The last bin includes the overflow events [11].



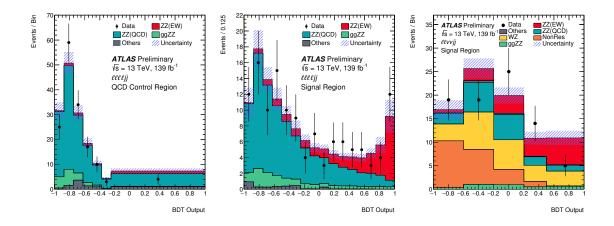
**Figure 3:** Observed and expected  $m_{ZZ}$  distributions in the  $\ell\ell\ell\ell jj$  channel SR. The error bands include the expected experimental and theoretical uncertainties. The error bars on the data points show the statistical uncertainty on data. The contributions from the QCD and EW production of ZZjj events are scaled by 0.96 and 1.35, respectively, which correspond to the observed normalization factors in the statistical fit to the combined channel. The last bin includes the overflow events [11].

	$\mu_{ m EW}$	$\mu_{ ext{QCD}}^{\ell\ell\ell\ell jj}$	Significance Obs. (Exp.)
lllljj	$1.54 \pm 0.42$	$0.95 \pm 0.22$	5.48 (3.90) σ
<i>llvvjj</i>	$0.73 \pm 0.65$	-	1.15 (1.80) σ
Combined	$1.35\pm0.34$	$0.96 \pm 0.22$	5.52 (4.30) σ

**Table 4:** Observed  $\mu_{\text{EW}}$  and  $\mu_{\text{QCD}}^{\ell\ell\ell\ell jj}$ , as well as the observed and expected significance from the individual  $\ell\ell\ell\ell\nu jj$  and  $\ell\ell\nu\nu jj$  channels, and the combined fits. The full set of systematic uncertainties is included [11].



**Figure 4:** Observed and expected multivariate discriminant distributions in the  $\ell\ell\nu\nu jj$  channel for the WZjj control region. The error bands only include the statistical uncertainties of the simulated samples. The error bars on the data points show the statistical uncertainty on data [11].



**Figure 5:** Observed and expected multivariate discriminant distributions after the statistical fit in the  $\ell\ell\ell\ell\ell jj$  QCD CR (left), and in the  $\ell\ell\ell\ell\ell jj$  (middle) and  $\ell\ell\nu\nu jj$  (right) signal regions. The error bands include the experimental and theoretical uncertainties, as well as the uncertainties in  $\mu_{\rm EW}$  and  $\mu_{\rm QCD}^{\ell\ell\ell\ell jj}$ . The error bars on the data points show the statistical uncertainty on data [11].

fiducial regions, the cross-sections for inclusive ZZjj production are measured, with a total relative uncertainty of 11% (28%) for the  $\ell\ell\ell\ell jj$  ( $\ell\ell\nu\nu jj$ ) channel, and found to be compatible with the SM predictions. The observation of electroweak production of two jets in association with a Zboson pair is based on multivariate discriminants trained separately in each channel to enhance the separation between the signal and backgrounds. Combining both the  $\ell\ell\ell\ell jj$  and  $\ell\ell\nu\nu jj$  channels, the background-only hypothesis is rejected with an observed (expected) significance of 5.5 (4.3)  $\sigma$ . This gives the first observation of electroweak production of two jets in association with a Z-boson pair. The measured cross-section for electroweak production in the fiducial region is  $0.82 \pm 0.21$ fb, corresponding to a signal strength of  $1.35 \pm 0.34$ , in agreement with the SM prediction.

#### References

- [1] ATLAS Collaboration, "Observation of a new particle in the search for the Standard Model Higgs boson with the ATLAS detector at the LHC," *Phys. Lett. B*, vol. 716, p. 1, 2012.
- [2] CMS Collaboration, "Observation of a new boson at a mass of 125 GeV with the CMS experiment at the LHC," *Phys. Lett. B*, vol. 716, p. 30, 2012.
- [3] B. W. Lee, C. Quigg, and H. B. Thacker, "Strength of Weak Interactions at Very High Energies and the Higgs Boson Mass," *Phys. Rev. Lett.*, vol. 38, pp. 883–885, 1977.
- [4] M. S. Chanowitz and M. K. Gaillard, "The TeV physics of strongly interacting W's and Z's," *Nucl. Phys. B*, vol. 261, pp. 379–431, 1985.
- [5] M. Szleper, "The Higgs boson and the physics of *WW* scattering before and after Higgs discovery," 2014.
- [6] ATLAS Collaboration, "Evidence for electroweak production of  $W^{\pm}W^{\pm}jj$  in *pp* collisions at  $\sqrt{s} = 8$  TeV with the atlas detector," *Phys. Rev. Lett.*, vol. 113, p. 141803, 2014.
- [7] ATLAS Collaboration, "Observation of electroweak production of a same-sign W boson pair in association with two jets in pp collisions at  $\sqrt{s} = 13$  TeV with the ATLAS detector," Phys. Rev. Lett., vol. 123, no. 16, p. 161801, 2019.
- [8] CMS Collaboration, "Observation of Electroweak Production of Same-Sign W Boson Pairs in the Two Jet and Two Same-Sign Lepton Final State in Proton-Proton Collisions at  $\sqrt{s} = 13$  TeV," *Phys. Rev. Lett.*, vol. 120, no. 8, p. 081801, 2018.
- [9] ATLAS Collaboration, "Observation of electroweak  $W^{\pm}Z$  boson pair production in association with two jets in *pp* collisions at  $\sqrt{s} = 13$  TeV with the ATLAS detector," *Phys. Lett. B*, vol. 793, pp. 469–492, 2019.
- [10] CMS Collaboration, "Measurement of vector boson scattering and constraints on anomalous quartic couplings from events with four leptons and two jets in proton–proton collisions at  $\sqrt{s} = 13$  TeV," *Phys. Lett. B*, vol. 774, pp. 682–705, 2017.
- [11] ATLAS Collaboration, "Observation of electroweak production of two jets in association with a Z-boson pair in *pp* collisions at  $\sqrt{s} = 13$  TeV with the ATLAS detector." ATLAS-CONF-2019-033, https://cds.cern.ch/record/2682845, 2019.
- [12] ATLAS Collaboration, "The ATLAS Experiment at the CERN Large Hadron Collider," *JINST*, vol. 3, p. S08003, 2008.

- [13] ATLAS Collaboration, "ATLAS Insertable B-Layer Technical Design Report." ATLAS-TDR-19, https://cds.cern.ch/record/1291633, 2010.
- [14] B. Abbott *et al.*, "Production and integration of the ATLAS Insertable B-Layer," *JINST*, vol. 13, no. 05, p. T05008, 2018.
- [15] ATLAS Collaboration, "Performance of the ATLAS trigger system in 2015," Eur. Phys. J. C, vol. 77, p. 317, 2017.
- [16] J. Alwall, R. Frederix, S. Frixione, V. Hirschi, F. Maltoni, O. Mattelaer, H. S. Shao, T. Stelzer, P. Torrielli, and M. Zaro, "The automated computation of tree-level and next-to-leading order differential cross sections, and their matching to parton shower simulations," *JHEP*, vol. 07, p. 079, 2014.
- [17] R. D. Ball et al., "Parton distributions with LHC data," Nucl. Phys. B, vol. 867, pp. 244–289, 2013.
- [18] T. Gleisberg, S. Höche, F. Krauss, M. Schönherr, S. Schumann, *et al.*, "Event generation with SHERPA 1.1," *JHEP*, vol. 02, p. 007, 2009.
- [19] R. D. Ball et al., "Parton distributions for the LHC run II," JHEP, vol. 04, p. 040, 2015.
- [20] N. Kauer, "Interference effects for  $H \to WW/ZZ \to \ell \bar{\nu}_{\ell} \bar{\ell} \nu_{\ell}$  searches in gluon fusion at the LHC," *JHEP*, vol. 12, p. 082, 2013.
- [21] J. Gao, M. Guzzi, J. Huston, H.-L. Lai, Z. Li, P. Nadolsky, J. Pumplin, D. Stump, and C. P. Yuan, "CT10 next-to-next-to-leading order global analysis of QCD," *Phys. Rev. D*, vol. 89, no. 3, p. 033009, 2014.
- [22] S. Frixione, G. Ridolfi, and P. Nason, "A positive-weight next-to-leading-order Monte Carlo for heavy flavour hadroproduction," *JHEP*, vol. 09, p. 126, 2007.
- [23] H.-L. Lai *et al.*, "New parton distributions for collider physics," *Phys. Rev. D*, vol. 82, p. 074024, 2010.
- [24] S. Alioli, P. Nason, C. Oleari, and E. Re, "NLO single-top production matched with shower in POWHEG: s- and t-channel contributions," *JHEP*, vol. 09, p. 111, 2009.
- [25] R. Frederix, E. Re, and P. Torrielli, "Single-top t-channel hadroproduction in the four-flavour scheme with POWHEG and aMC@NLO," *JHEP*, vol. 09, p. 130, 2012.
- [26] E. Re, "Single-top Wt-channel production matched with parton showers using the POWHEG method," *Eur. Phys. J. C*, vol. 71, p. 1547, 2011.
- [27] T. Sjöstrand, S. Mrenna, and P. Z. Skands, "A brief introduction to PYTHIA 8.1," Comput. Phys. Commun., vol. 178, p. 852, 2008.
- [28] ATLAS Collaboration, "ATLAS Pythia 8 tunes to 7 TeV data." ATL-PHYS-PUB-2014-021, https://cds.cern.ch/record/1966419, 2014.
- [29] ATLAS Collaboration, "The ATLAS Simulation Infrastructure," Eur. Phys. J. C, vol. 70, p. 823, 2010.
- [30] S. Agostinelli et al., "GEANT4—a simulation toolkit," Nucl. Instrum. Meth. A, vol. 506, p. 250, 2003.
- [31] ATLAS Collaboration, "Muon reconstruction performance of the ATLAS detector in proton–proton collision data at  $\sqrt{s} = 13$  TeV," *Eur. Phys. J. C*, vol. 76, p. 292, 2016.
- [32] ATLAS Collaboration, "Electron reconstruction and identification in the ATLAS experiment using the 2015 and 2016 LHC proton-proton collision data at  $\sqrt{s} = 13$  TeV," *Eur. Phys. J. C*, 2019.

- [33] M. Cacciari, G. P. Salam, and G. Soyez, "The anti-k<sub>t</sub> jet clustering algorithm," *JHEP*, vol. 04, p. 063, 2008.
- [34] M. Cacciari, G. P. Salam, and G. Soyez, "FastJet User Manual," Eur. Phys. J. C, vol. 72, p. 1896, 2012.
- [35] ATLAS Collaboration, "Jet energy scale measurements and their systematic uncertainties in proton-proton collisions at  $\sqrt{s} = 13$  TeV with the ATLAS detector," *Phys. Rev. D*, vol. 96, no. 7, p. 072002, 2017.
- [36] ATLAS Collaboration, "Performance of pile-up mitigation techniques for jets in *pp* collisions at  $\sqrt{s} = 8$  TeV using the ATLAS detector," *Eur. Phys. J. C*, vol. 76, p. 581, 2016.
- [37] ATLAS Collaboration, "Performance of *b*-jet identification in the ATLAS experiment," *JINST*, vol. 11, no. 04, p. P04008, 2016.
- [38] ATLAS Collaboration, "Search for pair production of gluinos decaying via stop and sbottom in events with *b*-jets and large missing transverse momentum in *pp* collisions at  $\sqrt{s} = 13$  TeV with the ATLAS detector," *Phys. Rev. D*, vol. 94, no. 3, p. 032003, 2016.
- [39] ATLAS Collaboration, "Performance of missing transverse momentum reconstruction with the ATLAS detector using proton–proton collisions at  $\sqrt{s} = 13$  TeV," *Eur. Phys. J. C*, vol. 78, p. 903, 2018.
- [40] ATLAS Collaboration, "Object-based missing transverse momentum significance in the ATLAS detector." ATLAS-CONF-2018-038, https://cds.cern.ch/record/2630948, 2018.
- [41] F. Caola, K. Melnikov, R. Röntsch, and L. Tancredi, "Qcd corrections to *zz* production in gluon fusion at the lhc," *Phys. Rev. D*, vol. 92, p. 094028, 2015.
- [42] ATLAS Collaboration, " $ZZ \rightarrow \ell^+ \ell^- \ell'^+ \ell'^-$  cross-section measurements and search for anomalous triple gauge couplings in 13 TeV *pp* collisions with the ATLAS detector," *Phys. Rev. D*, vol. 97, no. 3, p. 032005, 2018.
- [43] ATLAS Collaboration, "Search for an invisibly decaying Higgs boson or dark matter candidates produced in association with a Z boson in pp collisions at  $\sqrt{s} = 13$  TeV with the ATLAS detector," Phys. Lett. B, vol. 776, pp. 318–337, 2018.
- [44] ATLAS Collaboration, "Luminosity determination in *pp* collisions at  $\sqrt{s} = 13$  TeV using the ATLAS detector at the LHC." ATLAS-CONF-2019-021, http://cds.cern.ch/record/2677054, 2019.
- [45] G. Avoni *et al.*, "The new lucid-2 detector for luminosity measurement and monitoring in atlas," *JINST*, vol. 13, no. 07, p. P07017, 2018.
- [46] J. Butterworth et al., "PDF4LHC recommendations for LHC Run II," J. Phys. G, vol. 43, p. 023001, 2016.
- [47] J. Bellm et al., "Herwig 7.0/Herwig++ 3.0 release note," Eur. Phys. J. C, vol. 76, no. 4, p. 196, 2016.
- [48] M. Bahr et al., "Herwig++ Physics and Manual," Eur. Phys. J. C, vol. 58, pp. 639–707, 2008.
- [49] J. H. Friedman, "Greedy function approximation: A gradient boosting machine.," Ann. Statist., vol. 29, pp. 1189–1232, 10 2001.
- [50] A. Höcker et al., "TMVA Toolkit for Multivariate Data Analysis," 2007.
- [51] G. Cowan, K. Cranmer, E. Gross, and O. Vitells, "Asymptotic formulae for likelihood-based tests of new physics," *Eur. Phys. J. C*, vol. 71, p. 1554, 2011.