

# Upgrade and commissioning of the ALICE muon spectrometer

## Livia Terlizzi, on behalf of the ALICE collaboration

University and INFN Torino, Via Pietro Giuria 1, Torino, Italy

E-mail: livia.terlizzi@cern.ch

...

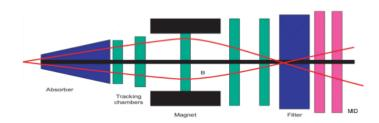
FAIR next generation scientists - 7th Edition Workshop (FAIRness2022) 23-27 May 2022 Paralia (Pieria, Greece)

## 1. Introduction

ALICE [1] (A Large Ion Collider Experiment) at the CERN Large Hadron Collider (LHC) is designed to study proton-proton and heavy-ion collisions at ultra-relativistic energies. The main goal of the experiment is to assess the properties of quark-gluon plasma, a state of matter where quarks and gluons are deconfined, which is reached in extreme conditions of temperature and energy density [2]. The production of quarkonia is among the main observables to study the OGP. During the ongoing Long Shutdown 2 (LS2) of the LHC (2019-2021), ALICE underwent a major upgrade of its apparatus, in view of the LHC Run 3, which started in 2022. The upgrade will allow a new ambitious program of high-precision measurements. However, the detectors will have to cope with an increased collision rate, which will go up to 50 kHz in Pb-Pb collisions. For the Muon Spectrometer (MS) ALICE is implementing new hardware and software solutions. The installation of a new detector (the Muon Forward Tracker, MFT) upstream from the absorber in the acceptance of the MS will improve the current measurements and enable new ones. It will allow one to separate, for the first time in ALICE in the forward-rapidity region, the prompt tracks (i.e. the ones directly produced in the interaction point) and non-prompt (i.e. the ones coming from beauty-hadron decays). The matching of the muon tracks reconstructed in the MFT with those in the Muon Spectrometer will provide a precise determination of the track parameters in the vicinity of the interaction point allowing one to resolve the decay vertices of non-prompt charmonia in a broad interval of transverse momenta down to very low p<sub>T</sub>. It will also improve significantly the invariant mass resolution, allowing for a better separation of the J/ $\psi$  and  $\psi(2S)$  states. In addition, the front-end and readout electronics of the Muon Tracking system (Cathode Pad - Cathode Strip Chambers) and of the Muon Identification system (Resistive Plate Chambers) has been upgraded, in order to optimize the detector performance in the new running conditions. A detailed description of the MS upgrades, together with the results from the commissioning with cosmic rays and the first LHC beams, will be presented in this talk.

## 2. The ALICE Muon Spectrometer (MS)

The ALICE Muon Spectrometer detects muons in the pseudorapidity range  $-4 < \eta < -2.5$  [3], which enables the reconstruction of quarkonia, open heavy-flavor hadrons, and W<sup>±</sup> and Z<sup>0</sup> bosons via their muonic decay channels. During the LS2 of LHC, ALICE achieved a major upgrade of its apparatus to cope with the increased Pb–Pb collision rate foreseen for Run 3 (from 10 kHz in Run 2 to 50 kHz for Run 3), and to allow a new ambitious program of high-precision measurements. Before the upgrade the MS consisted of a front hadron absorber to stop most hadrons emitted in the MS acceptance, followed by a tracking system (Muon CHambers, MCH) made of 5 stations of 2 planes of Cathode Pad Chambers (CPC) and Cathode Strip Chambers (CSC), a dipole magnet providing an horizontal field perpendicular to the beam axis and parallel to the LHC radius, an iron wall to filter the residual background of hadrons, and finally the Muon TRigger (MTR), now Muon IDentifier (MID), made of 2 stations (each consisting of 2 planes) of Resistive Plate Chambers (RPCs) (figure 1).



**Figure 1:** Schematic side view of the Muon Spectrometer during Run 1 and Run 2.

## 2.1 Muon Spectrometer limitations and upgrade motivations

By analyzing the data samples collected with the MS during the LHC Run 1 and Run 2, the ALICE Collaboration could obtain and publish a large number of results, which provided new and important insights, especially into the production of quarkonia and their role as probes of the QGP. Nevertheless, there were still some limitations.

The multiple scattering in the front absorber smears the track information in the MCH, deteriorating the resolution on the muon production vertex. For this reason there is no separation of prompt  $J/\psi$  and non-prompt  $J/\psi$ , which is an important source of information for beauty studies. Moreover there is no disentanglement of muons originating from open charm and open beauty hadron decays, without making assumptions relying on theoretical calculations. Also, there is the need to reduce the background from non-prompt sources, since at present there are significant statistical uncertainties, especially at low masses and low  $p_T$ , in single and di-muon analysis due to combinatorial background from muons originating from  $\pi$  and K decays. Additionally, it is important to improve the dimuon invariant mass resolution for light neutral resonances, limited now by the poor resolution on the dimuon opening angle. Finally, a faster read-out is needed for the present MS detectors, in order to cope with the higher expected interaction rates in Pb–Pb collisions for Run 3 [4].

## 3. Muon Spectrometer Upgrades for Run 3

In order to improve the resolution of the muon tracks in the vicinity of the interaction point, and consequentially to overcome the already mentioned limitations of the MS, a new silicon-based high spatial resolution Muon Forward Tracker (MFT) has been installed upstream from the front absorber [5]. For Run 3 ALICE aims at collecting 13 nb<sup>-1</sup> of Pb–Pb data, and to readout all Pb–Pb interactions up to the maximum LHC collision rate of 50 kHz (instantaneous luminosity  $L = 6 \times 10^{27}$  cm<sup>-1</sup> s<sup>-1</sup>). In order to do so, the readout electronics of the MID and MCH have been upgraded [7].

#### 3.1 Muon IDentification (MID) upgrade

Starting from Run 3, the ALICE experiment is running in continuous readout mode (i.e. without trigger) and the Muon Trigger has become a Muon IDentifier (MID).

MID consists of 72 Resistive Plate Chambers arranged in 2 stations of 2 planes each, equipped with orthogonal read-out strips (21k readout channels). The continuous readout mode required an upgrade of the readout electronics, which was completed during the LS2 [7]. Moreover, to cope with the increased counting rate and to reduce the RPC aging effects, the detectors will be operated at lower gain thanks to a new front-end electronics, called FEERIC ASIC [8], which includes a

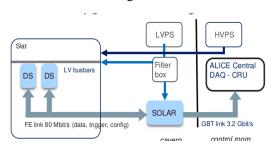
pre-amplification stage of the signal. One RPC in the ALICE cavern was already equipped with FEERIC cards during Run 2, and all the FEERIC cards are now under commissioning with first p-p collision data. This RPC showed similar efficiency and performances with respect to the other RPCs equipped with the old front-end cards. The new FEERIC allows one to set a working point at a lower HV value with respect to Run 2. The efficiency is higher than 97% in both the bending and non-bending plane, for different collision systems.

## 3.2 Muon CHambers (MCH) upgrade

The muon tracking chambers are based on Cathode Pad Chambers (CPC) and Cathode Strip Chambers (CSC) arranged in 10 planes with 1.1 million readout channels and a spatial resolution of  $\sim 100~\mu m$ . To cope with the higher collision rate in Run 3, the CPC and CSC detectors will have a new front-end electronics (FEE) and a new readout chain. The new FEE chip, called SAMPA, was developed jointly with the ALICE Time Projection Chamber upgrade project [7]. These new boards amplify, digitize, filter, and compress the signal. A picture of the board is shown in the left panel of Fig. 2. The data from Dual Sampa (DS) boards (each hosting two SAMPA) are sent through FE links implemented on printed circuit boards to a new concentrator board called SOLAR, via GBT link protocol [9]. The SOLAR board collects data from several DS through FE links and sends them to the new Common Readout Unit (CRU).

The full chain is schematized in the right panel of Fig. 2. It was successfully validated in a beam test in 2017 at the CERN SPS and all the components were installed during the LS2.





**Figure 2:** Left panel: DUAL SAMPA front-end electronics board for the MCH. Right panel: new MCH readout chain for Run 3.

## 3.3 Muon Forward Tracks and physics improvements for Run3

The MFT is placed at forward rapidity and it will improve vertexing and tracking capabilities in the pseudorapidity range  $2.5 < \eta < 3.6$ , matching extrapolated muon tracks reconstructed in the MCH downstream of the absorber with MFT tracks upstream from the absorber.

It is constituted by 936 ALPIDE Silicon pixel sensors (0.4 m<sup>2</sup>), based on Monolithic Active Pixel Sensors (MAPS), developed together with the new ALICE Inner Tracking System (ITS) [10]. The sensor size is  $15 \times 30 \text{ mm}^2$ , while the pixel one is  $27 \mu\text{m} \times 29 \mu\text{m}$ . The MFT has a spatial resolution better than 5  $\mu$ m and a cone structure formed by ten half disks positioned along the beam axis (as sketched in the left panel of Fig. 3). Each half-disk consists of structures called ladders, which host the ALPIDE chips (280 ladders of 2 to 5 sensors). It was installed in ALICE since January 2021. A picture taken during the installation phase is shown in the right panel of Fig. 3. It is now under commissioning with first pp collision data.

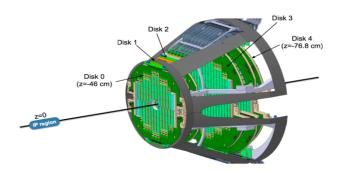




Figure 3: Left panel: schematic layout of the MFT. Right panel: MFT installation in the ALICE cavern.

The MFT will allow significant improvements and new measurements at forward rapidity concerning charmonium and open heavy flavor production, and low mass dimuons [5].

As a consequence of the improved resolution on the dimuon invariant mass, the MFT will improve the signal-to-background ratio by a factor of 5–6 with respect to the previous value in Run 2. This will allow for precise measurements of the J/ $\psi$  and will reduce the uncertainties on  $\psi(2S)$  at forward rapidity in pp, p-Pb and Pb-Pb collisions. Dissociation and recombination models for charmonia can be tested by comparing the nuclear modification factors ( $R_{AA}$ , defined as the ratio of the yield in Pb—Pb collisions and that in pp interactions scaled with the number of nucleon–nucleon collisions) of J/ $\psi$  and  $\psi(2S)$  down to zero  $p_T$ . Moreover precise measurement for the J/ $\psi$  elliptic flow  $(v_2)$ , which is the second coefficient of the Fourier expansion of the particle-momentum azimuthal-angle distribution, will also be possible. The separation between prompt and non-prompt  $J/\psi$  will be possible down to  $p_{\rm T}=0$  by measuring the pseudo-proper decay time associated to the secondary vertex. The separation is performed statistically by a simultaneous fit: the one on the invariant mass spectrum fixes the normalization of the background and the inclusive  $J/\psi$ , while the one on the pseudo-proper decay time separates the non-prompt from the prompt  $J/\psi$  component. This separation will give us access to beauty production and  $R_{AA}$  measurements down to zero  $p_T$  in central Pb-Pb collisions. Moreover it will serve as a useful tool to discriminate between different models of charmonium regeneration in the QGP [5]. Regarding low-mass dimuons, improving their measurement with the MFT is important since they can provide an important insight into the bulk properties and the evolution of the QCD matter formed in Pb-Pb collisions. The MFT will reduce the combinatorial background from the semi-muonic decays from kaons and pions and will improve the mass resolution, thanks to the precise measurement of the opening angle of muon pairs [5] [11].

## 4. Conclusions

During the LS2, MCH and MID have been upgraded with new front-end and readout electronics to cope with the higher interaction rates in Run 3. The SAMPA electronics for the MCH is a result of an R&D program developed in synergy with the TPC. Both the MCH and MID detectors are now under commissioning with first pp collision data. The installaiton of the MFT will significantly improve the muon physics program for Run 3 and Run 4 in the forward rapidity region. The ALPIDE chips used by the MFT (and ITS) are a result of an intense R&D program. The MFT has

been installed during the LS2, and is now under commissioning. All the components for the MS data readout chain have also successfully been tested and installed.

## References

- [1] ALICE Collaboration, The ALICE experiment at the CERN LHC, JINST 3, S08002 (2008).
- [2] J. P. Blaizot, Theory of the quark gluon plasma, volume 583. 2002.
- [3] ALICE dimuon forward spectrometer: Addendum to the Technical Design Report. Technical Design Report ALICE. CERN, Geneva (1999).
- [4] ALICE Collaboration, Letter of Intent for the Upgrade of the ALICE Experiment, CERN-LHCC-2012-012, LHCC-I-022, 2012.
- [5] ALICE Collaboration, Addendum of the Letter Of Intent for the Upgrade of the ALICE Experiment: The Muon Forward Tracker, CERN-LHCC-2013-014, LHCC-I-022-ADD-1, 2013.
- [6] ALICE Collaboration, "Addendum of the Letter of Intent for the upgrade of the ALICE experiment: The Muon Forward Tracker", CERN, CERN-LHCC-2013-014, LHCC-I-022-ADD-1, 2013, https://cds.cern.ch/record/1592659.
- [7] The ALICE Collaboration, Upgrade of the ALICE Read-out and Trigger System, CERN-LHCC-2013-019, July 2014.
- [8] Manen, Samuel and Dupieux, Pascal and Joly, Baptiste and Jouve, Frederic and Vandaele, Richard, FEERIC, a very-front-end ASIC for the ALICE muon trigger resistive plate chamber, IEEE Nuclear Science Symposium Conference Record, 2013, 10.1109/NSS-MIC.2013.6829539.
- [9] P. Moreira et al., "The GBT project", Topical Workshop on Electronics for Particle Physics, Paris, France, 21 25 Sep 2009, pp.342-346 (2009).
- [10] ALICE Collaboration, Upgrade of the ALICE Inner Tracking System, Tech. rep. CERN-LHCC-2013-024, ALICE-TDR-017, Geneva: CERN, Nov. 2013.
- [11] R. Rapp and J. Wambach, "Low mass dileptons at the CERN SPS: Evidence for chiral restoration?", Eur.Phys.J. A6, 415 (1999).