

Recent Results on Two-photon Physics at BABAR

V. P. Druzhinin*†

Budker Institute of Nuclear Physics, Novosibirsk, Russia E-mail: druzhinin@inp.nsk.su

Recent BABAR results on two-photon processes are presented. A high statistics study of the two-photon production of the charmonium states η_c and $\eta_c(2S)$ is performed. The mass and width of η_c and $\eta_c(2S)$ are measured; the ratio of the decay probabilities to $K_SK^+\pi^-$ and $K^+K^-\pi^+\pi^-\pi^0$ are determined. The latter mode is studied for the first time. The reactions $e^+e^- \to e^+e^-\gamma^*\gamma^* \to e^+e^-+$ pseudoscalar meson are studied in the single-tag mode for π^0 , η , η' , and η_c . From the measured differential cross sections the Q^2 dependencies of the photon-meson transition form factors are extracted. From these measurements we conclude that the pion distribution amplitude strongly differs from the distribution amplitudes of η and η' mesons.

35th International Conference of High Energy Physics - ICHEP2010, July 22-28, 2010 Paris, France

^{*}Speaker.

[†]On behalf of the BABAR Collaboration

1. Introduction

Two-photon production of a resonance R is studied at e^+e^- colliders in the process $e^+e^- \rightarrow e^+e^-R$. The electrons in this process are scattered predominantly at small angles. For the pseudoscalar meson production, the effect of strong interactions is described by only one form factor $F(q_1^2, q_2^2)$ depending on the squared momentum transfers to the electrons.

Two-photon processes are usually studied in so called no-tag mode with both final electrons undetected. In this case the virtual photons emitted by electrons are practically real, the momentum transfers squared are close to zero. In no-tag mode the meson-photon transition form factor at zero q^2 's and the meson two-photon width are measured.

In the single tag-mode one of the final electrons is detected. The corresponding virtual photon is highly off-shell. From the measurement of the cross section richer information is extracted: the dependence of the meson form factor on $Q^2 = -q_1^2$.

In this report we present results of no-tag and single-tag measurements performed with the BABAR detector at the PEP-II e^+e^- collider. The results are based on data with integrated luminosity of about 500 fb⁻¹ collected at the center-of-mass energy of 10.6 GeV.

No-tag two-photon events are selected by the requirement that the transverse momentum of detected hadron system is low. The single-tag events are selected with the detected and identified electron and with the fully reconstructed pseudoscalar meson, π^0 , η , η' , or η_c . It is required that the transverse momentum of the electron-plus-meson system be low and the missing mass in an event be close to zero.

2. Measurement of η_c and $\eta_c(2S)$ parameters in the no-tag mode

The $K_SK^{\pm}\pi^{\mp}$ mass spectrum for no-tag events is shown in Fig. 1(a). The η_c , J/ψ , and $\eta_c(2S)$ peaks are clearly seen over a non-resonant smooth background. The J/ψ 's are produced in the initial state radiation process $e^+e^- \to J/\psi\gamma$. An evidence for the $\chi_{c2} \to K_SK^{\pm}\pi^{\mp}$ decay is also seen in Fig. 1b. From the fit to the mass spectrum the following η_c parameters are determined [1]:

$$m = 2982.2 \pm 0.4 \pm 1.5 \text{ MeV}/c^2, \Gamma = 31.7 \pm 1.2 \pm 0.8 \text{ MeV},$$
 (2.1)

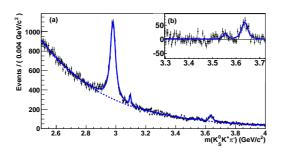
$$\Gamma(\eta_c \to \gamma \gamma) B(\eta_c \to K\bar{K}\pi) = 0.379 \pm 0.009 \pm 0.031 \text{ keV}.$$
 (2.2)

These are the most precise measurements of the η_c mass and width to date. The obtained value of $\Gamma(\eta_c \to \gamma\gamma)B(\eta_c \to K\bar{K}\pi)$ agrees with the CLEO measurement $0.407 \pm 0.022 \pm 0.028$ keV [2].

From the fit to the $K_SK^{\pm}\pi^{\mp}$ mass spectrum in the vicinity of the $\eta_c(2S)$ resonance the following values of the $\eta_c(2S)$ mass and width are obtained:

$$m = 3638.3 \pm 1.5 \pm 0.6 \text{ MeV/}c^2, \Gamma = 14.2 \pm 4.4 \pm 2.5 \text{ MeV}.$$
 (2.3)

These results are preliminary. They are in reasonable agreement with the previous BABAR measurements [3]: $m = 3630.8 \pm 3.4 \pm 1.0 \text{ MeV}/c^2$ and $\Gamma = 17.0 \pm 8.3 \pm 2.5 \text{ MeV}$, obtained using 88 fb⁻¹ data. The current PDG values for these parameters are $m = 3637 \pm 4 \text{ MeV}/c^2$ and $\Gamma = 14 \pm 7 \text{ MeV}$ [4]. The measured value of the $\eta_c(2S)$ width is also in good agreement with an estimation based on a quark model: $\Gamma(\eta_c(2S) \to gg) \approx \Gamma(\eta_c(1S) \to gg)\Gamma(\psi(2S) \to ee)/\Gamma(\psi(1S) \to ee) = 12.1 \pm 1.0 \text{ MeV}$.



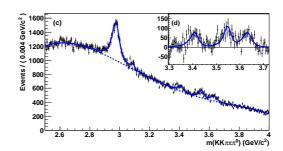


Figure 1: The $K_S K^{\pm} \pi^{\mp}$ (a) and $K^+ K^- \pi^+ \pi^- \pi^0$ (c) mass spectra. The solid line is the fit result. The dashed line represents non-resonant background. The plots (b) and (d) show background subtracted spectra for the mass range 3.3–3.7 GeV/ c^2 .

The mass spectrum for $K^+K^-\pi^+\pi^-\pi^0$ two-photon events is shown in Fig. 1(c). The signals from η_c , χ_{c0} , χ_{c2} , and $\eta_c(2S)$ are seen. This is a first observation of the $K^+K^-\pi^+\pi^-\pi^0$ decay for these resonances. The $\eta_c(2S)$ meson was previously observed in only $K_SK\pi$ decay mode. We have determined the ratios of the branching fractions into the two decay modes for η_c and $\eta_c(2S)$:

$$B(\eta_c \to K^+ K^- \pi^+ \pi^- \pi^0) / B(\eta_c \to K_S K^{\pm} \pi^{\mp}) = 1.42 \pm 0.06 \pm 0.26,$$
 (2.4)

$$B(\eta_c(2S) \to K^+K^-\pi^+\pi^-\pi^0)/B(\eta_c(2S) \to K_SK^{\pm}\pi^{\mp}) = 2.1 \pm 0.4 \pm 0.5.$$
 (2.5)

These results are preliminary.

3. Measurement of meson-photon transition form factors

In perturbative QCD, at large Q^2 , the meson-photon transition form factor can be represented as a convolution of a calculable amplitude for $\gamma\gamma^* \to q\bar{q}$ with a nonperturbative meson distribution amplitude (DA) [5]. The latter describes the transition of the meson into two quarks.

Due to the relatively large c-quark mass, the η_c form factor is rather insensitive to the shape of the η_c distribution amplitude. Its Q^2 dependence is expected to be described by a monopole function with a pole parameter $\Lambda \sim 10~{\rm GeV^2}$ [6]. This value is close to the VDM prediction: $\Lambda = m_{I/y_f}^2 = 9.6~{\rm GeV^2}$.

The BABAR data on the Q^2 dependence of the normalized $\gamma\gamma^* \to \eta_c$ transition form factor [1] is fitted well by a monopole function. The found pole parameter $\Lambda = 8.5 \pm 0.6 \pm 0.7 \; \text{GeV}^2$ is in agreement with both VDM and QCD predictions, and with the result of the lattice QCD calculation: $\Lambda = 8.4 \pm 0.4 \; \text{GeV}^2$ [7].

For light pseudoscalars, the form factor depends strongly on the shape of the meson DA. Experimental data can be used to test different DA models. The BABAR results [8] on the scaled (multiplied by Q^2) $\gamma\gamma^* \to \pi^0$ transition form factor is shown in Fig. 2(a) together with CLEO and CELLO data [9, 10]. The horizontal dashed line indicates the asymptotic limit for the scaled form factor ($Q^2F(Q^2) = \sqrt{2}f_{\pi} \approx 0.185$ GeV) predicted by pQCD [5]. The measured form factor exceeds the asymptotic limit at $Q^2 > 10$ GeV². This means that the pion DA is significantly wider than the asymptotic DA. In particular, a very wide, flat DA was proposed in Refs. [11, 12, 13] to describe the Q^2 dependence of the pion form factor observed by BABAR.

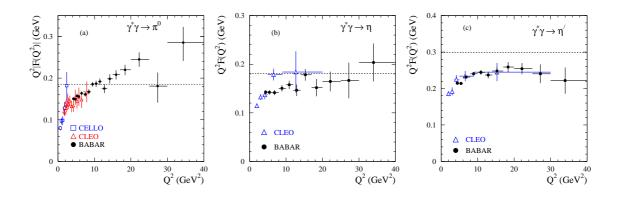


Figure 2: The scaled photon-meson transition form factors for π^0 (a), η (b), and η' (c) mesons. The dashed lines indicate the asymptotic limits for the scaled form factors.

The BABAR preliminary results on the scaled $\gamma\gamma^* \to \eta$ and η' transition form factors measured in the $e^+e^- \to e^+e^-\eta^{(\prime)}$ reactions are shown in Figs. 2(b) and (c) in comparison with previous CLEO measurements [10]. We significantly improve the precision and extend the Q^2 region for form factor measurements. For η' our results and CLEO measurements are in good agreement. For η the agreement is worse. The CLEO point at 7 GeV² lies higher than our data by about 3 sigmas. The dashed lines indicate the asymptotic limits for the scaled η and η' form factors calculated in Ref. [14]. It is seen that Q^2 dependencies of the form factors for η and η' differ from that for π^0 . We conclude that BABAR results on the meson-photon transition form factors for light pseudoscalars indicate that the pion DA is significantly wider than the DA's of η and η' mesons.

References

- [1] J. P. Lees et al. [The BABAR Collaboration], Phys. Rev. D 81, 052010 (2010).
- [2] D. M. Asner et al. [CLEO Collaboration], Phys. Rev. Lett. 92, 142001 (2004).
- [3] B. Aubert et al. [BABAR Collaboration], Phys. Rev. Lett. 92, 142002 (2004).
- [4] K. Nakamura et al. [Particle Data Group], J. Phys. G 37, 075021 (2010).
- [5] G. P. Lepage and S. J. Brodsky, Phys. Rev. D 22, 2157 (1980).
- [6] T. Feldmann and P. Kroll, Phys. Lett. B 413, 410 (1997).
- [7] J. J. Dudek and R. G. Edwards, Phys. Rev. Lett. 97, 172001 (2006).
- [8] B. Aubert et al. [The BABAR Collaboration], Phys. Rev. D 80, 052002 (2009).
- [9] H. J. Behrend et al. [CELLO Collaboration], Z. Phys. C 49, 401 (1991).
- [10] J. Gronberg et al. [CLEO Collaboration], Phys. Rev. D 57, 33 (1998).
- [11] A. E. Dorokhov, arXiv:0905.4577 [hep-ph].
- [12] A. V. Radyushkin, Phys. Rev. D 80, 094009 (2009).
- [13] M. V. Polyakov, JETP Lett. 90, 228 (2009).
- [14] T. Feldmann and P. Kroll, Phys. Rev. D 58, 057501 (1998).