

Confinement, Casimir scaling and phase transitions in G_2 gauge theories

Björn H. Wellegehausen*

Theoretisch-Physikalisches Institut, Friedrich-Schiller-Universität Jena E-mail: bjoern.wellegehausen@uni-jena.de

We present an efficient local hybrid Monte-Carlo algorithm to investigate G_2 gluodynamics with and without Higgs field in 3 and 4 dimensions. Additionally we implemented a modified version of the multi-level Lüscher-Weisz algorithm with exponential error reduction to measure expectation values of Wilson and Polyakov loops. In three dimensions we show that at intermediate scales the potential between static charges in the eight lowest-dimensional representations of G_2 scale with the eigenvalues of the quadratic Casimir operator. For the fundamental representations we detect string breaking for larger separations of the charges at precisely the scale predicted by the mass of the created pair of glue-lumps. In four dimensions we explored the phase diagram of the G_2 Gauge Higgs model showing that a line of first order confinement-deconfinement phase transitions connects G_2 and SU(3) gluodynamics and a line of second order phase transitions separates the two deconfinement phases.

The XXVIII International Symposium on Lattice Field Theory, Lattice2010 June 14-19, 2010 Villasimius, Italy

*Speaker.

1. Introduction

In $SU(N_c)$ gauge theories without matter fields (gluodynamics) or matter in the adjoint representation the action and measure are both invariant under *center transformations* while the trace of the Polyakov loop

$$P(\vec{x}) = \operatorname{tr} \mathscr{P}(\vec{x}), \quad \mathscr{P}(\vec{x}) = \frac{1}{N_c} \operatorname{tr} \left(\exp i \int_0^{\beta_T} A_0(\tau, \vec{x}) d\tau \right), \quad \beta_T = \frac{1}{T},$$
 (1.1)

transforms non-trivially and therefore serves as an order parameter for the *spontaneous breaking* of center symmetrie. On the other hand the expectation value of the Polyakov loop is related to the free energie of an infinitely heavy quark, $\langle P \rangle \propto \exp(-\beta_T F_q)$. At low tempertures gluons and quarks are confined in mesons and baryons and it needs an infinite amount of energy to free them, while at high temperatures confinement is lost and the energy becomes finite. Thus the Polyakov loop also serves as an order parameter for confinement and relates the breakdown of center symmetry to the confinement-deconfinement phase transition. In such gauge theories confinement is equivalent to the existence of an unbreakable string connecting a static quark anti-quark pair.

In contrast in QCD or gauge theories with fundamental matter fields the center symmetry is *explicitly broken* and the Polyakov loop ceases to be an order parameter. As a consequence the string can break due to dynamical light quark production and in this sense confinement is equivalent to the existence of a string only at *intermediate scales*. It is widely believed that confinement is a property of pure gauge theories and to clarify the relevance of center symmetry it suggests itself to study pure gauge theories whose gauge groups have a trivial center. The exceptional Lie group G_2 is the smallest simple Lie group with this property which is simply connected. In a pioneering work the group in Bern has been convincingly demonstrated that G_2 gluodynamics shows a first order finite temperature confinement-deconfinement phase transition [1, 2, 3]. As in QCD confinement refers to confinement at intermediate scales, where a Casimir scaling of string tensions has already been reported [4] and on large scales string breaking is expected to occur due to spontaneous gluon production [5] but so far not confirmed.

Additionally the gauge group SU(3) of strong interaction is a subgroup of G_2 and this observation has interesting consequences [2]. With a Higgs field in the fundamental 7-dimensional representation one can break the G_2 gauge symmetry to the SU(3) symmetry via the Higgs mechanism. When the Higgs field in the action

$$S[A,\phi] = \int d^4x \left(\frac{1}{4g^2} \operatorname{tr} F_{\mu\nu} F^{\mu\nu} + \frac{1}{2} (D_{\mu}\phi, D_{\mu}\phi) + V(\phi) \right), \tag{1.2}$$

picks up a vacuum expectation value v, the 8 gluons belonging to SU(3) remain massless and the additional 6 gauge bosons acquire a mass proportional to v. In the limit $v \to \infty$ they are removed from the spectrum such that G_2 Yang-Mills-Higgs (YMH) theory reduces to SU(3) Yang-Mills theory. Even more interesting, for intermediate and large values of v the G_2 YMH-theory mimics SU(3) gauge theory with dynamical 'scalar quarks'.

The present paper deals with G_2 gluodynamics in 3 dimensions and the G_2 Gauge Higgs model in 4 dimensions. The simulations are performed with an efficient and fast implementation of a local hybrid Monte-Carlo algorithm. Below we shall calculate the potentials at intermediate scales for

representation $\mathcal R$	[1,0]	[0, 1]	[2,0]	[1, 1]	[3,0]	[0, 2]	[4, 0]	[2, 1]
dimension $d_{\mathscr{R}}$	7	14	27	64	77	77′	182	189
Casimir eigenvalue $\mathscr{C}_{\mathscr{R}}$	12	24	28	42	48	60	72	64
Casimir ratio $\mathscr{C}'_{\mathscr{R}}$	1	2	7/3	3.5	4	5	6	16/3

Table 1: Representations of G_2 with corresponding dimension and Casimir values.

static charges in the 8 lowest representations. We show that in 3 dimensions the string tensions on intermediate scales are proportional to the second order Casimir of the representations and for widely separated charges in the two fundamental representations we see a flattening of the potential which signals the breaking of the connecting string. In 4 dimensions we investigate the phase diagram a the G_2 Gauge Higgs model and find a line of first order confinement-deconfinement phase transitions connecting G_2 and SU(3) gluodynamics and two deconfinement phases separated by a second order phase transition. Details on the used algorithms and results can be found in [6].

2. The group G_2

 G_2 is the smallest of the five exceptional simple Lie groups and it is also the smallest simply connected simple Lie group with a trivial center. It has dimension 14 and rank 2. The fundamental representations are the defining 7 dimensional representation and the adjoint 14 dimensional representation. It is a subgroup of SO(7) and the gauge group SU(3) of strong interaction is a subgroup of G_2 . The corresponding coset space is a sphere [7],

$$G_2/SU(3) \sim S^6,$$
 (2.1)

meaning that every element \mathcal{U} of G_2 can be factorized as

$$\mathscr{U} = \mathscr{S} \cdot \mathscr{V} \quad \text{with} \quad \mathscr{V} \in SU(3) \quad \text{and} \quad \mathscr{S} \in G_2/SU(3).$$
 (2.2)

This decomposition is used in our simulations to compute the exponential map of $\mathfrak{g}_2 \to G_2$ [6].

Any irreducible representation of G_2 is characterized by its highest weight vector μ which is a linear combination of the fundamental weights, $\mu = p\mu_{(1)} + q\mu_{(2)}$, with non-negative integer coefficients p,q called Dynkin labels. The dimension of an arbitrary irreducible representation $\mathcal{R} = [p,q]$ can be calculated with the help of Weyl's dimension formula and is given by

$$d_{\mathcal{R}} = \frac{1}{120}(1+p)(1+q)(2+p+q)(3+p+2q)(4+p+3q)(5+2p+3q). \tag{2.3}$$

Below we also use the physics-convention and denote a representation by its dimension. For example, the fundamental representations are [1,0] = 7 and [0,1] = 14. An irreducible representation of G_2 can also be characterized by the values of the two Casimir operators of degree 2 and 6. Below we shall need the values of the quadratic Casimir in a representation [p,q], given by

$$\mathscr{C}_{\mathscr{R}} \equiv \mathscr{C}_{p,q} = 2p^2 + 6q^2 + 6pq + 10p + 18q. \tag{2.4}$$

For an easy comparison we normalize these 'raw' Casimir values with respect to the defining representation by $\mathscr{C}'_{p,q} = \mathscr{C}_{p,q}/\mathscr{C}_{1,0}$. The normalized Casimir values for the eight non-trivial representations with smallest dimensions are given in Tab. 1.

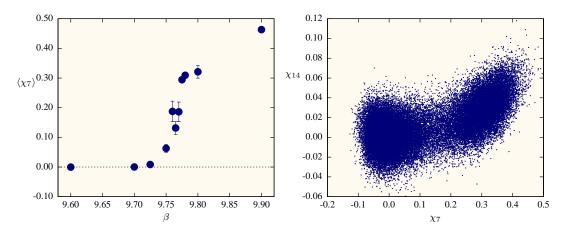


Figure 1: Left panel: Polyakov loop expectation values at the finite temperature confinement-deconfinement transition on a $16^3 \times 6$ lattice. Right panel: Tunneling of the Polyakov loop and the (finite volume) phase coexistence at the first order transition at $\beta_{crit} = 9.765$.

3. The confinement-deconfinement transition

In SU(3) the situation is described as follows: Quarks and anti-quarks transform under the fundamental representations 3 and $\bar{3}$ and their charges can only be screened by particles with non-vanishing 3-ality, especially *not by gluons*. So in the confining phase the static quark anti-quark potential is linearly rising up to arbitrary long distances. As a consequence the free energy of a single quark gets infinite and the Polyakov loop expectation value vanishes. Hence in gluodynamics the Polyakov loop serves as order parameter for the \mathbb{Z}_3 centre symmetry and for confinement.

In G_2 we recall the decomposition of tensor products into irreducible representations,

$$(7) \otimes (7) = (1) \oplus \cdots,$$

$$(7) \otimes (7) \otimes (7) = (1) \oplus \cdots$$
(3.1)

The quarks in G_2 transform under the 7-dimensional fundamental representation, gluons under the 14-dimensional fundamental representation. Similarly as in SU(3) two or three quarks can build a colour singlet. Additionally three centre-blind dynamical gluons can screen the colour charge of a single quark,

$$(7) \otimes (14) \otimes (14) \otimes (14) = (1) \oplus \cdots. \tag{3.2}$$

Thus the flux tube between two static quarks can break due to gluon production and the Polyakov loop does not vanish even in the confining phase. This shows that the Polyakov loop can at best be an approximate order parameter which changes rapidly at the phase transition and is small (but non-zero) in the confining phase. To characterise confinement we can no longer refer to a non-vanishing asymptotic string tension and vanishing Polyakov loop. Instead we define confinement as the absence of free colour charges in the physical spectrum. In the confining phase the static quark anti-quark potential rises linearly only at intermediate scales. Nevertheless we see a clear signal in the Polyakov loop and its distribution in the fundamental domain of G_2 at the confinement-deconfinement transition (Fig. 1).

4. Algorithmic considerations

4.1 Local hybrid Monte-Carlo

The corresponding lattice action for the G_2 Yang-Mills-Higgs theory (1.2) reads

$$S_{\text{YMH}}[\mathscr{U}, \Phi] = \beta \sum_{\square} \left(1 - \frac{1}{7} \operatorname{tr} \operatorname{Re} \mathscr{U}_{\square} \right) - \kappa \sum_{x\mu} \Phi_{x+\hat{\mu}} \mathscr{U}_{x,\mu} \Phi_{x}, \qquad \Phi_{x} \cdot \Phi_{x} = 1, \tag{4.1}$$

where Φ is a seven component normalized real scalar field. Although there exists a heat-bath Monte-Carlo algorithm for G_2 gluodynamics [3] we present a (local) HMC algorithm based on [8] for several good reasons: The formulation is given entirely in terms of Lie group and Lie algebra elements and there is no need to back-project onto G_2 , the autocorrelation time can be controlled (in certain ranges) by the integration time in the molecular dynamics part of the HMC algorithm and the inclusion of a (normalized) Higgs field is straightforward and does not suffer from a low Metropolis acceptance rate (even for large hopping parameters). The LHMC algorithm has been essential for obtaining the results in the present work. Since we developed the first implementation for G_2 it is useful to explain the technical details for this exceptional group. As any (L)HMC algorithm for gauge theories it is based on a fictitious dynamics for the link-variables on the gauge group manifold. The "free evolution" on a semisimple group is the Riemannian geodesic motion with respect to the Cartan-Killing metric

$$ds_G^2 = \kappa \operatorname{tr} \left(d \mathcal{U} \mathcal{U}^{-1} \otimes d \mathcal{U} \mathcal{U}^{-1} \right).$$

Without interaction the scalar field Φ is randomly distributed on the unit sphere and we set

$$\Phi_x = \mathscr{O}_x \Phi_0 \quad \text{with} \quad \mathscr{O}_x \in SO(7)$$
(4.2)

and constant Φ_0 . In the (L)HMC-dynamics the interaction term is given by the Yang-Mills-Higgs action (4.1) of the underlying lattice gauge theory and in terms of the (\mathcal{U} , \mathcal{O})-variables we choose as Lagrangian for the HMC-dynamics

$$L = -\frac{1}{2} \sum_{x,\mu} \operatorname{tr} \left(\dot{\mathcal{U}}_{x,\mu} \mathcal{U}_{x,\mu}^{-1} \right)^2 - \frac{1}{2} \sum_{x} \operatorname{tr} \left(\dot{\mathcal{O}}_x \mathcal{O}_x^{-1} \right)^2 - S_{\text{YMH}} [\mathcal{U}, \mathcal{O}], \tag{4.3}$$

where dot denotes the derivative with respect to the HMC time parameter τ . The Lie algebra valued fictitious momenta conjugated to the link variable $\mathcal{U}_{x,\mu}$ and site variable \mathcal{O}_x are given by

$$\mathfrak{P}_{x,\mu} = \frac{\partial L}{\partial \left(\dot{\mathscr{U}}_{x,\mu} \mathscr{U}_{x,\mu}^{-1}\right)} = -\dot{\mathscr{U}}_{x,\mu} \mathscr{U}_{x,\mu}^{-1} \quad , \quad \mathfrak{P}_x = \frac{\partial L}{\partial \left(\dot{\mathscr{O}}_x \mathscr{O}_x^{-1}\right)} = -\dot{\mathscr{O}}_x \mathscr{O}_x^{-1}. \tag{4.4}$$

The Legendre transform yields the following pseudo-Hamiltonian

$$H = -\frac{1}{2} \sum_{x,\mu} \operatorname{tr} \mathfrak{P}_{x,\mu}^2 - \frac{1}{2} \sum_{x} \operatorname{tr} \mathfrak{P}_x^2 + S_{\text{YMH}}[\mathscr{U}, \mathscr{O}]. \tag{4.5}$$

The equations of motion for the momenta are obtained by varying the Hamiltonian. The variation of $S_{YM}[\mathcal{U}, \mathcal{O}]$ with respect to a fixed link variable $\mathcal{U}_{x,\mu}$ yields the staple variable $R_{x,\mu}$, the sum

of triple products of elementary link variables closing to a plaquette with the chosen link variable. Setting

$$\delta \mathfrak{P}_{x,\mu} = \dot{\mathfrak{P}}_{x,\mu} d\tau \quad , \quad \delta \mathscr{U}_{x,\mu} = \dot{\mathscr{U}}_{x,\mu} d\tau = -\mathfrak{P}_{x,\mu} \mathscr{U}_{x,\mu} d\tau \tag{4.6}$$

with similar expressions for the momentum and field variables $\delta \mathfrak{P}_x$ and $\delta \mathscr{O}_x$ in the Higgs sector, one finds for the variation of the HMC-Hamiltonian

$$\delta H = -\sum_{x,\mu} \operatorname{tr} \mathfrak{P}_{x,\mu} \left\{ \dot{\mathfrak{P}}_{x,\mu} - F_{x,\mu} \right\} - \sum_{x} \operatorname{tr} \mathfrak{P}_{x} \left\{ \dot{\mathfrak{P}}_{x} - F_{x} \right\}$$
(4.7)

with the following forces in the gauge- and Higgs sectors

$$F_{x,\mu} = \frac{\beta}{14} \left(\mathscr{U}_{x,\mu} R_{x,\mu} - R_{x,\mu}^{\dagger} \mathscr{U}_{x,\mu}^{\dagger} \right) + \kappa (\mathscr{U}_{x,\mu} \phi_x) \phi_{x+\mu}^T, \quad F_x = \kappa \phi_x \left(\sum_{y:x} \mathscr{U}_{x,y} \phi_y \right)^T, \tag{4.8}$$

where the last sum extends over all nearest neighbors y of x and U_{xy} denotes the parallel transporter from y to x. The variational principle implies that the projection of the terms between curly brackets in (4.7) onto the Lie algebras \mathfrak{g}_2 and $\mathfrak{so}(7)$ vanish. Hence choosing a trace-orthonormal basis $\{T_a\}$ of \mathfrak{g}_2 and $\{\tilde{T}_b\}$ of $\mathfrak{so}(7)$ the LHMC-equations read

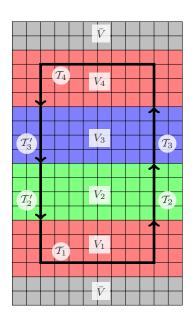
$$\hat{\mathcal{U}}_{x,\mu} = -\mathfrak{P}_{x,\mu} \mathcal{U}_{x,\mu}, \qquad \dot{\mathfrak{P}}_{x,\mu} = \sum_{a} \operatorname{tr} \left(F_{x,\mu} T_{a} \right) T_{a} \quad \text{and}
\dot{\mathcal{O}}_{x} = -\mathfrak{P}_{x} \mathcal{O}_{x}, \qquad \dot{\mathfrak{P}}_{x} = \sum_{b} \operatorname{tr} \left(F_{x} \tilde{T}_{b} \right) \tilde{T}_{b} \quad .$$
(4.9)

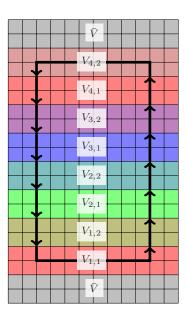
The involved exponential maps are given by relatively simple analytical expressions [6] and a large step size (Leap frog second order integrator with $\delta \tau = 0.25$, $N_t = 3$ in most of our simulations) allows for a fast and efficient implementation of the algorithm.

4.2 Exponential error reduction for Wilson loops

In the confining phase the rectangular Wilson loop scales as $W(L,T) \propto \exp(-\sigma L \cdot T)$. In order to estimate the string tension σ we probe areas LT ranging from 0 up to 100 and thus W will vary by approximately 40 orders of magnitude. A brute force approach where statistical errors for the expectation value of Wilson or Polyakov loops decrease with the inverse square root of the number of statistically independent configurations by just increasing the number of generated configurations will miserably fail. Thus to obtain accurate and reliable numbers for the static potential and to detect string breaking we implemented the multi-step Lüscher-Weisz algorithm with exponential error reduction for the time transporters of the Wilson loops [9]. With this method the absolute errors of Wilson lines decrease exponentially with the temporal extent T of the line. This is achieved by subdividing the lattice into n_t sublattices V_1, \ldots, V_{n_t} containing the Wilson loop and separated by time slices plus the remaining sublattice, denoted by \bar{V} , see Fig. 2 (left panel). At the first level in a two-level algorithm the time extent of each sublattice V_n is 4 such that n_t is the smallest natural number with $4n_t \ge T + 2$. In Fig. 2 (left panel) T = 14 and the lattice is split into four sublattices V_1, V_2, V_3, V_4 containing the Wilson loop plus the complement \bar{V} . The Wilson loop is the product of parallel transporters $W = \mathcal{T}_2 \mathcal{T}_3 \mathcal{T}_4 \mathcal{T}_3 \mathcal{T}_2 \mathcal{T}_1$. If a sublattice V_n contains only one connected piece of the Wilson loop (as V_1 and V_4 do) then one needs to calculate the sublattice expectation value

$$\langle \mathcal{T}_n \rangle_n = \frac{1}{Z_n} \int_{\text{sublattice n}} \mathcal{D} \mathcal{U} \, \mathcal{T}_n e^{-S},$$
 (4.10)





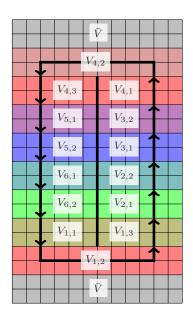


Figure 2: (Color online) Iterative slicing (from left to right) of lattice and Wilson loop during the multi-level algorithm.

if V_n contains two connected pieces (as V_2 and V_3) then one needs to calculate $\langle \mathscr{T}_n \otimes \mathscr{T}'_n \rangle_n$. The updates in each sublattice are done with fixed link variables on the time-slices bounding the sublattice. Calculating the expectation value of the full Wilson loop reduces to averaging over the links in the $n_t + 1$ time slices,

$$\langle W \rangle = \left\langle \mathscr{C} \left(\langle \mathscr{T}_1 \rangle_1 \langle \mathscr{T}_2 \otimes \mathscr{T}_2' \rangle_2 \cdots \langle \mathscr{T}_{n_{t-1}} \otimes \mathscr{T}_{n_{t-1}}' \rangle_{n_t - 1} \langle \mathscr{T}_{n_t} \rangle_{n_t} \right) \right\rangle_{\text{boundaries}}.$$
 (4.11)

Here $\mathscr C$ is that particular contraction of indices that leads to the trace of the Wilson loop. In a two-level algorithm each sublattice V_n is further divided into two sublattices $V_{n,1}$ and $V_{n,2}$, see Fig. 2 (middle panel), and the sublattice updates are done on the small sublattices $V_{n,k}$ with fixed link variables on the time slices separating the sublattices $V_{n,k}$. This way one finds two levels of nested averages. Iterating this procedure gives the *multi-level algorithm*. Since the dimensions $d_{\mathscr R}$ grow rapidly with the Dynkin labels [p,q] – for example, below we shall verify Casimir scaling for charges in the 189 dimensional representation [2,1] – it is difficult to store the many expectation values of tensor products of parallel transporters. Thus we implemented a slight modification of the Lüscher-Weisz algorithm where the lattice is further split by spatially slicing along a hyperplane orthogonal to the plane defined by the Wilson loop, see Fig. 2 (right panel).

In the present work we use a two-level algorithm with time slices of length 4 on the first and length 2 on the second level to calculate $\langle W \rangle$ for Wilson loops (and hence transporters \mathcal{T}_n) of varying sizes and in different representations and a three-level algorithm with times lices 8,4 and 2 for Polyakov loops. To avoid the storage of tensor products of large representations we implemented the modified algorithm as explained above.

5. String tension and Casimir scaling in G_2 gluodynamics

The static inter-quark potential is linearly rising on intermediate distances and the corresponding

string tension will depend on the representation of the static charges. We expect to find *Casimir scaling* where the string tensions for different representations \mathcal{R} and \mathcal{R}' scale according to

$$\frac{\sigma_{\mathscr{R}}}{c_{\mathscr{R}}} = \frac{\sigma_{\mathscr{R}'}}{c_{\mathscr{R}'}} \tag{5.1}$$

with quadratic Casimir $c_{\mathcal{R}}$. Although all string tensions will vanish at asymptotic scales it is still possible to check for Casimir scaling at intermediate scales where the linearity of the inter-quark potential is nearly fulfilled. Up to these scales we can parametrize the potential with

$$V_{\mathscr{R}}(R) = \gamma_{\mathscr{R}} - \frac{\alpha_{\mathscr{R}}}{R} + \sigma_{\mathscr{R}}R. \tag{5.2}$$

To extract the static quark anti-quark potential two different methods are available. The first makes use of the behavior of rectangular Wilson loops in representation \mathcal{R} for large T,

$$\langle W_{\mathscr{R}}(R,T)\rangle = \exp(\kappa_{\mathscr{R}}(R) - V_{\mathscr{R}}(R)T). \tag{5.3}$$

The potential can be extracted from the ratio of two Wilson loops with different time extent according to

$$V_{\mathscr{R}}(R) = \frac{1}{\tau} \ln \frac{\langle W_{\mathscr{R}}(R,T) \rangle}{\langle W_{\mathscr{R}}(R,T+\tau) \rangle}.$$
 (5.4)

We calculated the expectation values of Wilson loops with the two-level Lüscher-Weisz algorithm and fitted the right hand side of (5.4) with the potential $V_{\mathcal{R}}(R)$ in (5.2). The fitting has been done for external charges separated by one lattice unit up to separations R with acceptable signal to noise ratios. From the fits we extracted the constants $\gamma_{\mathcal{R}}$, $\alpha_{\mathcal{R}}$ and $\sigma_{\mathcal{R}}$ entering the static potential. For an easier comparison of the numerical results on lattices of different size and for different values of β we subtracted the constant contribution to the potentials and plotted

$$\tilde{V}_{\mathcal{R}}(R) = V_{\mathcal{R}}(R) - \gamma_{\mathcal{R}} \tag{5.5}$$

in the figures. The statistical errors are determined with the Jackknife method. In addition we determined the *local string tension*

$$\sigma_{\text{loc},\mathscr{R}}\left(R + \frac{\rho}{2}\right) = \frac{V_{\mathscr{R}}(R + \rho) - V_{\mathscr{R}}(R)}{\rho},\tag{5.6}$$

given by the Creutz ratio

$$\sigma_{\text{loc},\mathscr{R}}\left(R + \frac{\rho}{2}\right) = \frac{\alpha_{\mathscr{R}}}{R(R+\rho)} + \sigma_{\mathscr{R}} = \frac{1}{\tau\rho} \ln \frac{\langle W_{\mathscr{R}}(R+\rho,T) \rangle \langle W_{\mathscr{R}}(R,T+\tau) \rangle}{\langle W_{\mathscr{R}}(R+\rho,T+\tau) \rangle \langle W_{\mathscr{R}}(R,T) \rangle}.$$
 (5.7)

The second method to calculate the string tensions uses correlators of two Polyakov loops,

$$V_{\mathscr{R}}(R) = -\frac{1}{\beta_T} \ln \langle P_{\mathscr{R}}(0) P_{\mathscr{R}}(R) \rangle. \tag{5.8}$$

The correlators are calculated with the three-level Lüscher-Weisz algorithm and are fitted with the static potential $V_{\mathscr{R}}(R)$ with fit parameters $\gamma_{\mathscr{R}}$, $\alpha_{\mathscr{R}}$ and $\sigma_{\mathscr{R}}$. Now the local string tension takes the form

$$\sigma_{\text{loc},\mathscr{R}}\left(R + \frac{\rho}{2}\right) = -\frac{1}{\beta_T \rho} \ln \frac{\langle P_{\mathscr{R}}(0) P_{\mathscr{R}}(R + \rho) \rangle}{\langle P_{\mathscr{R}}(0) P_{\mathscr{R}}(R) \rangle}.$$
 (5.9)

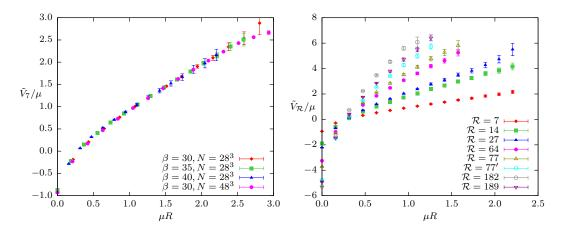


Figure 3: (Color online) *Left panel:* Continuum scaling of the fundamental potential. *Right panel:* Unscaled potential with $\beta = 40$ on a 28^3 lattice for different representations.

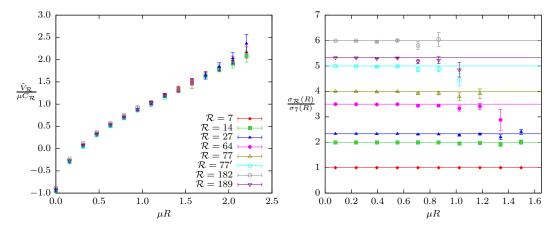


Figure 4: (Color online) Left panel: Scaled potential with $\beta = 40$ on a 28^3 lattice. Right panel: Ratio of the local string tension with $\beta = 40$ scaled on a 28^3 lattice for the eight smallest representations.

5.1 Casimir scaling in 3 dimensions

Most LHMC simulations are performed on a 28^3 lattice with Wilson loops of time extent T=12. To extract the static potentials from the ratio of Wilson loops in (5.4) we chose $\tau=2$. To check for scaling we plotted the potentials in 'physical' units, V/μ , with mass scale set by the string tension in the 7 representation,

$$\mu = \sqrt{\sigma_7},\tag{5.10}$$

as function of μR in Fig. 3 (Left panel). We observe that the potentials for the three values of β are the same within error bars. In addition they agree with the potential (in physical units) extracted from the Polyakov loop on a much larger 48^3 lattice.

In Fig. 3 (Right panel) we plotted the values for the eight potentials V_7, \ldots, V_{189} (with statistical errors) measured in 'physical units' μ defined in (5.10). The distance of the charges is measured in the same system of units. The linear rise at intermediate scales is clearly visible, even for charges in the 189 dimensional representation.

Fig. 4 (Left panel) contains the same data points rescaled with the quadratic Casimirs of the corresponding representations. The eight rescaled potentials fall on top of each other within error bars. This implies that the *full potentials* for short and intermediate separations of the static charges show Casimir scaling.

To further check for Casimir scaling we calculated the *local string tensions* with $\rho = 1$ for all R between 1 and 10. The horizontal lines in Fig. 4 (Right panel) are the values predicted by the Casimir scaling hypothesis. Clearly we see no sign of Casimir scaling violation on a 28^3 lattice near the continuum at $\beta = 40$. Of course, for widely separated charges in higher dimensional representations the error bars are not negligible even for an algorithm with exponential error reduction.

5.2 String breaking and glue-lumps in 3 dimensions

To observe the breaking of strings connecting static charges at intermediate scales when one further increases the separation of the charges we performed high statistics LHMC simulations on a 48^3 lattice with $\beta = 30$. We calculated expectation values of Wilson loops and products of Polyakov loops for charges in the two fundamental representations of G_2 . When a string breaks then each static charge in the representation \mathcal{R} at the end of the string is screened by $N(\mathcal{R})$ gluons to form a color blind glue-lump. We expect that the dominant decay channel for an over-stretched string is string \rightarrow gluelump + gluelump. For a string to decay the energy stored in the string must be sufficient to produce two glue-lumps. According to (3.2) it requires at least 3 gluons to screen a static charge in the 7 representation, one gluon to screen a charge in the 14 representation and two gluons to screen a charge in the 27 representation. We shall calculate the separations of the charges where string breaking sets in and the masses of the produced glue-lumps. The mass of such a quark-gluon bound state can be obtained from the correlation function according to

$$\exp\left(-m_{\mathscr{R}}T\right) \propto C_{\mathscr{R}}(T) = \left\langle \left(\bigotimes_{n=1}^{N(\mathscr{R})} F_{\mu\nu}(y)\right) \middle| \underset{\mathscr{R},a}{\mathscr{R}} (\mathscr{U}_{yx})_{ab} \left(\bigotimes_{n=1}^{N(\mathscr{R})} F_{\mu\nu}(x)\right) \middle| \underset{\mathscr{R},b}{\rangle},$$
(5.11)

where $\mathscr{R}(\mathscr{U}_{yx})$ is the temporal parallel transporter in the representation \mathscr{R} from x to y of length T. It represents the static sources in the representation \mathscr{R} . The vertical line means projection of the tensor product onto that linear subspace on which the irreducible representation \mathscr{R} acts,

$$(14 \otimes 14 \otimes \dots \otimes 14) = \mathcal{R} \oplus \dots \tag{5.12}$$

For example, for charges in the 14 representation the projection is simply

$$F_{\mu\nu}(x)\Big|_{14\ a} = F_{\mu\nu}^{a}(x), \quad \text{where} \quad F_{\mu\nu}^{a}T^{a} = F_{\mu\nu}.$$
 (5.13)

For charges in the 7 representation we must project the reducible representation $14 \otimes 14 \otimes 14$ onto the irreducible representation 7. Using the embedding of G_2 into SO(7) representations one shows that this projection can be done with the help of the totally antisymmetric ε -tensor with 7 indices,

$$F_{\mu\nu}(x) \otimes F_{\mu\nu}(x) \otimes F_{\mu\nu}(x) \Big|_{7,a} \simeq F_{\mu\nu}^p(x) F_{\mu\nu}^q(x) F_{\mu\nu}^r(x) \varepsilon_{abcdefg} T_{bc}^p T_{de}^q T_{fg}^r. \tag{5.14}$$

Fig. 5 (Left panel) shows the logarithm of the glue-lump correlator (5.11) as function of the separation of the two lumps for static charges in the fundamental representations 7 and 14. The linear

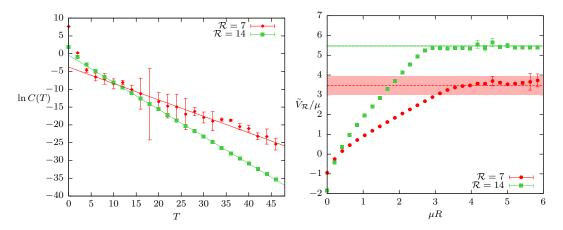


Figure 5: (Color online) *Left panel:* Glue-lump correlator (lattice size 48^3 , $\beta = 30$). *Right panel:* Potential for both fundamental representations at $\beta = 30$ and corresponding glue-lump mass

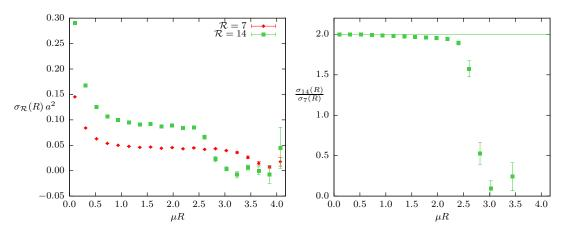


Figure 6: (Color online) *Left panel:* Local string tension (48³ lattice, $\beta = 30$). *Right panel:* Casimir scaling of local string tension (48³ lattice, $\beta = 30$).

fits to the data yield the glue-lump masses

$$m_7 a = 0.46(4), \quad m_{14} a = 0.761(3).$$
 (5.15)

Thus we expect that the subtracted static potentials approach the asymptotic values

$$\tilde{V}_{\mathscr{R}} \longrightarrow 2m_{\mathscr{R}} - \gamma_{\mathscr{R}}.$$
 (5.16)

With the fit-values $\gamma_7 a = 0.197(1)$ and $\gamma_{14} a = 0.381(2)$ we find

$$\tilde{V}_7/\mu \longrightarrow 3.47$$
 , $\tilde{V}_{14}/\mu \longrightarrow 5.47$. (5.17)

Fig. 5 (Right panel) shows the rescaled potentials for charges in the fundamental representations together with the asymptotic values (5.17) extracted from the glue-lump correlators. At fixed coupling $\beta = 30$ both potentials flatten exactly at separations of the charges where the energy stored in the flux tube is twice the glue-lump energy.

Fig. 6 shows the local string tensions in the two fundamental representations and their ratio. Although more gluons (three instead of one) are involved we see clearly that the string connecting charges in the adjoint representation breaks earlier than the string connecting charges in the defining representation.

6. 4-dimensional Gauge-Higgs model

The lattice action (4.1) depends on the inverse gauge coupling β and the hopping parameter κ which is proportional to the vacuum expectation value of the Higgs field. For $\beta \to \infty$ the gauge bosons decouple and the theory reduces to an SO(7)-invariant nonlinear σ -model which shows spontaneous symmetry breaking down to SO(6) at some critical value κ_c . The phase transition is of second order.

For $\kappa \to \infty$ the factor $\mathscr S$ in the decomposition (2.2) is frozen and we end up with an SU(3) gauge theory for the factor $\mathscr U$ which shows a weak first order deconfinment transition. With respect to the unbroken subgroup SU(3) the fundamental representations (7) and (14) branch into the following irreducible SU(3)-representations:

$$(7) \longrightarrow (3) \oplus (\bar{3}) \oplus (1)$$

$$(14) \longrightarrow (8) \oplus (3) \oplus (\bar{3}).$$

$$(6.1)$$

The Higgs field branches into a scalar quark, scalar anti-quark and singlet with respect to SU(3). Similarly, a G_2 -gluon branches into a massless SU(3)-gluon and additional gauge bosons with respect to SU(3). The latter eat up the the non-singlet scalar fields such that the spectrum in the broken phase consists of 8 massless gluons, 6 massive gauge bosons and one massive Higgs particle. If κ is lowered, in addition to the 8 gluons of SU(3), the 6 additional gauge bosons of G_2 with decreasing mass begin to participate in the dynamics. Similarly as dynamical quarks and anit-quarks in QCD, they transform in the representations (3) and ($\bar{3}$) of SU(3) and thus explicitly break the \mathbb{Z}_3 center symmetry. As in QCD they are expected to weaken the deconfinement phase transition. Thus it has been conjectured in [3] that there may exist a critical endpoint where the deconfinement transition disappears. For $\kappa = 0$ we recover G_2 gluodynamics with a first order deconfinement phase transition.

We measure the Polyakov loop as an (approximate) order parameter for confinement and investigate the corresponding critical curve in the β - κ plane. For large κ the confinement phase in SU(3) is characterised by $\langle \chi_7 \rangle = 1$. If in the deconfinement phase the \mathbb{Z}_3 centre symmetry of the remaining SU(3) is broken then the ambiguity of measuring $\langle \chi_7 \rangle$ is fixed by choosing the Polyakov loop that points into the 1-direction of SU(3). Technically this is achieved by taking $\langle \chi_7 \rangle \to 3 - 2 \langle \chi_7 \rangle$. The results are shown in Fig. 7 (Left panel). We observe that on the small lattice the Polyakov loop jumps along a continuous line connecting the deconfinement transitions of pure G_2 and pure SU(3) gluodynamics. This points to a continuous line of deconfinement transitions all the way from $\kappa = 0$ to $\kappa = \infty$. To see whether this is indeed the case we performed high-precision simulations on larger lattices. A careful analyses of histograms and suszeptibilies for Polyakov loops and the Higgs part of the action confirm the results on the small lattice. Unfortunately a rather small region in parameter space is left where we cannot resolve the order of the

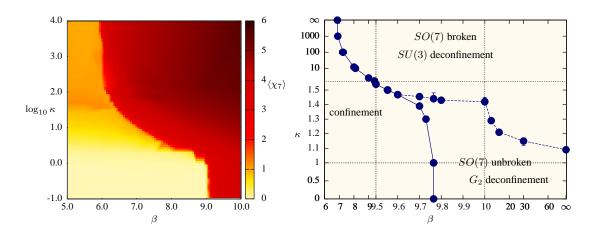


Figure 7: Left panel: Phase diagram of the Gauge-Higgs model in terms of the Polyakov loop expectation value $\langle \chi_7 \rangle$ on a $12^3 \times 2$ lattice. Right panel: Phase diagram of the Gauge-Higgs model on a lattice with 6 links in temporal direction (mainly computed on a $16^3 \times 6$ lattice). Note the different scales in the separate regions of the diagram. First and second order (or crossover) transitions are marked with a continuous and dashed line (to guide the eye), respectively.

transition. In this small region there could exist a crossover from the confining to the deconfining phase.

On a larger $(16^3 \times 6)$ lattice we calculate also the full phase diagram including the Higgs $SO(7) \to SO(6)$ transition (Fig. 7, Right panel). Phase transitions are obtained by observing susceptibility peaks in the Polyakov loop and the Higgs part of the action. We also investigate the order of the confinement-deconfinement transition using the histogram method for the Polyakov loops. For the order of the Higgs transition line we consider the finite size scaling of $\partial_{\kappa}^{n} \langle V^{-1} \sum_{x,\mu} \Phi_{x+\hat{\mu}} U_{x,\mu} \Phi_{x} \rangle$ (n=1,2) for lattices up to $20^3 \times 6$. With the data obtained so far the point where the second order $SO(7) \to SO(6)$ transition may turn into a crossover cannot be determined reliably. If the triple point exists then an extrapolation to the point where the confining phase meets both deconfining phases leads to the couplings $\beta_{\text{trip}} = 9.62(1)$ and $\kappa_{\text{trip}} = 1.455(5)$.

7. Conclusions

In the present work we implemented an efficient and fast LHMC algorithm to simulate G_2 gauge theory in three and four dimensions. In addition we implemented a slightly modified Lüscher-Weisz multi-step algorithm with exponential error reduction to measure the static potentials for charges in various G_2 representations. The accurate results in 3 dimensions show that the static potentials show Casimir scaling on intermediate scales within a few percent statistical errors. Thus we conclude that in 3 dimensional G_2 gluodynamics the Casimir scaling violations of the string tensions are small for all charges in the representations with dimensions 7,14,27,64,77,77',182 and 189.

For larger separations we detect string breaking in the two fundamental representations exactly at the expected scale where the energy stored in the flux tube is sufficient to create two glue-lumps. To confirm this expectation we calculated masses of glue-lumps associated with static charges in

the fundamental representations. Here, close to the string breaking distance, systematic Casimir scaling violations show up (for a more detailed discussion see [6]).

In 4 dimensions we explored the full phase diagram of the G_2 Gauge Higgs model. We found a line of first order phase transitions connecting G_2 and SU(3) gluodynamics and a line of second order phase transitions separating the G_2 deconfinement phase from the SU(3) deconfinement phase. Unfortunately we cannot exclude the existance of a small crossover region near the would-be tripel point of the system. Details on the G_2 Gauge Higgs model will be published in a follow up paper.

Acknowledgments

The author thanks Andreas Wipf and Christian Wozar for collaboration and support. Helpful discussions with Philippe de Forcrand, Christof Gattringer, Kurt Langfeld, Uwe-Jens Wiese and Stefan Olejnik are gratefully acknowledged. This work has been supported by the DFG under GRK 1523.

References

- [1] K. Holland, M. Pepe and U. J. Wiese, *The deconfinement phase transition of Sp*(2) and Sp(3) *Yang-Mills theories in* 2+1 *and* 3+1 *dimensions*, Nucl. Phys. **B694** (2004) 35.
- [2] K. Holland, P. Minkowski, M. Pepe and U. J. Wiese, *Exceptional confinement in G*(2) gauge theory, Nucl. Phys. **B668** (2003) 207.
- [3] M. Pepe and U. J. Wiese, *Exceptional Deconfinement in G(2) Gauge Theory*, Nucl. Phys. **B768** (2007) 21.
- [4] L. Liptak and S. Olejnik, *Casimir scaling in G*(2) *lattice gauge theory*, Phys. Rev. **D78** (2008) 074501.
- [5] J. Greensite, The confinement problem in lattice gauge theory, Prog. Part. Nucl. Phys. 51 (2003) 1.
- [6] B. Wellegehausen, A. Wipf and C. Wozar, *Casimir Scaling and String Breaking in G*(2) *Gluodynamics*, CITATION = HEP-LAT/1006.2305
- [7] A. J. Macfarlane, *The sphere S*(6) *viewed as a G*(2)/*SU*(3) *coset space*, Int. J. Mod. Phys. **A17** (2002) 2595.
- [8] P. Marenzoni, L. Pugnetti and P. Rossi, *Measure Of Autocorrelation Times Of Local Hybrid Monte Carlo Algorithm For Lattice QCD*, Phys. Lett. **B 315** (1993) 152.
- [9] M. Luescher and P. Weisz, *Locality and exponential error reduction in numerical lattice gauge theory*, JHEP **0109** (2001) 010.