

# Lattice artefacts in the Schrödinger Functional coupling for strongly interacting theories

#### Stefan Sint and Pol Vilaseca\*

School of Mathematics, Trinity College Dublin, Dublin 2, Ireland E-mail: sint@maths.tcd.ie, pol@maths.tcd.ie

Models of Dynamical Electroweak Symmetry Breaking are expected to display a quasi-conformal scaling behaviour in order to accommodate experimental constraints. The scaling properties of a theory can be studied using finite volume renormalisation schemes. Among these, the most practical ones are based on the Schrödinger Functional (SF). However, lattices accessible in numerical simulations suffer from potentially large cutoff effects and special care has to be taken to remove these effects. Here we will study the standard setup of the SF with Wilson quarks and a setup with chirally rotated boundary conditions. We study the step scaling function for SU(2) and SU(3) gauge groups in the fundamental, 2-index symmetric and adjoint representations. We perform the O(a)-improvement of both setups to 1-loop order in perturbation theory, and we describe a way of minimising higher order cutoff effects by a redefinition of the renormalised coupling.

The 30 International Symposium on Lattice Field Theory - Lattice 2012, June 24-29, 2012 Cairns, Australia

\*Speaker.

#### 1. Introduction

Strongly interacting gauge theories other than QCD have been the focus of several studies in the recent past (see [1] for a review). These can be constructed by coupling Yang-Mills fields to  $N_f$  fermions transforming under higher dimensional representations R of the gauge group SU(N). For certain values of N and  $N_f$  they are expected to show conformal or quasi conformal behaviour over some range of scales.

Schrödinger Functional (SF) finite volume renormalisation schemes provide a useful tool for studying non-perturbatively the scaling properties of the coupling. However, for the lattices accessible in numerical simulations these schemes are known to display lattice artefacts arising from the bulk and from the temporal boundaries, which may hide the universal continuum properties of the theory under consideration. Special care has to be taken in removing them such that continuum extrapolations can be done in a controlled and reliable way.

In this work we examine the cutoff effects in the coupling at 1-loop order in perturbation theory, where the continuum limit is known. We will consider the standard SF setup with Wilson quarks [2, 3], and the chirally rotated SF ( $\chi$ SF) which implements the mechanism of automatic O(a) improvement [4]. Even after removing the O(a) effects in the coupling, the remaining lattice artefacts are still large [5, 6, 7] for the typical lattice sizes used in simulations and further strategies have to be developed to minimise them.

In the text we will briefly review some of the basic definitions of the SF coupling and the step scaling function (SSF). We then study choices for the fermionic boundary conditions in the spatial directions which improve performance in numerical simulations. Finally, we propose a strategy to reduce the cutoff effects of the coupling in SU(3) with a possible application in SU(2).

## 2. The SF coupling and its cutoff effects.

In SF schemes, a renormalised coupling constant is defined as the response of the system to variations of the background field (BF) B. Given the effective action  $\Gamma[B]$ , the coupling and its perturbative expansion can be written as:

$$\frac{1}{\overline{g}^2} = \frac{1}{k} \frac{\partial \Gamma[B]}{\partial \eta} \bigg|_{\eta=0}; \qquad \overline{g}^2(L) \simeq g_0^2 + p_1(L/a)g_0^4 + O(g_0^6).$$
 (2.1)

with  $k = \partial \Gamma_0[B]/\partial \eta|_{\eta=0}$ , and  $\Gamma_0[B]$  being the classical Wilson action for the BF. The 1-loop coefficient  $p_1 = p_{1,0} + N_f p_{1,1}$  receives contributions from gauge and ghost fields  $(p_{1,0})$  and from the fermion fields respectively  $(p_{1,1})$ . The step scaling function (SSF) for a scale factor 2 and its expansion in perturbation theory are

$$\Sigma(u, a/L) = \overline{g}^{2}(2L)|_{u=\overline{g}^{2}(L)} \stackrel{u\to 0}{\sim} u + \Sigma_{1}(a/L)u^{2} + O(u^{3}), \tag{2.2}$$

with a universal continuum limit

$$\lim_{a\to 0} \Sigma(u, a/L) = \sigma(u) \stackrel{u\to 0}{\sim} u + \sigma_1 u^2 + O(u^3). \tag{2.3}$$

The 1-loop term  $\sigma_1 = 2b_0 \ln(2)$  contains the  $b_0$  coefficient of the  $\beta$ -function, and can also be separated into a pure gauge and a fermionic part

$$\sigma_1 = \sigma_{1,0} + N_f \sigma_{1,1}; \qquad b_0 = b_{0,0} + N_f b_{0,1} = \frac{1}{16\pi^2} \left( \frac{11N}{3} - N_f \frac{4}{3} T_R \right). \tag{2.4}$$

The fermionic part  $b_{0,1}$  depends on the representation R under which the fermions transform via the normalisation constant  $T_R$  ( $T_R = 1/2, N, (N+2)/2$  for fundamental, adjoint and symmetric fermions respectively). Since the lattice SSF  $\Sigma(u,a/L)$  depends on the details of the regularisation being used, we can define the relative deviations from the pure gauge and fermionic continuum coefficients

$$\delta_{1,0}(a/L) = \frac{\Sigma_{1,0}(a/L) - \sigma_{1,0}}{\sigma_{1,0}}, \qquad \delta_{1,1}(a/L) = \frac{\Sigma_{1,1}(a/L) - \sigma_{1,1}}{\sigma_{1,1}}, \qquad (2.5)$$

and use them as a measure for the size of the cutoff effects of a specific regularisation.

We consider abelian BF which arise by specifying the temporal boundary values for the gauge fields to be

$$C_{k} = \frac{i}{L}\operatorname{diag}(\phi_{1}, \phi_{2}, \phi_{3}) + \frac{i}{L}\eta \frac{\sqrt{3}}{2}\widetilde{\lambda}_{8}, \qquad C_{k} = \frac{i}{L}\operatorname{diag}(\phi_{1}, \phi_{2}, ) + \frac{i}{L}\eta \tau_{3}, \qquad (2.6)$$

$$C'_{k} = \frac{i}{L}\operatorname{diag}\left(\phi'_{1}, \phi'_{2}, \phi'_{3}\right) - \frac{i}{L}\eta \frac{\sqrt{3}}{2}\widetilde{\lambda}_{8}, \qquad C'_{k} = \frac{i}{L}\operatorname{diag}\left(\phi'_{1}, \phi'_{2},\right) - \frac{i}{L}\eta \tau_{3}, \qquad (2.7)$$

for SU(3) and SU(2) respectively.

The basis for the SU(3) generators is such that  $\tilde{\lambda}_8 = \frac{1}{\sqrt{3}} \operatorname{diag}(2, -1, -1)$ , and  $\tau_3$  is the third Pauli matrix. The values for the phases  $\phi_i$  and  $\phi_i'$  are collected in table 1. Note that the term with  $\eta$  is usually included in the definition of the phases  $\phi_i$ . We choose to write it explicitly for later convenience. This term can be thought of as a deformation of the BF in the direction in the algebra su(3) (su(2)) given by the generator  $\tilde{\lambda}_8$  ( $\tau_3$ ). It is used to define the renormalised coupling eq.(2.1) and is fixed to zero after differentiation. The spatial boundary conditions for the gauge fields are

	$\phi_1$	$\phi_2$	$\phi_3$	$\phi_1'$	$\phi_2'$	$\phi_3'$
SU(3)	$-\pi/3$	0	$\pi/3$	$-\pi$	$\pi/3$	$2\pi/3$
SU(2)	$-\pi/4$	$\pi/4$	_	$-3\pi/4$	$3\pi/4$	_

**Table 1:** Phases of the boundary fields for SU(3) [8] and SU(2) [2] used in this work.

periodic. Fermion fields satisfy temporal boundary conditions with projectors ([3, 4]). The spatial boundary conditions for the fermions are discussed in section 3.

Lattice artefacts can be large for the lattices accessible in numerical simulations. One must therefore find regularisations in which the cutoff effects are as small as possible even for small lattices. O(a) effects can be cancelled following Symanzik's improvement programme by adding a set of counterterms to the action. In the SF setup O(a) improvement is achieved by adding the clover term with coefficient  $c_{sw}$  to cancel effects coming from the bulk, and a set of boundary counterterms with coefficients  $c_t$ ,  $\widetilde{c}_t$ ,  $c_s$  and  $\widetilde{c}_s$  to remove the O(a) effects arising from the boundaries. For our specific choice of BF and boundary conditions, only  $c_t$  and  $\widetilde{c}_t$  are needed. 1-loop O(a) improvement of the coupling is implemented by setting the tree level coefficients to  $c_t^{(0)} = 1$ ,  $\widetilde{c}_t^{(0)} = 0$ 

and  $c_{\rm sw}^{(0)}=1$ , and by fixing the coefficient  $c_{\rm t}^{(1)}$  to its correct 1-loop value. The bare mass is set to  $m_0=0$  throughout.

In the  $\chi$ SF setup the bulk is automatically free from O(a) effects once the coefficient  $z_{\rm f}$  of a dimension 3 boundary counterterm has been tuned [4]. O(a) effects coming from the boundaries are removed by fixing 2 coefficients  $c_{\rm t}$  and  $d_{\rm s}$ . As for the SF setup, 1-loop improvement in the coupling is achieved by setting the coefficients to their tree level values  $z_{\rm f}=1$ ,  $d_{\rm s}^{(0)}=0.5$  and  $c_{\rm t}^{(0)}=1$ , and by setting only  $c_{\rm t}^{(1)}$  to the correct 1-loop value. The bare mass is set to  $m_0=0$  as in the SF.

The boundary counterterm  $c_{\rm t}^{(1)}$  has a gauge and fermion parts ( $c_{\rm t}^{(1,0)}$  and  $c_{\rm t}^{(1,1)}$  respectively).  $c_{\rm t}^{(1,1)}$  for the SF setup with  $c_{\rm sw}=1$  was calculated in [9]. For the  $\chi$ SF we consider a setup with no clover term ( $c_{\rm sw}=0$ ) and a setup with  $c_{\rm sw}=1$ . For the fundamental representation the values of  $c_{\rm t}^{(1,1)}$  are the same in SU(2) and SU(3), and for the different setups they read

$$c_{\rm t}^{(1,1)}\Big|_{SF} = 0.0191405(2), \quad c_{\rm t}^{(1,1)}\Big|_{\chi SF, c_{\rm sw} = 0} = -0.00661445(5), \quad c_{\rm t}^{(1,1)}\Big|_{\chi SF, c_{\rm sw} = 1} = 0.006888(3). \tag{2.8}$$

The values of  $c_t^{(1,1)}$  for a representation R can be obtained as observed in [10] by scaling the value for the fundamental representation according to

$$c_{\mathsf{t}}^{(1,1)}(R) = 2T(R)c_{\mathsf{t}}^{(1,1)}(F). \tag{2.9}$$

# 3. Spatial boundary conditions and the condition number

The spatial boundary conditions for the fermion fields are taken to be periodic up to a phase

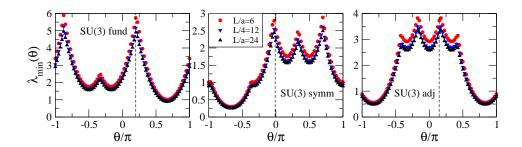
$$\psi(x+L\hat{k}) = e^{i\theta/L}\psi(x); \qquad \overline{\psi}(x+L\hat{k}) = \overline{\psi}(x)e^{-i\theta/L}; \qquad k = 1, 2, 3.$$
 (3.1)

The value of  $\theta$  can be chosen following the guideline principle established in [9]. In numerical simulations the efficiency of the inversion algorithms depends on the condition number, i.e. the ratio  $\lambda_{max}/\lambda_{min}$  between the largest and smallest eigenvalues of the squared fermion matrix. While  $\lambda_{min}$  strongly depends on  $\theta$ ,  $\lambda_{max}$  is rather insensitive to it. Hence, by chooding the angle  $\theta$  such that  $\lambda_{min}$  in the BF is as large as possible the condition number is minimised, optimising the performance of the simulations in the perturbative regime. The lowest eigenvalue as a a function of  $\theta$  is shown in figure 1. The profile  $\lambda_{min}(\theta)$  depends on the chosen BF and the fermion representation considered. Near optimal values of  $\theta$  for the groups and representations studied in this work can be found in table 2 and will be kept for the rest of the study.

**Table 2:** Angle  $\theta$  in the fermionic boundary conditions in the spatial directions which leads to a highest  $\lambda_{min}$ .

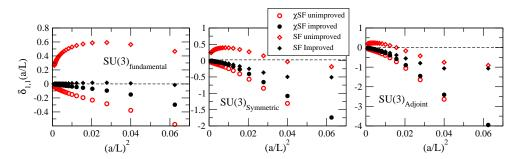
### 4. Cutoff effects

After fixing the improvement coefficients to their correct values we see that cutoff effects in the fundamental representations of SU(2) and SU(3) are essentially zero for the SF and very small



**Figure 1:** Lowest eigenvalue  $\lambda_{min}$  (in units of  $L^{-2}$ ) as a function of  $\theta$  for the fundamental and symmetric representations of SU(3). The vertical discontinuous line denotes the selected value of  $\theta$ . The plots for the representations of SU(2) are not shown.

for the  $\chi$ SF (see figure 2 and references [5, 6, 7]). The situation is drastically different when considering other fermion representations. There the cutoff effects in the SSF remain large even after O(a) improvement. This was already observed in [5] where a possible cure was prescribed by making the BF weaker. A more systematic study has been done in [6, 7] exploring different modifications to the BF. However, the price to pay when abandoning the original choices of BF is a loss in the statistical behaviour of the signals [7]. Here we choose to follow a different strategy



**Figure 2:** Cutoff effects for the fermionic part of the SSF for SU(3) in the fundamental, symmetric and adjoint representations. Both setups (SF and  $\chi$ SF) are shown before and after O(a) improvement.

for reducing the higher order cutoff effects, in which the BF is left intact and the coupling constant is modified.

# 4.1 Strategy for SU(3)

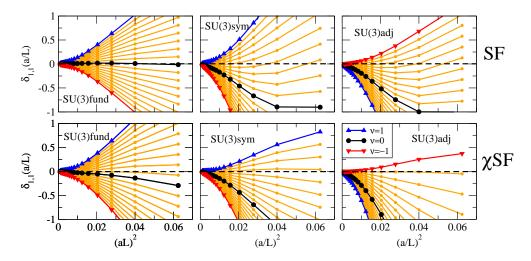
In order to define the coupling constant in SU(3) one takes derivatives of the effective action  $\Gamma$  with respect to the parameter  $\eta$  in eq.(2.6). In SU(3) another renormalised observable  $\overline{v}$  [8] can be defined and added to the coupling such that one obtains a family of renormalised couplings

$$\frac{1}{\overline{g}_{\nu}^{2}(L)} = \frac{1}{\overline{g}^{2}(L)} - \nu \overline{v}(L); \qquad \overline{v}(L) = \frac{1}{k} \frac{\partial}{\partial \nu} \left( \left. \frac{\partial \Gamma}{\partial \eta} \right|_{\eta = 0} \right) \bigg|_{\nu = 0}. \tag{4.1}$$

parameterised by the real number v.  $\overline{v}(L)$  does not contribute at tree level and is thus a pure quantum effect. The coupling  $\overline{g}_v^2$  can be understood as the derivative of the effective action along

the direction in the algebra su(3) given by  $(\frac{\sqrt{3}}{2}\widetilde{\lambda}_8 + v\widetilde{\lambda}_3)$ , with  $\widetilde{\lambda}_3 = \text{diag}(0,1,-1)$ . This can be seen by replacing  $\eta \frac{\sqrt{3}}{2}\widetilde{\lambda}_8 \longrightarrow \eta(\frac{\sqrt{3}}{2}\widetilde{\lambda}_8 + v\widetilde{\lambda}_3)$  in eqs. (2.6) and (2.7). Since  $\eta$  is later fixed to 0, this change does not affect the BF at all.

By modifying the value of v we are able to explore the cutoff effects associated to the different couplings  $\overline{g}_{v}^{2}(L)$  for the fundamental, symmetric and adjoint representations of SU(3) (see figure 3). In all the cases we consider there is a strong dependence of the cutoff effects with v and one



**Figure 3:** Cutoff effects on the SSF in SU(3) for several choices of  $\nu$ . Black dotted lines correspond to the original choice  $\nu = 0$ . Neighbouring lines are separated by an interval  $\Delta \nu = 0.1$ .

can always find a value of v for which they are minimal. For the fundamental representation in the standard SF v = 0 minimises the cutoff effects. However, by moving to larger values of v the higher order effects rapidly increase towards a situation closer to what was found initially for the adjoint or symmetric representations. The good behaviour of the fundamental representation seems to be an accident of having v = 0 as an initial choice. This value is not universal and depends on the regularisation considered. For instance, for the  $\chi$ SF the optimal value is  $\approx 0.1$ .

# 4.2 A possible strategy for SU(2)

While the 1-loop cutoff effects in the SSF for SU(3) seem well under control when including the observable  $\overline{v}$ , it remains an open question wether the lattice artefacts for SU(2) can be reduced in a similar fashion. In SU(2) there is no generator other than  $\tau_3$  giving abelian directions to build a family of couplings as in eq.(4.1). However, one might try to extend the same argument to include all other generators  $\tau_i$  of the algebra to define a family of observables

$$\eta \tau_3 \longrightarrow \eta \left( \tau_3 + \sum_{i=1}^2 \nu_i \tau_i \right); \qquad \overline{\nu}_i(L) = \frac{1}{k} \frac{\partial}{\partial \nu_i} \left( \frac{\partial \Gamma}{\partial \eta} \Big|_{\eta=0} \right) \Big|_{\nu_i=0}.$$
(4.2)

The addition of the terms  $v_i \tau_i$  is a way of defining the observables  $\overline{v}_i$ . As long as  $\eta$  is set to 0 in the final calculation the resulting BF will still be abelian. It can be shown that the  $\overline{v}_i$  do not contribute at tree level and can be used to construct a new family of couplings by taking derivatives along a

direction V in the algebra

$$\frac{1}{\overline{g}_{\mathbf{V}}^{2}(L)} = \frac{1}{\overline{g}^{2}(L)} - \sum_{i=1}^{2} \nu_{i} \overline{\nu}_{i}(L)$$
(4.3)

A similar definition can be given for SU(3) by considering all 8 generators of the algebra. Whether these observables will help or not in reducing the cutoff effects in SU(2) is currently under investigation.

#### 5. Conclusions

We have shown a way of controlling the 1-loop cutoff effects in the SSF for the representations of SU(3) without modifying the BF. The results of this perturbative calculation are encouraging, but it remains to be checked whether the cutoff effects at higher orders in perturbation theory can be removed in a similar fashion. Moreover, experience should be accumulated with the non-perturbative behaviour of  $\overline{v}$  for representations other than the fundamental. The original choice of v=0 for SU(3) was taken in order to obtain the best signal to noise ratio for the coupling in the pure gauge theory [8], so for the theories we are considering one probably has to find a balance between the reduction of cutoff effects and the quality of the signal.

## Acknowledgements

The authors gratefully acknowledge support by SFI under grant 11/RFP/PHY3218 and by the EU under grant agreement number PITN-GA-2009-238353 (ITN STRONGnet).

## References

- [1] E. T. Neil, PoS LATTICE **2011**, 009 (2011), [arXiv:hep-lat/1205.4706].
- [2] M. Lüscher, R. Narayanan, P. Weisz, U. Wolff Nucl. Phys. B. **384** (1992) 168. [arXiv:hep-lat/9207009].
- [3] S. Sint Nucl. Phys. B. 421 (1994) 135, [arXiv:hep-lat/9312079].
- [4] S. Sint Nucl. Phys. B. 847 (2011) 491, [arXiv:hep-lat/1008.4857].
- [5] S. Sint, P. Vilaseca, PoS LATTICE **2011**, 091(2011), [arXiv:hep-lat/1111.2227].
- [6] T. Karavirta, K. Tuominen and K. Rummukainen Phys. Rev. D 85, 054506 (2012), [arXiv:hep-lat/1201.1883].
- [7] T. Karavirta, K. Tuominen and K. Rummukainen, these proceedings, [arXiv:hep-lat/1210.0351].
- [8] M. Lüscher, R. Sommer, P. Weisz and U. Wolff, Nucl. Phys. B. 413 (1994) 481-502, [arXiv:hep-lat/9309005].
- [9] S. Sint and R. Sommer Nucl. Phys. B. **465** (1996) 71-98, [arXiv:hep-lat/9508012]
- [10] T. Karavirta, A. Mykkanen, J. Rantaharju, K. Rummukainen and K. Tuominen, JHEP **1106**, 061 (2011) [arXiv:hep-lat/1101.0154].