Determination of Electroweak Parameters using H1 Inclusive Deep Inelastic Scattering Data

Zhiqing Zhang*[†]

LAL, Univ. Paris-Sud, CNRS/IN2P3, Université Paris-Saclay, Orsay, France E-mail: zhangzq@lal.in2p3.fr

An improved determination of electroweak parameters using H1 inclusive neutral and charged current deep inelastic scattering cross section data is presented. The analysis benefits from the use of the previously published data with longitudinally polarised lepton beams. The parameters are determined in a combined fit of the electroweak parameters together with PDFs. The predictions include NNLO QCD corrections for the PDF and structure function calculations, and the corrections at the leptonic vertex are obtained in the on-shell scheme including the full set of one-loop corrections. The analysis determines the weak neutral-current couplings of the light quarks as well as potential contributions beyond the SM. The mass of the W-boson is determined with a precision of 115 MeV in the space-like regime.

XXVI International Workshop on Deep-Inelastic Scattering and Related Subjects (DIS2018) 16-20 April 2018 Kobe, Japan

*Speaker. [†]on behalf of the H1 Collaboration.

© Copyright owned by the author(s) under the terms of the Creative Commons Attribution-NonCommercial-NoDerivatives 4.0 International License (CC BY-NC-ND 4.0).



The deep inelastic scattering (DIS) of leptons off nucleons has played an important role in revealing the structure of matter, in the discovery of weak neutral current interactions and in the foundation of the Standard Model (SM) as the theory of strong and electroweak (EW) interactions. At HERA, electrons (or positrons) of 27.6 GeV were colliding with protons of up to 920 GeV in the years of 1993 to 2007. In the first data taking period, HERA-I from 1993 to 2000, the lepton beams were unpolarised, while in the second period, HERA-II from 2003 to 2007, the lepton beams were longitudinally polarised to a level between -37% and 36%. In addition, the integrated luminosity value of the e^+p and e^-p collisions at HERA-II has increased by a factor of 1.5 and 15 over that at HERA-I, respectively. Both neutral current (NC) and charged current (CC) interactions occur in ep collisions and a large set of precise NC and CC cross sections was measured by the H1 experiment. In terms of Q^2 , the negative four-momentum transfer squared, the kinematic coverage includes the region where the weak and electromagnetic interactions become of comparable strength.

A first determination of EW parameters including the vector and axial-vector weak neutral couplings of the light quarks, q = u, d, to the Z-boson was performed using HERA-I H1 data [1]. In this proceedings, we present the final results ¹ from H1 by including NC and CC cross section data from HERA-II [2].

NC interactions in the process $e^{\pm}p \rightarrow e^{\pm}X$, with X standing for any hadronic final state, are mediated by a virtual photon (γ) or Z boson in the *t*-channel, and the cross section is expressed in terms of generalised structure functions \tilde{F}_2^{\pm} , $x\tilde{F}_3^{\pm}$ and \tilde{F}_L^{\pm} at EW leading order (LO) as

$$\frac{d^2 \sigma^{\rm NC}(e^{\pm}p)}{dx dQ^2} = \frac{2\pi\alpha^2}{xQ^4} \left[Y_+ \tilde{F}_2^{\pm}(x, Q^2) \mp Y_- x \tilde{F}_3^{\pm}(x, Q^2) - y^2 \tilde{F}_{\rm L}^{\pm}(x, Q^2) \right] , \tag{1}$$

where α is the fine structure constant and *x* denotes the Bjorken scaling variable. The helicity dependence of the interaction is contained in the terms $Y_{\pm} = 1 \pm (1-y)^2$ with *y* being the inelasticity of the scattering process. The generalised structure functions can be separated into contributions from pure γ - and *Z*-exchange and their interference,

$$\tilde{F}_{2}^{\pm} = F_{2} - \left(g_{V}^{e} \pm P_{e}g_{A}^{e}\right)\varkappa_{Z}F_{2}^{\gamma Z} + \left[\left(g_{V}^{e}g_{V}^{e} + g_{A}^{e}g_{A}^{2}\right) \pm 2P_{e}g_{V}^{e}g_{A}^{e}\right]\varkappa_{Z}^{2}F_{2}^{Z},$$
(2)

$$\tilde{F}_{3}^{\pm} = -(g_{A}^{e} \pm P_{e}g_{V}^{e})\varkappa_{Z}F_{3}^{\gamma Z} + [2g_{V}^{e}g_{A}^{e} \pm P_{e}(g_{V}^{e}g_{V}^{e} + g_{A}^{e}g_{A}^{e})]\varkappa_{Z}^{2}F_{3}^{Z}, \qquad (3)$$

and similarly for \tilde{F}_L . The variables g_A^e and g_V^e stand for the axial-vector and vector couplings of the lepton e^{\pm} to the Z boson, respectively. The degree of longitudinal polarisation of the incoming lepton is denoted as P_e .

The Q^2 -dependent coefficient \varkappa_Z accounts for the Z-boson propagator,

$$\varkappa_Z(Q^2) = \frac{Q^2}{Q^2 + m_Z^2} \frac{1}{4\sin^2\theta_W \cos^2\theta_W} = \frac{Q^2}{Q^2 + m_Z^2} \frac{G_F m_Z^2}{2\sqrt{2\pi\alpha}} .$$
(4)

It can be normalised using the weak mixing angle, $\sin^2 \theta_W = 1 - m_W^2/m_Z^2$, i.e. using the W and Z boson masses, m_W and m_Z , or the Fermi coupling constant G_F . The structure functions are related to linear combinations of the quark and anti-quark momentum distributions, xq and $x\bar{q}$. For instance,

¹The preliminary results presented at the workshop have been finalised in the meantime [2] where more details, results, and a complete list of references may be found.

Zhiqing Zhang

the F_2 and xF_3 structure functions in the naive quark-parton model, i.e. at LO in QCD, are:

$$\left[F_{2}, F_{2}^{\gamma Z}, F_{2}^{Z}\right] = x \sum_{q} \left[Q_{q}^{2}, 2Q_{q}g_{V}^{q}, g_{V}^{q}g_{V}^{q} + g_{A}^{q}g_{A}^{q}\right] \left\{q + \bar{q}\right\},$$
(5)

$$x\left[F_{3}^{\gamma Z}, F_{3}^{Z}\right] = x\sum_{q} \left[2Q_{q}g_{A}^{q}, 2g_{A}^{q}g_{A}^{q}\right] \left\{q - \bar{q}\right\}.$$
(6)

The axial-vector and vector couplings of the quarks q to the Z boson, g_A^q and g_V^q , depend on the electric charge, Q_q , in units of the positron charge, and on the third component of the weak-isospin of the quarks, $I_{L,q}^{(3)}$. In terms of $\sin^2 \theta_W$, they are given by the standard EW theory:

$$g_A^q = \sqrt{\rho_{\mathrm{NC},q}} I_{\mathrm{L},q}^{(3)},\tag{7}$$

$$g_V^q = \sqrt{\rho_{\mathrm{NC},q}} \left(I_{\mathrm{L},q}^{(3)} - 2Q_q \kappa_{\mathrm{NC},q} \sin^2 \theta_W \right), \qquad (8)$$

where the Q^2 -dependent form factors $\rho_{NC,q}$ and $\kappa_{NC,q}$ account for universal higher-order corrections [3]. The same formulae also apply to the lepton couplings $g^e_{A/V}$.

The CC cross section at LO is written as

$$\frac{d^2 \sigma^{\rm CC}(e^{\pm}p)}{dx dQ^2} = (1 \pm P_e) \frac{G_{\rm F}^2}{4\pi x} \left[\frac{m_W^2}{m_W^2 + Q^2} \right]^2 \left(Y_+ W_2^{\pm}(x, Q^2) \mp Y_- x W_3^{\pm}(x, Q^2) - y^2 W_{\rm L}^{\pm}(x, Q^2) \right) . \tag{9}$$

In the quark-parton model, $W_{\rm L}^{\pm} = 0$, and the structure functions W_2^{\pm} and xW_3^{\pm} are obtained from the parton distribution functions. For electron scattering, only positively charged quarks contribute:

$$W_2^- = x \left(\rho_{\text{CC},eq}^2 U + \rho_{\text{CC},e\bar{q}}^2 \overline{D} \right), \quad xW_3^- = x \left(\rho_{\text{CC},eq}^2 U - \rho_{\text{CC},e\bar{q}}^2 \overline{D} \right), \tag{10}$$

while negatively charged quarks contribute to positron scattering:

$$W_2^+ = x \left(\rho_{\text{CC},e\bar{q}}^2 \overline{U} + \rho_{\text{CC},e\bar{q}}^2 D \right), \quad xW_3^+ = x \left(\rho_{\text{CC},e\bar{q}}^2 D - \rho_{\text{CC},e\bar{q}}^2 \overline{U} \right), \tag{11}$$

where higher-order EW corrections are collected in form factors $\rho_{CC,eq/e\bar{q}}$. Below the top-quark threshold, one has

$$U = u + c, \quad \overline{U} = \overline{u} + \overline{c}, \quad D = d + s, \quad \overline{D} = \overline{d} + \overline{s}.$$
(12)

In the on-shell (OS) scheme, the independent parameters of the SM EW theory are determined by the fine structure constant α and the masses of the gauge bosons, the Higgs boson m_H , and the fermions m_f . The weak mixing angle is then fixed, and G_F is a prediction, given by

$$G_{\rm F} = \frac{\pi\alpha}{\sqrt{2}m_W^2} \frac{1}{\sin^2\theta_W} \frac{1}{(1-\Delta r)},\tag{13}$$

where higher-order corrections enter through the quantity $\Delta r = \Delta r(\alpha, m_W, m_Z, m_H, m_t, ...)$ [4].

The analysis is performed at next-to-next-to-leading order (NNLO) in QCD including oneloop EW correction [2]. The DGLAP formalism [5] is used to describe the evolution of the PDFs with Q^2 . The PDFs are parameterised with 13 parameters at a starting scale of 1.9 GeV² following Ref. [6]. The EW parameters are determined together with PDF parameters in combined EW and



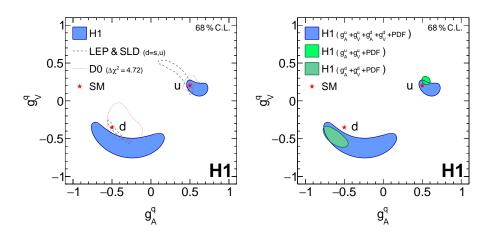


Figure 1: Results for the weak neutral-current couplings of the *u*- and *d*-type quarks at the 68% confidence level (C.L.) obtained with the $g_A^u + g_V^u + g_A^d + g_V^d + PDF$ fit. The left panel shows a comparison with results from the D0, LEP and SLD experiments (the mirror solutions are not shown). The 68% C.L. contours of the H1 results correspond to $\Delta \chi^2 = 2.3$, where at the contour all other fit parameters are minimised. The SM expectation is displayed as a star. The right panel shows a comparison of results from fits where the couplings of one quark type are fit parameters, and the couplings of the other quark type are fixed, i.e. the $g_A^u + g_V^u + PDF$ and $g_A^d + g_V^d + PDF$ fits. The plots are taken from [2].

QCD fits to all NC and CC cross section data from HERA-I and HERA-II measured by H1 by minimising

$$\chi^2 = \sum_{ij} \log\left(\frac{d_i}{\tilde{\sigma}_i}\right) V_{ij}^{-1} \log\left(\frac{d_j}{\tilde{\sigma}_j}\right), \qquad (14)$$

where d_i are the cross section data points, $\tilde{\sigma}_j$ the corresponding predictions, and V_{ij} the covariance matrix constructed from all relative uncertainties taking into account correlations between the data sets as described in Ref. [6]. The PDF fit alone, i.e. all EW parameters set to their SM values [3], yields a fit quality of χ^2 per degree of freedom of 1.03.

In one fit, m_W is treated as a free parameter, it is determined together with the PDF parameters with the result $m_W = 80.502 \pm 0.070_{\text{stat}} \pm 0.055_{\text{syst}} \pm 0.074_{\text{PDF}} = 80.520 \pm 0.115_{\text{total}}$ GeV. The total uncertainty is improved by a factor of two in comparison to earlier result based on HERA-I data only. This *W*-mass determination in the space-like regime is found to be consistent with other single experiments [7] as well as with the world average value of 80.385 ± 0.015 GeV [3].

For the determination of the weak NC couplings of the quarks to the Z boson, the couplings are treated as free parameters together with the PDF parameters. The precision of the vector couplings is significantly improved as compared to that of HERA-I [1], mainly due to the polarised lepton beams at HERA-II. The H1 results are compared in figure 1 to those from LEP+SLC [8] and D0 [9] at Tevatron. The different contour shapes, particularly for the *u*-type quarks, show the potential to achieve an ultimate precision if they would be combined, in particular since the HERA result does not exhibit sign ambiguities or ambiguities between axial-vector and vector couplings, which are for example present in determinations from Z-decays at the pole. When fitting only the couplings of one quark type and fixing those of the other type to their SM values, the precision also improves due to the reduced correlation.

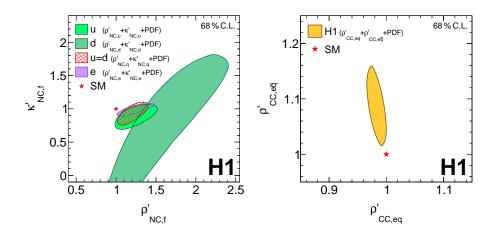


Figure 2: Results for the $\rho'_{NC,f}$ and $\kappa'_{NC,f}$ parameters for *u*- and *d*-type quarks and electrons at 68% C.L., obtained with the $\rho'_{NC,u} + \kappa'_{NC,u} + PDF$, $\rho'_{NC,d} + \kappa'_{NC,d} + PDF$ and $\rho'_{NC,e} + \kappa'_{NC,e} + PDF$ fits, respectively. The SM expectation is displayed as a star. The contour of the *d*-type quark is truncated due to the limited scale of the panel. For comparison, also the result of the $\rho'_{NC,q} + \kappa'_{NC,q} + PDF$ fit is displayed, where quark universality is assumed (*u* = *d*). Results for $\rho'_{CC,eq}$ and $\rho'_{CC,e\bar{q}}$ parameters at the 68% C.L. obtained with the $\rho'_{CC,e\bar{q}} + \rho'_{CC,e\bar{q}} + PDF$ fit. The plots are taken from [2].

Additional fits are performed allowing deviations from the SM predictions by replacing form factors in equations (7), (8), (10) and (11) with $\rho_{NC,q} \rightarrow \rho'_{NC,q}\rho_{NC,q}$, $\kappa_{NC,q} \rightarrow \kappa'_{NC,q}\kappa_{NC,q}$, $\rho_{CC,eq/e\bar{q}} \rightarrow \rho'_{CC,eq/e\bar{q}}\rho_{CC,eq/e\bar{q}}$. The results are shown in figure 2. The free parameters are explicitly listed in the legend and other parameters are fixed to their SM expectations. The results are consistent with the SM predictions in 1-2 standard deviations.

Potential scale dependence of these BSM form factors are further checked by performing alternative fits in four Q^2 bins with a common set of PDF parameters. The results are shown in figure 3. The results are found to be consistent with the SM expectation of unity. The CC study represents the first determination of the $\rho'_{CC,eq/e\bar{q}}$ parameters for separate quark flavours and also its first scale dependence test.

To conclude, the inclusive deep-inelastic scattering cross section data measured by H1 at HERA-II with the longitudinally polarised lepton beams and higher integrated luminosity have provided additional sensitivity for improving the precision of the electroweak parameters. The Q^2 dependence of the H1 data allows for a study of the scale dependence of the $\rho'_{\rm NC}$, $\kappa'_{\rm NC}$ and $\rho'_{\rm CC}$ parameters in the range $12 < \sqrt{Q^2} < 100$ GeV.

References

- [1] H1 Collaboration (A. Aktas et al.), Phys. Lett. B 632 (2006) 35 [hep-ex/0507080].
- [2] H1 Collaboration (V. Andreev et al.) and H. Spiesberger, arXiv:1806.01176.
- [3] Particle Data Group (C. Patrignani et al.), Chin. Phys. C 40 (2016) 10.
- [4] A. Sirlin, Phys. Rev. D 22 (1980) 971.

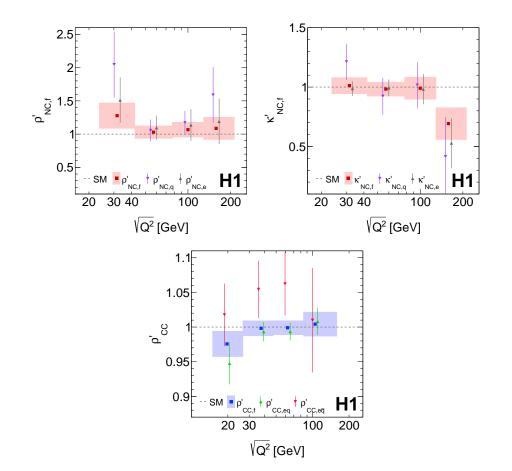


Figure 3: Values of the ρ'_{NC} , κ'_{NC} and ρ'_{CC} parameters determined for four different values of Q^2 . The error bars, as well as the height of the shaded areas, indicate the total uncertainties of the measurement. The width of the shaded areas indicates the Q^2 range probed by the selected data. The values for the $\rho'_{NC,q}$, $\rho'_{NC,e}$, $\kappa'_{NC,q}$ and $\kappa'_{NC,e}$, and $\rho'_{CC,e\bar{q}}$ and $\rho'_{CC,e\bar{q}}$ parameters are horizontally displaced for better visibility. The plots are taken from [2].

- [5] Y.L. Dokshitzer, Sov. Phys. JETP 46, 641 (1977); V.N. Gribov and L.N. Lipatov, Sov. J. Nucl. Phys. 15, 675 (1972); V.N. Gribov and L.N. Lipatov, Sov. J. Nucl. Phys. 15, 438 (1972); G. Altarelli and G. Parisi, Nucl. Phys. B 126, 298 (1977).
- [6] H1 Collaboration (F.D. Aaron et al.), JHEP 09, 061 (2012) [arXiv:1206.7007].
- [7] ALEPH Collaboration (R. Barate *et al.*), Phys. Lett. B **415** (1997) 435; L3 Collaboration (M. Acciarri *et al.*), Phys. Lett. B **407** (1997) 419; OPAL Collaboration (K. Ackerstaff *et al.*), Phys. Lett. B **389** (1996) 416; DELPHI Collaboration (J. Abdallah *et al.*), Eur. Phys. J. C **55** (2008) 1 [arXiv:0803.2534]; D0 Collaboration (V.M. Abazov *et al.*), Phys. Rev. Lett. **108** (2012) 151804 [arXiv:1203.0293]; CDF Collaboration (T. Aaltonen *et al.*), Phys. Rev. Lett. **108** (2012) 151803 [arXiv:1203.0275]; CDF Collaboration (T.A. Aaltonen *et al.*), Phys. Rev. D **89** (2014) 072003 [arXiv:1311.0894]; ATLAS Collaboration, Eur. Phys. J. C **78** (2018) 110 [arXiv:1701.07240].
- [8] LEP and SLD Collaborations (S. Schael et al.), Phys. Rept. 427 (2006) 257 [hep-ex/0509008].
- [9] D0 Collaboration (V.M. Abazov et al.) Phys. Rev. D 84 (2011) 012007 [arXiv:1104.4590].