



Overview of STAR Results at Hard Probes 2020

² Zaochen Ye (for the STAR Collaboration)^{*a*,*}

³ ^{*a*}Rice University,

6

- 4 6100 Main Street, Houston, Texas, 77005, USA
- 5 *E-mail:* zaochen.ye@rice.edu, zaochen.ye.2017@gmail.com

The STAR collaboration has presented latest measurements at this Hard Probes Conference which advance our knowledge of heavy-ion physics in various aspects. In this overview talk, I have presented the highlights of STAR results on behalf of the STAR collaboration. These results are presented in 15 parallel talks, 1 flash talk and 4 posters, and could be classified into 3 major categories in terms of probe types: 1) jet production; 2) heavy flavor production; 3) electroweak probes. In these proceedings, selected STAR results presented in this conference will be discussed. For more information, please refer to relevant presentations and proceedings from STAR for this conference.

HardProbes2020 1-6 June 2020 Austin, Texas

*Speaker

[©] Copyright owned by the author(s) under the terms of the Creative Commons Attribution-NonCommercial-NoDerivatives 4.0 International License (CC BY-NC-ND 4.0).

7 1. Jet production

Figure 1 shows the nuclear modification factor R_{CP} ((0-10%)/(60-80%)) of charged jet as a 8 function of jet transverse momentum $p_{\rm T}$ for jet radius R = 0.2 and R = 0.3 in Au+Au collisions at 9 $\sqrt{s_{\rm NN}} = 200 \,{\rm GeV}$ [1]. The measured $R_{\rm CP}$ has no clear R or $p_{\rm T,jet}^{\rm ch}$ dependence at RHIC. The magnitude 10 of R_{CP} measured at RHIC [1] is similar to that at LHC [2], although they are measured at different 11 $p_{T \text{ iet}}^{ch}$ intervals. The magnitude of charged-hardon R_{CP} at RHIC [3] is also similar to that at LHC 12 [4] in the overlapping $p_{\rm T}$ regions. While comparing the $R_{\rm CP}$ of the charged hadrons and charged 13 jets, the significant rising trend of the charged-hadron $R_{\rm CP}$ at high $p_{\rm T}$ is not observed in the charged 14 jet $R_{\rm CP}$. The correlation between the hadron $p_{\rm T}$ and its parent jet $p_{\rm T}$ reflects the fragmentation 15 process, which may result in a different $p_{\rm T}$ dependence of $R_{\rm CP}$ for the charged hadrons and jets. 16 Thus, the combined measurements could provide new constraints on the theoretical treatments of 17 jet quenching. 18

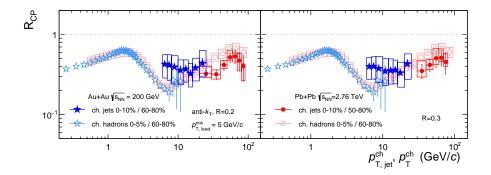


Figure 1: (*Color online*) R_{CP} of inclusive charged jets in Au+Au collisions at $\sqrt{s_{NN}} = 200$ GeV (solid blue stars) [1], compared to that measured in Pb+Pb collisions at $\sqrt{s_{NN}} = 2.76$ TeV (solid red dots) [2], for R = 0.2 and R = 0.3. The R_{CP} of inclusive charged hadrons from RHIC (blue open stars) [3] and LHC (red open circles) [4] are also shown. The vertical bars (boxes) denote the statistical (systematic) uncertainties.

Measurements of jets recoiling from highly energetic direct γ and π^0 triggers allow the study 19 of parton flavor dependence (quarks vs. gluons) of jet suppression. Furthermore, γ_{dir} does not 20 interact strongly with the medium, and it could be emitted from everywhere in medium while the 21 π^0 triggers are mainly emitted from the surface of the medium. Thus the average path length of 22 the recoil jets from π^0 triggers is expected to be larger than those from γ triggers [5]. Figure 2 23 shows the ratio of recoil charged jet yields in Au+Au collisions to that in p+p collisions (simulated 24 by PYTHIA 8), denoted as $I_{AA}^{PYTHIA-8}$, as a function of p_T for γ and π^0 triggers. The recoil jets 25 from both triggers show similar suppression for R = 0.2 and a smaller suppression for R = 0.5, 26 indicating broadening of recoil jets. However, a further study shows that the ratio of recoil jet yields 27 from π^0 triggers for R = 0.2 to that for R = 0.5 can be reproduced by the PYTHIA 6 simulations, 28 which indicates no significant in-medium broadening of recoil jets. Thus the current conclusion of 29 in-medium jet broadening is still sensitive to the PYTHIA reference used. This will be resolved by 30 the ongoing measurements in p+p collisions. 31

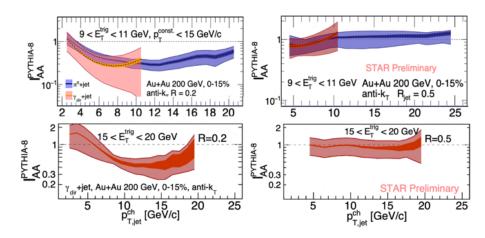


Figure 2: (*Color online*) Upper: $I_{AA}^{PYTHIA-8}$ as a function of $p_{T,jet}^{ch}$ of the charged jets recoiling from π^0 (blue) and γ_{dir} (red) triggers within $9 < E_T^{trig} < 11$ GeV/c. Lower: $I_{AA}^{PYTHIA-8}$ as a function of $p_{T,jet}^{ch}$ of the charged recoil jets triggered by γ_{dir} within $15 < E_T^{trig} < 20$ GeV/c. Left and right panels are for R = 0.2 and R = 0.5 jets, respectively. Dark (light) bands represent the statistical (systematic) uncertainties.

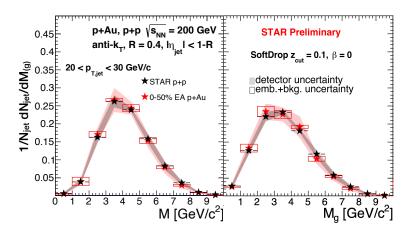


Figure 3: (*Color online*) Distributions of inclusive jet mass (M, left) and groomed jet mass (M_g, right) in p+p collisions (black stars) compared to those in p+Au collisions at $\sqrt{s_{NN}} = 200$ GeV. The gray bands denote the common uncertainty between p+p and p+Au data. The boxes denote the uncertainties from embedding and background assessed in p+Au data.

Jet mass is a good proxy of the parton virtuality, and provides important constraints on the 32 theoretical treatments of the parton shower and hadronization processes. Figure 3 shows the 33 measurements of the inclusive jet mass and groomed jet mass in p+Au (0-50% EA) and p+p 34 collisions at 200 GeV, where EA is the event activity defined by the deposited energy in the inner 35 Beam-Beam Counter in the Au-going direction at $-5 < \eta < -3.4$. The groomed jet mass is 36 calculated by removing non-perturbative radiation with the SoftDrop grooming technique [6]. As 37 the data show, both the jet mass and groomed jet mass in high EA p+Au collisions are consistent 38 with those measured in p+p collisions within uncertainties, suggesting that the jet structure is not 39 modified by the cold nuclear matter effects. This observation provides an important baseline for 40 future jet mass measurements in Au+Au collisions. 41

42 **2.** Heavy flavor production

The large data sets taken in 2014 and 2016 for Au+Au collisions at $\sqrt{s_{\text{NN}}} = 200 \text{ GeV}$ with the Heavy Flavor Tracker (HFT) allow the separation of electrons from bottom and charm semileptonic decays at STAR. The left panel of Fig. 4 shows the R_{AA} of bottom and charm decayed electrons and their ratio as a function of electron p_{T} . The R_{AA} of electrons from bottom decays is systematically larger than that for electrons from charm decays. A constant fitting to the ratio gives a value of $1.90 \pm 0.25(stat.) \pm 0.21(syst.)$, which is above unity at a 3σ level. This provides a strong evidence for the mass hierarchy of the parton energy loss at RHIC.

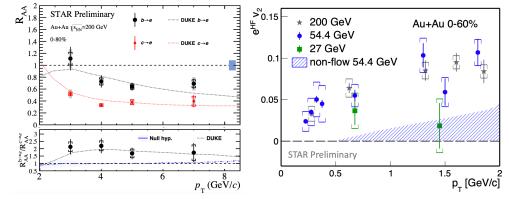


Figure 4: (*Color online*) Left panel shows R_{AA} of bottom and charm decayed electrons and their ratio as a function of electron p_T in Au+Au collisions at $\sqrt{s_{NN}} = 200$ GeV. Theoretical calculations from Duke model are shown as dotted curves [10]. Right panel shows the v_2 of heavy-flavor decayed electrons measured in Au+Au collisions at $\sqrt{s_{NN}} = 54.4$ GeV (blue dots) and 27 GeV (green squares) compared to STAR published data in 200 GeV (gray stars) [7]. The vertical bars (brackets) denote the statistical (systematic) uncertainties.

Due to the low production rate of heavy flavor quarks, measurements of their properties in 50 heavy-ion collisions are challenging at low collision energies. Thanks to the large datasets taken 51 in 2017 and 2018 for Au+Au collisions, we are able to perform the first precise measurements of 52 heavy-flavor decayed electron elliptic flow v_2 at 54.4 GeV and 27 GeV at RHIC. As the right panel 53 of Fig. 4 shows, the v_2 of heavy-flavor decayed electrons in Au+Au collisions at $\sqrt{s_{NN}} = 54.4$ GeV 54 (blue dots) is comparable to that of STAR previous published results at $\sqrt{s_{\rm NN}} = 200$ GeV (dark 55 stars) [7]. This indicates that the heavy flavor quarks experience a similar collectivity at 54.4 GeV 56 as at top RHIC energy. The results from Au+Au collisions at $\sqrt{s_{NN}} = 27$ GeV are shown as green 57 squares, with a hint of smaller heavy-flavor decayed electron v_2 than those from 54.4 GeV and 200 58 GeV. 59

HFT also allows the direct reconstruction of open-charm mesons at STAR. In 2019 STAR 60 reported that D^0 mesons are significantly suppressed in Au+Au collisions with respect to p+p 61 collisions at $\sqrt{s_{\text{NN}}}$ = 200 GeV [8]. Figure 5 shows recent measurements of the yield ratios of D^{\pm} 62 and D_s^{\pm} to D^0 . The $(D^+ + D^-)/(D^0 + \overline{D^0})$ yield ratio is consistent with PYTHIA 8 calculation, 63 indicating that D^{\pm} experiences a similar level of suppression as D^0 in the Au+Au collisions. On 64 the other hand, the $(D_s^+ + D_s^-)/(D^0 + \overline{D^0})$ yield ratio is significantly higher than the PYTHIA 65 8 calculation for all applicable $p_{\rm T}$ region and in different centrality bins, consistent with the 66 expectation of coalescence hadronization of charm quarks with enhanced strange quarks [9]. 67

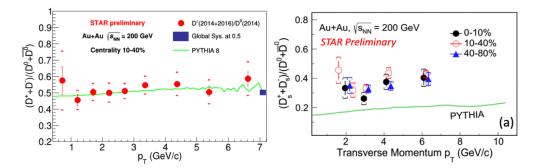


Figure 5: (*Color online*) The ratio of $(D^+ + D^-)/(D^0 + \overline{D^0})$ (left panel) and $(D_s^+ + D_s^-)/(D^0 + \overline{D^0})$ (right panel) as a function of p_T measured in Au+Au collisions at $\sqrt{s_{NN}} = 200$ GeV, compared to PYTHIA 8 calculations (green curves). The vertical bars and brackets denote the statistical and systematic uncertainties, respectively.

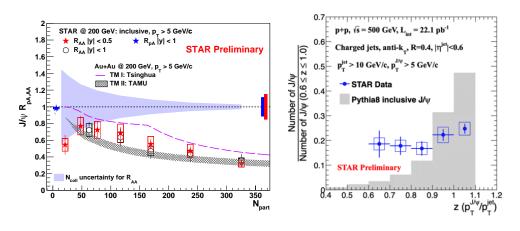


Figure 6: (*Color online*) The left panel shows the R_{pA} of inclusive J/ψ (blue star) compared to the STAR published R_{AA} (open circles [11] and red stars [12]). The right panel shows the *z* distribution of inclusive J/ψ meson produced within a jet (blue dots) measured in p+p collisions at $\sqrt{s} = 200$ GeV compared to the PYTHIA8 calculation (gray filled histogram). The vertical bars and boxes denote the statistical and systematic uncertainties, respectively.

The latest $J/\psi R_{pA}$ at high $p_T (p_T > 5 \text{ GeV/c})$ measured with the data taken in 2015 for p+p 68 and p+Au collisions, shown as the blue star in the left panel of Fig. 6, is consistent with unity. 69 This indicates that the strong suppression of high $p_T J/\psi$ observed in Au+Au collisions (open 70 circles and red stars) [11, 12] is dominantly due to the hot nuclear matter effects instead of the cold 71 nuclear matter effects. Although the J/ψ meson was discovered more than four decades ago, its 72 production mechanism still remains a mystery. A recent theoretical work suggests that measuring 73 J/ψ production in jets could help distinguish different J/ψ production mechanisms, and potentially 74 be used to constrain the long-distance-matrix-elements, a set of supposedly universal constants, 75 in the NRQCD calculations [13]. The first measurement of J/ψ in jets at RHIC is shown in the 76 right panel of Fig. 6, which shows a clearly different trend of $z(J/\psi)$ compared to that from the 77 leading-order NRQCD-based PYTHIA 8 calculation. This indicates the J/ψ production in jets is 78 less isolated in data than the PYTHIA 8 prediction. 79

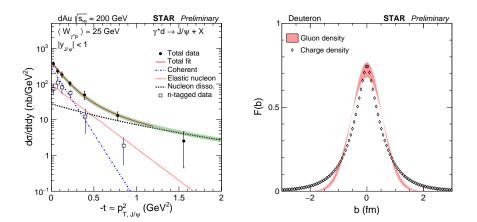
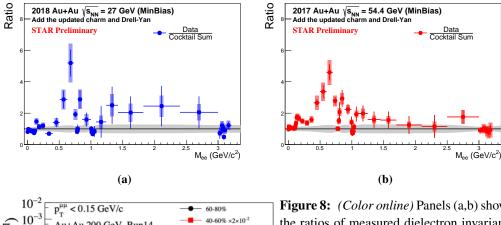


Figure 7: (*Color online*) The differential cross sections of photo-produced J/ψ off the deuteron as a function of p_T^2 of J/ψ (black dots for inclusive data, open squares for neutron tagged data) are shown in the left panel. The contributions of coherent diffractive production, incoherent diffractive production (elastic) and the nucleon dissociations are shown in dotted curves. The gluon density F(b) as a function of the impact parameter *b* is compared to the charge density distribution as shown in the right panel.

 J/ψ production in the ultra-peripheral collisions (UPC) probes the gluon density distributions 80 inside the nucleons and nuclei. The left panel of Fig. 7 shows the differential cross section $d\sigma/dt$ of 81 photo-produced J/ψ off the deuteron as a function of the momentum transfer -t (approximated by 82 the p_T^2 of J/ψ) with a photon-nucleon center-of-mass energy $\langle W_{\gamma^* p} \rangle \approx 25$ GeV. Data are shown as 83 black dots, which include three main contributions: the coherent diffractive production, incoherent 84 diffractive production without breaking the nucleon, and the nucleon dissociation. By performing 85 the template fitting of different contributions, the slope of the coherent diffractive component is 86 extracted, which is closely related to the deuteron size. The gluon density F(b) as a function of the 87 impact parameter b is extracted by a Fourier transformation based on the slope parameter, and is 88 shown as the gray band in the right panel of Fig. 7. It is found to be wider than the charge density 89 distribution of the deuteron (shown in the same figure). 90

91 3. Electroweak probes

Dilepton production has been proposed as an excellent probe to the chiral symmetry restoration 92 and the thermal properties of the hot medium produced in the heavy-ion collisions. The large Au+Au 93 datasets taken at 54.4 GeV (2017) and 27 GeV (2018) greatly improve the precision of the dielectron 94 measurements at these collision energies. The ratios of measured dielectron invariant mass spectra 95 to the cocktail in Au+Au collisions at $\sqrt{s_{NN}}$ = 27 GeV and 54.4 GeV are shown in the top two panels 96 of Fig. 8. The ongoing analyses with these two datasets and the future analyses using the datasets 97 from STAR BES-II will allow us to study the in-medium modification of ρ vector meson for $p_{\rm T}$, 98 centrality and beam-energy dependences, and carry out a potential temperature measurement from 99 the thermal radiation in the intermediate mass region $(M_{\phi} < M_{ee} < M_{J/\psi})$, where an enhancement 100 to cocktail is indicated in 27 GeV data as shown in Fig. 8a). 101



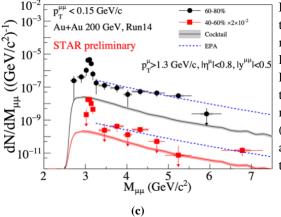


Figure 8: (*Color online*) Panels (a,b) show the ratios of measured dielectron invariant mass spectra to the cocktail in Au+Au collisions at $\sqrt{s_{NN}} = 27$ GeV and 54.4 GeV. Panel (c) shows the low $p_T M_{\mu\mu}$ compared to the cocktail (black curve) and the EPA model calculations [15]. The vertical bars (shaded boxes) show the statistical (systematic) uncertainties. The gray band shows the cocktail uncertainties.

In 2018, STAR reported the first measurement of the e^+e^- pair enhancement compared to the 102 cocktail in the mass region of $0.4 < M_{ee} < 2.6 \text{ GeV}/c^2$ at very low $p_T (p_T < 0.15 \text{ GeV/c})$ region 103 in non-central Au+Au collisions at $\sqrt{s_{NN}} = 200$ GeV and U+U collisions at $\sqrt{s_{NN}} = 193$ GeV [14]. 104 This enhancement was found to be consistent with the expectation of the photon-photon interactions 105 in these collisions. The data taken in 2014 for Au+Au collisions at $\sqrt{s_{\text{NN}}}$ = 200 GeV with the Muon 106 Telescope Detector (MTD) allow a study of the same physics process using low- $p_T \mu^+ \mu^-$ pairs. The 107 new measurements shown in Fig. 8c exhibit the similar enhancement as in e^+e^- pairs, extending to 108 a higher mass range of $3.2 < M_{ee} < 7.5 \text{ GeV}/c^2$. The observed enhancement can be well described 109 by the equivalent photon approximation model calculation [15]. 110

4. Summary and Outlook

In this conference, STAR has presented latest results from different collision systems (p+p, 112 p+Au and Au+Au) and different collision energies from 500 GeV for p+p collisions down to 27 113 GeV for Au+Au collisions. The main upgrades of the STAR experiment in the BES-II program 114 include the inner TPC sectors (iTPC), the Event Plane detector (EPD) and the end-cap Time Of 115 Flight detector (eTOF), installed in the last three years. They improve and extend STAR's tracking 116 and particle identification capabilities to lower $p_{\rm T}$ and higher η , and enable the determination of 117 the event plane at forward rapidity. While the data taking of BES-II is still ongoing, data analyses 118 have already started and the physics results will be delivered soon. After twenty years of successful 119

- ¹²⁰ operation, STAR still keeps evolving with new upgrades. The next upgrades will happen at the
- forward (2.5 < η < 4) region beyond 2021, consisting of trackers (silicon microstrip tracker and
- small-strip Thin Gap Chamber) and calorimeters (ECAL and HCAL). These upgrades will allow us
- to study the proton spin structure, Drell-Yan process, direct photon production, jet correlation and
- offer unique capability for investigating the origin of Λ global polarization in Au+Au collisions.

125 **References**

- ¹²⁶ [1] J. Adam *et al.* [STAR], [arXiv:2006.00582 [nucl-ex]].
- [2] B. Abelev *et al.* [ALICE], JHEP **03**, 013 (2014) [arXiv:1311.0633 [nucl-ex]].
- [3] J. Adams *et al.* [STAR], Phys. Rev. Lett. **91**, 172302 (2003) [arXiv:nucl-ex/0305015 [nucl-ex]].
- ¹²⁹ [4] G. Aad *et al.* [ATLAS], JHEP **09**, 050 (2015) [arXiv:1504.04337 [hep-ex]].
- ¹³⁰ [5] L. Adamczyk *et al.* [STAR], Phys. Lett. B **760**, 689-696 (2016) [arXiv:1604.01117 [nucl-ex]].
- ¹³¹ [6] A. J. Larkoski, S. Marzani, G. Soyez and J. Thaler, JHEP **05**, 146 (2014) [arXiv:1402.2657 ¹³² [hep-ph]].
- ¹³³ [7] L. Adamczyk *et al.* [STAR], Phys. Rev. C **95**, no.3, 034907 (2017) [arXiv:1405.6348 [hep-ex]].
- ¹³⁴ [8] J. Adam *et al.* [STAR], Phys. Rev. C **99**, no.3, 034908 (2019) [arXiv:1812.10224 [nucl-ex]].
- [9] M. He, R. J. Fries and R. Rapp, Phys. Rev. Lett. 110, no.11, 112301 (2013) [arXiv:1204.4442
 [nucl-th]].
- ¹³⁷ [10] S. Cao, G. Y. Qin and S. A. Bass, Phys. Rev. C **92**, no.2, 024907 (2015) [arXiv:1505.01413 ¹³⁸ [nucl-th]].
- ¹³⁹ [11] L. Adamczyk *et al.* [STAR], Phys. Lett. B **722**, 55-62 (2013) [arXiv:1208.2736 [nucl-ex]].
- ¹⁴⁰ [12] J. Adam *et al.* [STAR], Phys. Lett. B **797**, 134917 (2019) [arXiv:1905.13669 [nucl-ex]].
- [13] Z. B. Kang, J. W. Qiu, F. Ringer, H. Xing and H. Zhang, Phys. Rev. Lett. 119, no.3, 032001
 (2017) [arXiv:1702.03287 [hep-ph]].
- ¹⁴³ [14] J. Adam *et al.* [STAR], Phys. Rev. Lett. **121**, no.13, 132301 (2018) [arXiv:1806.02295 [hep-¹⁴⁴ ex]].
- [15] W. Zha, J. D. Brandenburg, Z. Tang and Z. Xu, Phys. Lett. B 800, 135089 (2020)
 [arXiv:1812.02820 [nucl-th]].