



TeV emission from FSRQs: the first systematic and unbiased survey

Patel, S. R.^{*a*,*} **on behalf of the VERITAS Collaboration** (a complete list of authors can be found at the end of the proceedings)

^aDeutsches Elektronen-Synchrotron DESY, Platanenallee 6, D-15738 Zeuthen, Germany E-mail: sonal.patel@desy.de

Flat spectrum radio quasars (FSRQs) have been detected at TeV energies by ground-based atmospheric Cherenkov telescopes mainly during flaring states. VERITAS is carrying out the first systematic and unbiased search for TeV emissions from a set of FSRQs. Fermi-LAT-detected FS-RQs with positive declinations and extrapolated fluxes from the 3FHL catalog exceeding 1% Crab at >200 GeV after correcting for EBL absorption were selected for this survey, resulting in eight targets. Additionally, four FSRQs that were already detected at TeV energies are also included in this survey. In an unbiased fashion, the observations of 12 FSRQs, even without detection, will provide the first constraints on their duty cycle of TeV emission. We report the results from four of the 12 FSRQs observed during 2020-21 season in this work. For these sources, we also show the results from nearly simultaneous *Fermi*-LAT observations.

37th International Cosmic Ray Conference (ICRC 2021) July 12th – 23rd, 2021 Online – Berlin, Germany

*Presenter

[©] Copyright owned by the author(s) under the terms of the Creative Commons Attribution-NonCommercial-NoDerivatives 4.0 International License (CC BY-NC-ND 4.0).

1. Introduction

Blazars, an ever-surprising class of active galactic nuclei, show two broad humps in the broadband spectral energy distributions (SEDs). The first low-frequency hump is attributed to synchrotron emission from relativistic electrons, gyrating in the magnetic field of the jet. Blazars can be classified depending on the location of the synchrotron emission peak in the SEDs. The synchrotron emission peak of BL Lacs lies within the infrared-to-X-ray frequency range, while that of FSRQs lies mostly within the infrared-optical frequency range. The origin of the higher frequency hump in SEDs is usually considered as inverse Compton (IC) scattering of relativistic electrons on the synchrotron photons (Synchrotron Self Compton, SSC) or the photons external to the jet (External Compton, EC). The external photon field for Comptonization are mostly associated with the accretion disk [10], broad-line region (BLR) or dusty torus (DT) [5, 34]. The SSC emission is generally used to explain the high-frequency hump in BL Lacs, while EC emission is preferred for FSRQs due to the presence of seed photons in the circumnuclear environment of these sources, evident from characteristic emission lines in their optical spectra. Alternatively, in the hadronic scenario, it is possible to produce high energy γ -ray via $p\gamma$ interaction followed by proton synchrotron or neutral pion decay processes [6, 21, 22, 29]. Recently, it has been shown that FSRQs are expected to be sources of astrophysical neutrinos in the sub-EeV range [33].

Generally FSRQs are located at larger distances compared to BL Lacs [13]. The attenuation of very high energy γ -ray from these distant objects due to scattering on the extra-galactic background light and possible intrinsic spectral cutoff above GeV energies [12] make their detection difficult by the current generation of ground-based imaging atmospheric Cherenkov telescopes (IACTs), namely the High Energy Stereoscopic System [H.E.S.S., 35], Major Atmospheric Gamma Imaging Cherenkov Telescope [MAGIC, 3] and Very Energetic Radiation Imaging Telescope Array System [VERITAS, 32]. So far a total of eight FSRQs are detected at TeV energies by these three major ground-based γ -ray detectors and are listed in Table 1. All of them were detected during high flux states, except PKS 1510-089, from which TeV emission has also been seen in its low flux state [19].

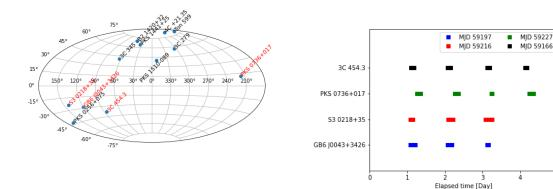
Source Name	Z	Detected by	Reference
PKS 1222+216	0.43	MAGIC, VERITAS	[16, 28]
Ton 599	0.73	MAGIC, VERITAS	[26, 31]
PKS 1441+25	0.94	MAGIC, VERITAS	[25, 30]
3C 279	0.54	H.E.S.S., MAGIC	[8, 18]
PKS 1510-089	0.36	H.E.S.S., MAGIC	[9, 14]
B2 1420+32	0.68	MAGIC	[27]
\$3 0218+357	0.94	MAGIC	[24]
PKS 0736+017	0.19	H.E.S.S.	[15]

Table 1: FSRQs detected by major IACTs.

In this work, we present the results from VERITAS observations of four FSRQs: GB6 J0043+342, S3 0218+35, PKS 0736+017 and 3C 454.3. These observations are part of the survey of TeV emission from FSRQs, which is discussed in section 2. The details of observation and data analysis are mentioned in section 3. We then discuss our results in section 4.

2. VERITAS survey of TeV emission from FSRQs

We have selected 12 FSRQs showing relatively hard GeV spectra in this survey, as shown in Figure 1(a). The sample includes eight sources with positive declination having an extrapolated 3FHL catalog flux in excess of 1% of the Crab at 200 GeV after taking into account EBL absorption [11]. The remaining four FSRQs were already detected at TeV energies: PKS 0736+017 and B2 1420+32 have northern declination but extrapolated fluxes <1% Crab, and 3C 279 and PKS 1510-089 are among the most active TeV blazars but culminate below 60° elevation for VERITAS.



(a) Sources included in the survey are shown on galactic coordinate system. This work presents the results from the sources shown in red text.

(b) VERITAS observations of four sources during 2020-21 season. The legends correspond to the starting MJD on the horizontal axis for each source.

Figure 1: VERITAS survey of TeV emission from FSRQs

For each of these sources, eight hours of observation split over two consecutive nights, if possible, were requested. Our goal was to achieve the deepest possible VERITAS instantaneous sensitivity without compromising the energy threshold by going to too low an elevation. Four of these sources were observed during the season of 2020-21, with observations spanning three nights for GB6 J0043+3426 and S3 0218+35, and four nights for PKS 0736+017 and 3C 454.3, as shown in Figure 1(b).

The data set of this survey aims to provide the first unbiased characterisations of TeV emission from the jets of FSRQs. A subset of these observations that yields non-detection will constrain the extrapolation of the LAT fluxes for these sources, as shown in the present work. The quantification of possible spectral breaks is necessary to accommodate the VERITAS upper limits, which will provide valuable constraints to the dominant cooling mechanism of the highest-energy electrons in the emitting plasma, and could identify the energy of the seed photon field for Compton upscattering. Additional value of the resulting data set comes from the systematic acquisition of TeV data on a small but representative population of FSRQs. Even if no clear detection comes out of this study, it would already provide the first quantitative statement on the very limited duty cycle of TeV emission from the population of FSRQs.

3. Observation and Data analysis

VERITAS is one of the most sensitive ground-based γ -ray detectors. It is located at the Fred Lawrence Whipple Observatory in southern Arizona (31 40N, 110 57W, 1.3km a.s.l.). It is sensitive to γ -ray emission in the energy range, 100 GeV to >30 TeV. The VERITAS array has four 12 m diameter, 12 m focal length imaging atmospheric Cherenkov telescopes. Each telescope has a Davies-Cotton design segmented mirror dish of 345 facets and focuses the Cherenkov light from particle showers onto a pixellated camera having 499 PMTs and a total field of view of 3.5°. The current configuration of the array can detect an object having 1% Crab Nebula flux in ~25 hours with energy resolution of 15-25%. For a 1 TeV photon, the 68% containment radius is < 0.1°, with a pointing accuracy of <50". As a part of the blazar monitoring program, VERITAS has collected ~30 hr of good quality data from four FSRQs during 2020-21. The VERITAS software EventDisplay [17, 20] based on image parameters and boosted decision trees for gamma hadron separation was used to analyse these data. Data were also analysed and compared with a second independent VERITAS software.

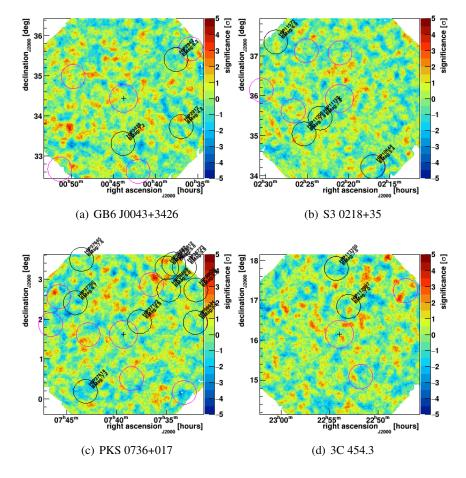


Figure 2: Significance maps of four FSRQs studied in this work. The circles indicate the regions excluded for background estimation. The excluded regions are the source region and stars brighter than eighth magnitudes.

The high energy data in the energy range from 0.1-300 GeV were obtained from the Large

Area Telescope on board *Fermi* satellite [*Fermi*-LAT, 4] which is a pair conversion γ -ray telescope orbiting in space since 2008 August. Data over a period of two months centered on the VERITAS observations were used in this work. These data were analysed using Fermitools-1.2.23 and Fermipy-0.17.4 [36]. For all four sources, the events were extracted from the region of interest (ROI) of 15° centred around source position. To avoid the contamination of background γ rays from Earth's limb, a zenith angle cut of 90° was applied. To select the good time interval a filter of '(DATAQUAL>0)&&(LATCONFIG==1)' was applied. The likelihood analysis [7, 23] was performed, along with the galactic diffuse emission and the isotropic background models, and post-launch instrument response function (P8R3_SOURCE_V2v1). The models used for these four sources were as given in the 4FGL catalog [1] – a log parabola for GB6 J0043+3426, S3 0218+35 and PKS 0736+017, and a power law with exponential cut off for 3C 454.3.

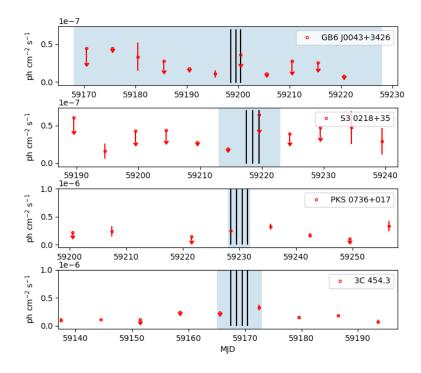


Figure 3: 0.1-300 GeV *Fermi*-LAT light curves around VERITAS observations shown in black lines. The shaded regions correspond to the period of time-averaged LAT SED, shown in 4. The test statistics of the averaged flux over shaded regions are, ~17, ~25, ~34, and ~58, for GB6 J0043+3426, S3 0218+35, PKS 0736+017, and 3C 454.3, respectively.

4. Results

Results from the VERITAS analysis are shown in Table 2 and significance sky maps are shown in Figure 2, for all four sources. It can be seen that none of these sources were detected during the observations carried out in 2020-21 season. We compute the 95% flux upper limit (UL) assuming a power law model with spectral index of -3.5. Since VERITAS' operating energy range overlaps the high end of the *Fermi*-LAT energy band, we also analysed the high energy *Fermi*-LAT data. To

have *Fermi*-LAT SEDs as simultaneous as possible, we choose the periods around the VERITAS observations such that test statistics (TS) over 0.1-300 GeV is $\gtrsim 25$. These periods are shown in Figure 3. All sources met the chosen criteria, except GB6 J0043+3426, for which data averaged over the period of two months did not pass this TS thresholds.

Source	Observation	Live time	Significance	Energy threshold	Flux (above E_{th})
	period [MJD]	[min]	σ	E_{th} [GeV]	$10^{-12} \text{ cm}^{-2} \text{ s}^{-1}$ (% Crab)
GB6 J0043+3426	59198-59201	~425	0.53	~170	<5.74 (~1.6)
S3 0218+35	59217-59220	~438	-0.09	~170	<3.66 (~1.0)
PKS 0736+017	59228-59232	~564	-0.92	~240	<0.97 (~0.27)
3C 454.3	59167-59171	~367	-1.28	~180	<1.26 (~0.35)

Table 2: Analysis results for the season 2020-21

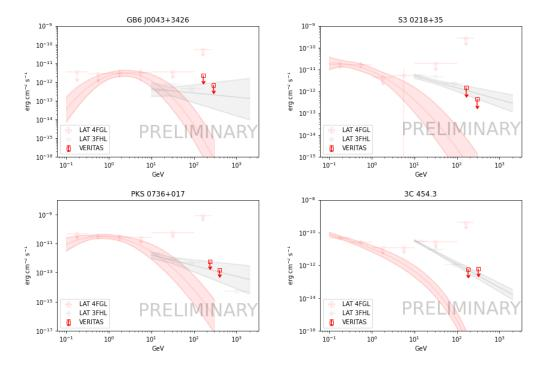


Figure 4: VERITAS upper limits at energy threshold and decorrelation energy.

Figure 4 shows the observed SEDs of the four sources, with the VERITAS 95% UL at the energy threshold and decorrelation energy. The power law spectra from 10 GeV to 2 TeV are also shown from the 3FHL catalog [2]. The spectral indices as given in the catalog are 2.22±0.48, 2.54±0.17, 2.74±0.43 and 3.44±0.13, for GB6 J0043+3426, S3 0218+35, PKS 0736+017, and 3C 454.3, respectively. There was no significant detection of γ -ray from any of these four sources above VERITAS energy threshold. However, the additional observations of these sources and remaining sources from the sample in the next season will help in providing stringent constrains on energy spectra above ~200 GeV, where VERITAS has better point source sensitivity than the *Fermi*-LAT.

Acknowledgements

This research is supported by grants from the U.S. Department of Energy Office of Science, the U.S. National Science Foundation and the Smithsonian Institution, by NSERC in Canada, and by the Helmholtz Association in Germany. This research used resources provided by the Open Science Grid, which is supported by the National Science Foundation and the U.S. Department of Energy's Office of Science, and resources of the National Energy Research Scientific Computing Center (NERSC), a U.S. Department of Energy Office of Science User Facility operated under Contract No. DE-AC02-05CH11231. We acknowledge the excellent work of the technical support staff at the Fred Lawrence Whipple Observatory and at the collaborating institutions in the construction and operation of the instrument.

References

- [1] Abdollahi, S., Acero, F., Ackermann, M., et al. 2020, ApJS, 247, 33, doi: 10.3847/ 1538-4365/ab6bcb
- [2] Ajello, M., Atwood, W. B., Baldini, L., et al. 2017, ApJS, 232, 18, doi: 10.3847/1538-4365/ aa8221
- [3] Aleksić, J., Ansoldi, S., Antonelli, L. A., et al. 2016, Astroparticle Physics, 72, 76, doi: 10. 1016/j.astropartphys.2015.02.005
- [4] Atwood, W. B., Abdo, A. A., Ackermann, M., et al. 2009, ApJ, 697, 1071, doi: 10.1088/ 0004-637X/697/2/1071
- [5] Błażejowski, M., Sikora, M., Moderski, R., & Madejski, G. M. 2000, ApJ, 545, 107, doi: 10. 1086/317791
- [6] Böttcher, M., Reimer, A., Sweeney, K., & Prakash, A. 2013, ApJ, 768, 54, doi: 10.1088/ 0004-637X/768/1/54
- [7] Cash, W. 1979, ApJ, 228, 939, doi: 10.1086/156922
- [8] Cerruti, M., Böttcher, M., Chakraborty, N., et al. 2017, in American Institute of Physics Conference Series, Vol. 1792, 6th International Symposium on High Energy Gamma-Ray Astronomy, 050029
- [9] Cortina, J. 2012, The Astronomer's Telegram, 3965, 1
- [10] Dermer, C. D., & Schlickeiser, R. 1993, ApJ, 416, 458, doi: 10.1086/173251
- [11] Domínguez, A., Primack, J. R., Rosario, D. J., et al. 2011, MNRAS, 410, 2556, doi: 10. 1111/j.1365-2966.2010.17631.x
- [12] Ghisellini, G., Celotti, A., Fossati, G., Maraschi, L., & Comastri, A. 1998, MNRAS, 301, 451, doi: 10.1046/j.1365-8711.1998.02032.x
- [13] Ghisellini, G., Tavecchio, F., Foschini, L., et al. 2010, MNRAS, 402, 497, doi: 10.1111/j. 1365-2966.2009.15898.x
- [14] H. E. S. S. Collaboration, Abramowski, A., Acero, F., et al. 2013, A&A, 554, A107, doi: 10. 1051/0004-6361/201321135
- [15] H. E. S. S. Collaboration, Abdalla, H., Adam, R., et al. 2020, 633, A162, doi: 10.1051/ 0004-6361/201935906

- [16] Holder, J. 2014, The Astronomer's Telegram, 5981, 1
- [17] Krause, M., Pueschel, E., & Maier, G. 2017, Astroparticle Physics, 89, 1, doi: https: //doi.org/10.1016/j.astropartphys.2017.01.004
- [18] MAGIC Collaboration, Albert, J., Aliu, E., et al. 2008, Science, 320, 1752, doi: 10.1126/ science.1157087
- [19] MAGIC Collaboration, Acciari, V. A., Ansoldi, S., et al. 2018, A&A, 619, A159, doi: 10. 1051/0004-6361/201833618
- [20] Maier, G., & Holder, J. 2017, in International Cosmic Ray Conference, Vol. 301, 35th International Cosmic Ray Conference (ICRC2017), 747
- [21] Mannheim, K., & Biermann, P. L. 1992, A&A, 253, L21
- [22] Mastichiadis, A., & Kirk, J. G. 1995, A&A, 295, 613
- [23] Mattox, J. R., Bertsch, D. L., Chiang, J., et al. 1996, ApJ, 461, 396, doi: 10.1086/177068
- [24] Mirzoyan, R. 2014, The Astronomer's Telegram, 6349, 1
- [25] —. 2015, The Astronomer's Telegram, 7416, 1
- [26] —. 2017, The Astronomer's Telegram, 11061, 1
- [27] —. 2020, The Astronomer's Telegram, 13412, 1
- [28] Mose Mariotti, M. 2010, The Astronomer's Telegram, 2684, 1
- [29] Mücke, A., & Protheroe, R. J. 2001, Astroparticle Physics, 15, 121, doi: 10.1016/ S0927-6505(00)00141-9
- [30] Mukherjee, R. 2015, The Astronomer's Telegram, 7433, 1
- [31] Mukherjee, R., & VERITAS Collaboration. 2017, The Astronomer's Telegram, 11075, 1
- [32] Park, N., & VERITAS Collaboration. 2015, in International Cosmic Ray Conference, Vol. 34, 34th International Cosmic Ray Conference (ICRC2015), 771
- [33] Righi, C., Palladino, A., Tavecchio, F., & Vissani, F. 2020, A&A, 642, A92, doi: 10.1051/ 0004-6361/202038301
- [34] Sikora, M., Begelman, M. C., & Rees, M. J. 1994, ApJ, 421, 153, doi: 10.1086/173633
- [35] Trichard, C., Fiasson, A., Maurin, G., & Lamanna, G. 2015, in International Cosmic Ray Conference, Vol. 34, 34th International Cosmic Ray Conference (ICRC2015), 1028
- [36] Wood, M., Caputo, R., Charles, E., et al. 2017, in International Cosmic Ray Conference, Vol. 301, 35th International Cosmic Ray Conference (ICRC2017), 824

Full Authors List: VERITAS Collaboration

C. B. Adams¹, A. Archer², W. Benbow³, A. Brill¹, J. H. Buckley⁴, M. Capasso⁵, J. L. Christiansen⁶, A. J. Chromey⁷, M. Errando⁴, A. Falcone⁸, K. A. Farrell⁹, Q. Feng⁵, G. M. Foote¹⁰, L. Fortson¹¹, A. Furniss¹², A. Gent¹³, G. H. Gillanders¹⁴, C. Giuri¹⁵, O. Gueta¹⁵, D. Hanna¹⁶, O. Hervet¹⁷, J. Holder¹⁰, B. Hona¹⁸, T. B. Humensky¹, W. Jin¹⁹, P. Kaaret²⁰, M. Kertzman², T. K. Kleiner¹⁵, S. Kumar¹⁶, M. J. Lang¹⁴, M. Lundy¹⁶, G. Maier¹⁵, C. E McGrath⁹, P. Moriarty¹⁴, R. Mukherjee⁵, D. Nieto²¹, M. Nievas-Rosillo¹⁵, S. O'Brien¹⁶, R. A. Ong²², A. N. Otte¹³, S. R. Patel¹⁵, S. Patel²⁰, K. Pfrang¹⁵, M. Pohl^{23,15}, R. R. Prado¹⁵, E. Pueschel¹⁵, J. Quinn⁹, K. Ragan¹⁶, P. T. Reynolds²⁴, D. Ribeiro¹, E. Roache³, J. L. Ryan²², I. Sadeh¹⁵, M. Santander¹⁹, G. H. Sembroski²⁵, R. Shang²², D. Tak¹⁵, V. V. Vassiliev²², A. Weinstein⁷, D. A. Williams¹⁷, and T. J. Williamson¹⁰

¹Physics Department, Columbia University, New York, NY 10027, USA ²Department of Physics and Astronomy, DePauw University, Greencastle, IN 46135-0037, USA ³Center for Astrophysics | Harvard & Smithsonian, Cambridge, MA 02138, USA ⁴Department of Physics, Washington University, St. Louis, MO 63130, USA ⁵Department of Physics and Astronomy, Barnard College, Columbia University, NY 10027, USA ⁶Physics Department, California Polytechnic State University, San Luis Obispo, CA 94307, USA ⁷Department of Physics and Astronomy, Iowa State University, Ames, IA 50011, USA ⁸Department of Astronomy and Astrophysics, 525 Davey Lab, Pennsylvania State University, University Park, PA 16802, USA 9School of Physics, University College Dublin, Belfield, Dublin 4, Ireland ¹⁰Department of Physics and Astronomy and the Bartol Research Institute, University of Delaware, Newark, DE 19716, USA ¹¹School of Physics and Astronomy, University of Minnesota, Minneapolis, MN 55455, USA ¹²Department of Physics, California State University - East Bay, Hayward, CA 94542, USA 13 School of Physics and Center for Relativistic Astrophysics, Georgia Institute of Technology, 837 State Street NW, Atlanta, GA 30332-0430 14 School of Physics, National University of Ireland Galway, University Road, Galway, Ireland ¹⁵DESY, Platanenallee 6, 15738 Zeuthen, Germany ¹⁶Physics Department, McGill University, Montreal, QC H3A 2T8, Canada ¹⁷Santa Cruz Institute for Particle Physics and Department of Physics, University of California, Santa Cruz, CA 95064, USA ¹⁸Department of Physics and Astronomy, University of Utah, Salt Lake City, UT 84112, USA ¹⁹Department of Physics and Astronomy, University of Alabama, Tuscaloosa, AL 35487, USA ²⁰Department of Physics and Astronomy, University of Iowa, Van Allen Hall, Iowa City, IA 52242, USA ²¹Institute of Particle and Cosmos Physics, Universidad Complutense de Madrid, 28040 Madrid, Spain ²²Department of Physics and Astronomy, University of California, Los Angeles, CA 90095, USA ²³Institute of Physics and Astronomy, University of Potsdam, 14476 Potsdam-Golm, Germany ²⁴Department of Physical Sciences, Munster Technological University, Bishopstown, Cork, T12 P928, Ireland ²⁵Department of Physics and Astronomy, Purdue University, West Lafayette, IN 47907. USA