



Models with (broken) \mathbb{Z}_2 symmetries

Tania Robens^{*a,b,**}

^aDivision of Theoretical Physics, Rudjer Boskovic Institute Bijenicka cesta 54, 10000 Zagreb, Croatia

^bTheoretical Physics Department, CERN 1211 Geneva 23, Switzerland

E-mail: trobens@irb.hr

I discuss the allowed parameter space as well as collider prospects of several new physics models containing (broken) \mathbb{Z}_2 symmetries. I focus on effects of current constraints on these, and touch on several future collider options.

RBI-ThPhys-2022-05, CERN-TH-2022-019

7th Symposium on Prospects in the Physics of Discrete Symmetries (DISCRETE 2020-2021) 29th November - 3rd December 2021 Bergen, Norway

*Speaker

[©] Copyright owned by the author(s) under the terms of the Creative Commons Attribution-NonCommercial-NoDerivatives 4.0 International License (CC BY-NC-ND 4.0).

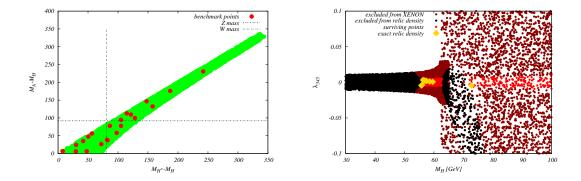


Figure 1: Left: Masses are requested to be quite degenerate after all constraints have been taken into account. In the $(M_{H^{\pm}} - M_H, M_A - M_H)$ plane (taken from [3]). Right: Interplay of signal strength and relic density constraints in the (M_H, λ_{345}) plane, using XENON1T results, with golden points labelling those points that produce exact relic density (taken from [2]).

1. Introduction

In this manuscript, I present several models containing (unbroken) \mathbb{Z}_2 symmetries. I focus on the effects of current constraints on these models as well as predictions for current and future collider machines. More detailed discussions can be found e.g. in [1–4] for the Inert Doublet Model (IDM) and [5, 6] for the Two Real Singlet Model (TRSM), respectively.

2. Inert Doublet Model

The Inert Doublet Model is a two Higgs doublet model (2HDM) that obeys a discrete \mathbb{Z}_2 symmetry that is unbroken, inducing a dark matter candidate that stems from the second doublet [7–9]. The model features four additional scalar states *H*, *A*, *H*[±], and has in total 7 free parameters prior to electroweak symmetry breaking

$$v, m_h, \underbrace{m_H, m_A, m_{H^{\pm}}}_{\text{second doublet}}, \lambda_2, \lambda_{345} \equiv \lambda_3 + \lambda_4 + \lambda_5, \tag{1}$$

where the λ_i s are standard couplings appearing in the 2HDM potential. Two parameters (m_h and v) are fixed by current measurements. The model is subject to a large number of experimental and theoretical constraints [1–4, 10]. A general feature is a relatively strong degeneracy between the additional masses of the second doublet, as well as a minimal mass scale for the dark matter candidate resulting from a combination of relic density and signal strength measurement constraints (see [1, 4] for a detailed discussion). These features are displayed in figure 1.

2.1 Sensitivity study at current and future colliders

I here present the results derived in [4]. In that work, a sensitivity comparison for selected benchmark points [3, 4, 11] using a simple counting criteria was used, where a benchmark point is considered reachable if at least 1000 signal events are produced using nominal luminosity of the respective collider (c.f. also [12]). The results are presented in table 1, with the accompagnying figures, displaying production cross sections for pair-production of the novel scalars at various

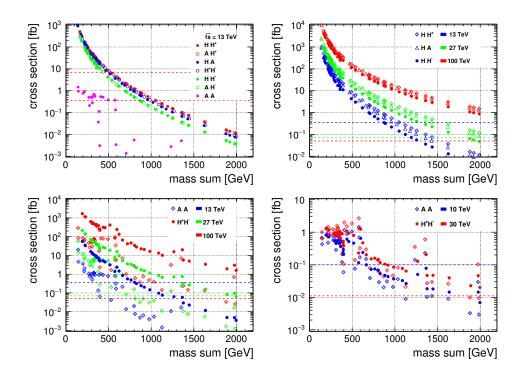


Figure 2: Predictions for production cross sections for various processes and collider options. *Top left:* Predictions for various pair-production cross sections for a pp collider at 13 TeV, as a function of the mass sum of the produced particles. *Top right:* Same for various center-of-mass energies. *Bottom left:* VBF-type production of *AA* and H^+H^- at various center-of-mass energies for pp colliders. *Bottom right:* Same for $\mu^+\mu^-$ colliders. Taken from [4]. The lines correspond to the cross-sections required to produce at least 1000 events using the respective design luminosity.

collider options and center-of-mass energies in figure 2, taken from [4]. We here have used Madgraph5 [13] with a UFO input file from [14] for cross-section predictions. Results for CLIC were taken from [11, 15].

3. Two Real Singlet Model

I now turn to the model introduced in [5]. In this model, the scalar sector of the Standard Model (SM) is extended by two real scalars obeying a discrete $\mathbb{Z}_2 \otimes \mathbb{Z}'_2$ symmetry. Both fields acquire a vacuum expectation value (vev), softly breaking the above symmetries and leading to mixing between all scalar states. The model is characterized by 9 parameters after electroweak symmetry breaking, m_1 , m_2 , m_3 , v, v_X , v_S , θ_{hS} , θ_{hX} , θ_{SX} , where m_i , v, θ denote masses¹, vevs, and mixing angles. One mass $m \sim 125$ GeV and $v \sim 246$ GeV are fixed by current measurements.

In [5], various benchmark planes (BPs) where proposed within this model, allowing for novel production and decay processes, including decay chains which by that time had not been investigated by the LHC experiments, $pp \rightarrow h_3 \rightarrow h_1 h_2$, $pp \rightarrow h_a \rightarrow h_b h_b$, where for the symmetric decays we assume none of the scalars corresponds to the SM-like 125 GeV resonance.

¹We use the convention $m_1 \leq m_2 \leq m_3$.

collider	all others	AA	AA +VBF	
HL-LHC	1 TeV	200-600 GeV	500-600 GeV	
HE-LHC	2 TeV	400-1400 GeV	800-1400 GeV	
FCC-hh	2 TeV	600-2000 GeV	1600-2000 GeV	
CLIC, 3 TeV	2 TeV	-	300-600 GeV	
μμ, 10 TeV	2 TeV	-	400-1400 GeV	
$\mu\mu$, 30 TeV	2 TeV	-	1800-2000 GeV	

Table 1: Sensitivity of different collider options, using the sensitivity criterium of 1000 generated events in the specific channel. x - y denotes minimal/ maximal mass scales that are reachable.

(M_2, M_3)	$\sigma(pp \to h_1 h_1 h_1)$	$\sigma(pp \to 3b\bar{b})$	sig _{300fb⁻¹}	$sig _{3000fb^{-1}}$
[GeV]	[fb]	[fb]		
(255, 504)	32.40	6.40	2.92	9.23
(263,455)	50.36	9.95	4.78	15.11
(287,502)	39.61	7.82	4.01	12.68
(290,454)	49.00	9.68	5.02	15.86
(320,503)	35.88	7.09	3.76	11.88
(264, 504)	37.67	7.44	3.56	11.27
(280,455)	51.00	10.07	5.18	16.39
(300,475)	43.92	8.68	4.64	14.68
(310,500)	37.90	7.49	4.09	12.94
(280,500)	40.26	7.95	4.00	12.65

Table 2: 6 b final state leading-order production cross sections at 14 TeV, as well as significances for different integrated luminosities. Taken from [6].

3.1 $h_{125}h_{125}h_{125}$ at the (HL) LHC

I now focus on one particular benchmark plane (BP3), that features the first production mode, in the scenario with $h_1 \equiv h_{125}$. Depending on m_2 , this allows for a $h_{125} h_{125} h_{125} h_{125}$ final state. For cases where the 125 GeV scalar exclusively decays into $b\bar{b}$ final states, we have conducted a complete phenomenological study for a 14 TeV LHC [6]. We made use of a customized loop_sm model implemented in MadGraph5_aMC@NLO (v2.7.3) [16, 17], subsequently interfaced to HERWIG (v7.2.1) [18–24]. Results are shown in table 2. We see that several benchmark points are already accessible with a relatively low integrated luminosity.

3.2 Recasting current LHC searches

It is also interesting to investigate whether current searches can be reinterpreted and recasted in such a way that they allow to exclude regions in the models parameter space that were not directly scrutinized in the experimental search, or for which no interpretation was presented in the original publication. In [25], the authors have reinterpreted a CMS search for $pp \rightarrow H \rightarrow h_{125}h_{125} \rightarrow 4 b$ [26], which corresponds to di-Higgs production via a heavy resonance and subsequent decays

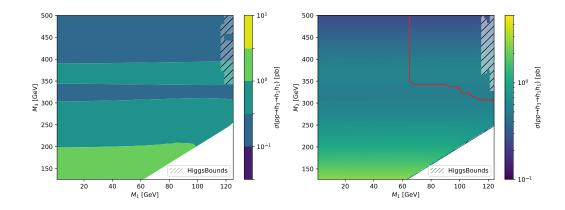


Figure 3: Reinterpretation of a 36 fb^{-1} CMS search for di-Higgs production via a heavy resonance using the 4 b final state. The exclusion line uses the results obtained in [25]. Points to the right and above the red contour are excluded.

into b b final states, and extended the mass ranges for the scalars in the decay chain. These results are directly applicable in the TRSM, in particular to BP5 that was designed to focus on $h_3 \rightarrow h_1 h_1$, where now $h_2 \equiv h_{125}$ represents the 125 GeV scalar discovered at the LHC. We display the corresponding results in figure 3². We see that the sensitive region of parameter space is significantly extended.

4. Conclusion

I presented two models with discrete \mathbb{Z}_2 symmetries, which in one case were softly broken by the vevs of the respective fields. We have briefly discussed perspectives at (future) colliders for both models, and strongly encourage the experimental collaborations to pursue more detailed studies based on our benchmark scenarions.

Acknowledgements

This research was supported in parts by the National Science Centre, Poland, the HARMONIA project under contract UMO-2015/18/M/ST2/00518 (2016-2021), OPUS project under contract UMO-2017/25/B/ST2/00496 (2018-2021), COST actions CA16201 - Particleface and CA15108 - Fundamentalconnections, and by grant K 125105 of the National Research, Development and Innovation Fund in Hungary.

References

- [1] A. Ilnicka, M. Krawczyk, and T. Robens, Phys. Rev. D 93, 055026 (2016), 1508.01671.
- [2] A. Ilnicka, T. Robens, and T. Stefaniak, Mod. Phys. Lett. A 33, 1830007 (2018), 1803.03594.

²We thank the authors of [25] for providing us with the corresponding exclusion limits.

- [3] J. Kalinowski, W. Kotlarski, T. Robens, D. Sokolowska, and A. F. Zarnecki, JHEP 12, 081 (2018), 1809.07712.
- [4] J. Kalinowski, T. Robens, D. Sokolowska, and A. F. Zarnecki, Symmetry 13, 991 (2021), 2012.14818.
- [5] T. Robens, T. Stefaniak, and J. Wittbrodt, Eur. Phys. J. C 80, 151 (2020), 1908.08554.
- [6] A. Papaefstathiou, T. Robens, and G. Tetlalmatzi-Xolocotzi, JHEP 05, 193 (2021), 2101.00037.
- [7] N. G. Deshpande and E. Ma, Phys. Rev. D18, 2574 (1978).
- [8] Q.-H. Cao, E. Ma, and G. Rajasekaran, Phys. Rev. D76, 095011 (2007), 0708.2939.
- [9] R. Barbieri, L. J. Hall, and V. S. Rychkov, Phys. Rev. D74, 015007 (2006), hep-ph/0603188.
- [10] T. Robens, PoS EPS-HEP2021, 715 (2022), 2110.07294.
- [11] J. Kalinowski, W. Kotlarski, T. Robens, D. Sokolowska, and A. F. Zarnecki, JHEP 07, 053 (2019), 1811.06952.
- [12] T. Robens, J. Kalinowski, A. F. Zarnecki, and A. Papaefstathiou, Acta Phys. Polon. B 52, 1055 (2021), 2104.00046.
- [13] J. Alwall, M. Herquet, F. Maltoni, O. Mattelaer, and T. Stelzer, JHEP 06, 128 (2011), 1106.0522.
- [14] A. Goudelis, B. Herrmann, and O. Stål, JHEP 09, 106 (2013), 1303.3010.
- [15] J. de Blas et al., 3/2018 (2018), 1812.02093.
- [16] J. Alwall et al., JHEP 07, 079 (2014), 1405.0301.
- [17] V. Hirschi and O. Mattelaer, JHEP 10, 146 (2015), 1507.00020.
- [18] M. Bahr et al., Eur. Phys. J. C58, 639 (2008), 0803.0883.
- [19] S. Gieseke *et al.*, (2011), 1102.1672.
- [20] K. Arnold et al., (2012), 1205.4902.
- [21] J. Bellm et al., (2013), 1310.6877.
- [22] J. Bellm et al., Eur. Phys. J. C76, 196 (2016), 1512.01178.
- [23] J. Bellm et al., (2017), 1705.06919.
- [24] J. Bellm et al., Eur. Phys. J. C80, 452 (2020), 1912.06509.
- [25] D. Barducci, K. Mimasu, J. M. No, C. Vernieri, and J. Zurita, JHEP 02, 002 (2020), 1910.08574.
- [26] CMS, A. M. Sirunyan et al., JHEP 08, 152 (2018), 1806.03548.