

GM2Calc - 2 for the 2HDM

Peter Athron, a,b Csaba Balazs, b Adriano Cherchiglia, c Douglas Jacob, b,* Dominik Stöckinger, d Hyejung Stöckinger-Kim d and Alexander Voigt e

- ^aDepartment of Physics and Institute of Theoretical Physics, Nanjing Normal University, Nanjing, Jiangsu 210023, China
- ^bARC Centre of Excellence for Particle Physics at the Terascale, School of Physics, Monash University, Melbourne, Victoria 3800, Australia
- ^c Centro de Ciêcias Naturais e Humanas, Universidade Federal do ABC, Santo André, Brazil
- ^dInstitut für Kern- und Teilchenphysik, TU Dresden, Zellescher Weg 19, 01069 Dresden, Germany
- ^e Fachbereich Energie und Biotechnologie, Hochschule Flensburg, Kanzleistraße 91–93, 24943 Flensburg, Germany

E-mail: douglas.jacob@monash.edu

GM2Calc is a leading tool for calculating precise contributions to a_{μ} in the Minimal Supersymmetric Standard Model. In this proceeding we detail GM2Calc version 2 where it is extended so it can calculate two-loop contributions to a_{μ} in the Two-Higgs Doublet Model (2HDM), based on the work in Ref. [1]. The 2HDM is a simple model, yet it is one of the few single field extensions of the Standard Model which is able to explain the muon g-2 anomaly. We demonstrate the powerful and flexible 2HDM capabilities of GM2Calc2, which include the most precise contributions in the literature and allow the user to work in their favourite type of the 2HDM as well as use complex and lepton flavour violating couplings. With its multiple interfaces and input flexibility, GM2Calc2 is a powerful tool both as a standalone code and as part of a larger code toolchain.

Computational Tools for High Energy Physics and Cosmology (CompTools2021) 22-26 November 2021 Institut de Physique des 2 Infinis (IP2I), Lyon, France

^{*}Speaker

1. Introduction

Currently there exists a 4.2σ discrepancy between the Standard Model (SM) and experimental values of a_{μ} . This discrepancy was confirmed by the Fermilab experiment [2], who measured a_{μ} to be

$$a_{\mu}^{\text{Exp}} = (11659206.1 \pm 4.1) \times 10^{-10},$$
 (1)

after combining their results with those from Brookhaven National Laboratory [3]. This is higher than the SM prediction from the Muon g-2 Theory Initiative White Paper [4] (which itself builds on results done in Refs. [5–28])

$$a_{\mu}^{\text{SM}} = (11659181.0 \pm 4.3) \times 10^{-10},$$
 (2)

by the amount

$$a_{\mu}^{\text{BSM}} = (25.1 \pm 5.9) \times 10^{-10}.$$
 (3)

The size of this discrepancy, which is on order of the weak contributions to a_{μ} [29], suggests new physics at work in the value of a_{μ}^{BSM} . Many models have been proposed as an explanation of the a_{μ} discrepancy (for a review see [30]), including the Two-Higgs Doublet Model (2HDM).

The 2HDM involves the simple addition of a 2nd Higgs doublet to the SM with identical properties to the first. For a simple extension, it has been shown to be adept at explaining many different physics anomalies. Type-II 2HDM is motivated by the Minimal Supersymmetric Standard Model (MSSM) (see e.g. Ref. [31]). The general or type-III 2HDM has been shown to be able to explain the flavour changing charged current for R(D), whilst respecting constraints from the lepton flavour violating (LFV) decays $\tau \to \mu \gamma$ and $\tau \to 3\mu$ [32]. The 2HDM may also provide an explanation for things such as LHC data [33–37], B-anomalies [38–42], and decays of Higgs bosons [43–51], to name a few.

There have several demonstrations of the ability of the 2HDM to explain the value of $a_{\mu}^{\rm BSM}$, and a detailed list has been included in the original work in Ref. [1]. Both type-X and flavour-aligned 2HDM are shown to be able to explain the value of $a_{\mu}^{\rm BSM}$ in the review in Ref. [30]. Ref. [52] studied the type-X 2HDM and found that while it was possible to produce an explanation of $a_{\mu}^{\rm BSM}$ that was consistent with the electron anomalous magnetic moment and collider searches, it was not consistent with τ and Z decays. Ref. [53] also investigated the simultaneous explanation of the muon and electron magnetic moment anomalies in the type-X 2HDM and found it was possible with a light CP-even scalar. Ref. [54] also found that the type-X 2HDM can explain the a_{μ} anomaly whilst allowing for highscale completion in scenarios with a low-mass CP-odd scalar. Refs. [55, 56] use LFV one-loop contributions in the General 2HDM to explain the value of $a_{\mu}^{\rm BSM}$, while Ref. [32] showed the inconsistency of a simultaneous explanation of the a_{μ} anomaly with Flavour-Changing Neutral Currents in the General 2HDM.

Previously, GM2Calc was a tool solely for calculating the contributions to a_{μ}^{SUSY} in the MSSM. It has been used to analyze the MSSM in a variety of different scenarios (see e.g. [57–70]). It was also included in GAMBIT [71] as a backend, where it was used in several global fits of the MSSM shown in Refs. [30, 72–74]. We recently extended it to enable it to calculate contributions in the 2HDM [1]. We incorporated state-of-the-art calculations in GM2Calc, allowing it to calculate contributions and return the uncertainty at up to the two-loop level. In this proceeding we provide a quick overview of the GM2Calc2's new 2HDM capabilities.

2. Usage

GM2Ca1c version 2 features a_{μ} contributions at the one-loop level taken from [32] and two-loop contributions taken from [75]. See [1] for in-depth details on the contributions included. Here we give an essential overview.

When extending GM2Calc to include the 2HDM we aimed to make the internal calculations as general as possible, so that it is possible to use the software with any of the popular types of the 2HDM. The general potential of the two Higgs doublets $\Phi_{1,2}$ in the lambda basis is given by

$$\begin{split} -\mathcal{L}_{\text{Scalar}} &= m_{11}^2 \Phi_1^\dagger \Phi_1 + m_{22}^2 \Phi_2^\dagger \Phi_2 - \left[m_{12}^2 \Phi_1^\dagger \Phi_2 + \text{h. c.} \right] \\ &\quad + \frac{1}{2} \lambda_1 \left(\Phi_1^\dagger \Phi_1 \right)^2 + \frac{1}{2} \lambda_2 \left(\Phi_2^\dagger \Phi_2 \right)^2 + \lambda_3 \left(\Phi_1^\dagger \Phi_1 \right) \left(\Phi_2^\dagger \Phi_2 \right) + \lambda_4 \left(\Phi_1^\dagger \Phi_2 \right) \left(\Phi_2^\dagger \Phi_1 \right) \\ &\quad + \left[\frac{1}{2} \lambda_5 \left(\Phi_1^\dagger \Phi_2 \right)^2 + \lambda_6 \left(\Phi_1^\dagger \Phi_1 \right) \left(\Phi_1^\dagger \Phi_2 \right) + \lambda_7 \left(\Phi_2^\dagger \Phi_2 \right) \left(\Phi_1^\dagger \Phi_2 \right) + \text{h. c.} \right]. \end{split} \tag{4}$$

In addition to $\tan{(\beta)}$, we can use the lambdas $\lambda_{1,\dots,5}$ and m_{12}^2 as input parameters for our GM2Calc calculation, or we can transform the components of the two Higgs doublets into their mass eigenstates, and use the masses m_{h,H,A,H^\pm} , m_{12}^2 , and the alignment parameter $\sin{(\beta-\alpha)}$ instead. The quartic couplings $\lambda_{6,7}$ are not often non-zero in the literature, however GM2Calc allows them to be for generality.

In general the two Higgs doublets may have any of the below couplings to the SM fermions

$$-\mathcal{L}_{\text{Yuk}} = \Gamma_{d}^{0} \overline{q_{L}^{0}} \Phi_{1} d_{R}^{0} + \Gamma_{u}^{0} \overline{q_{L}^{0}} \Phi_{1}^{c} u_{R}^{0} + \Gamma_{l}^{0} \overline{l_{L}^{0}} \Phi_{1} e_{R}^{0} + \Pi_{d}^{0} \overline{q_{L}^{0}} \Phi_{2} d_{R}^{0} + \Pi_{u}^{0} \overline{q_{L}^{0}} \Phi_{2}^{c} u_{R}^{0} + \Pi_{l}^{0} \overline{l_{L}^{0}} \Phi_{2} e_{R}^{0} + \text{h. c.,}$$

$$(5)$$

where $\Phi_{1,2}^c = i\sigma_2\Phi_{1,2}^*$ The above 3×3 Yukawa matrices are allowed to take any complex value in the general 2HDM. We are able obtain the other types by setting the Yukawa matrices to the values shown in Table 1. If the user should choose one of the types-I, II, X or Y, then the Yukawa matrices are set according to these matrices (and the remaining ones according to the SM masses), so then the user does not need to specify any Yukawa couplings. In the flavour-aligned 2HDM (FA2HDM) the ratio of the Yukawa matrices Π_f^0 and Γ_f^0 are fixed to be $\xi_f^{(*\text{ if } f=u)}$. The user may input the strength of the Yukawa couplings in this case through the variable ζ_f , which is related to the alignment parameter by

$$\xi_f = \frac{\zeta_f + \tan \beta}{1 - \zeta_f \tan \beta} \tag{6}$$

In the traditional FA2HDM there is no flavour violation (outside of the CKM matrix $V_{\rm CKM} = V_u V_d^{\dagger}$, where $M_f^D = V_f M_f U_f^{\dagger}$ diagonalize the mass matrices), however, in GM2Calc we allow the user to input a matrix of deviations from the diagonal Δ_f . Finally for the general 2HDM we allow the user to directly input the matrices $\Pi_f = V_f \Pi_f^0 U_f^{\dagger}$. This completes the list of parameters we need to calculate the contributions to $a_{\mu}^{\rm BSM}$ in GM2Calc.

We divide the contributions into two parts, one-loop and two-loop

$$a_{\mu}^{\text{BSM}} = a_{\mu}^{1\ell} + a_{\mu}^{2\ell}. \tag{7}$$

The one-loop contributions $a_{\mu}^{1\ell}$ included in GM2Calc are the full BSM contributions and are shown in Fig. 1, and are defined in Eq. (40) of [1]. They include diagrams with the SM-like Higgs, since

Type I	$\Gamma_u^0 = \Gamma_d^0 = \Gamma_l^0 = 0$
Type II	$\Gamma_u^0 = \Pi_d^0 = \Pi_l^0 = 0$
Type X	$\Gamma_u^0 = \Gamma_d^0 = \Pi_I^0 = 0$
Type Y	$\Gamma_u^0 = \Pi_d^0 = \Gamma_I^0 = 0$
Flavour-Aligned	$\Pi^0 = \varepsilon^* \Gamma^0 \Pi^0 = \varepsilon \Gamma^0$

Table 1: Values of the Yukawa matrices to recover the types-I, II, X, Y, and FA2HDM.

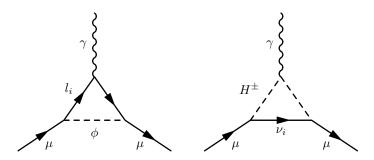


Figure 1: One-loop contribution included within GM2Calc, where $\phi = h, H, A$ and i = 1, 2, 3.

in the 2HDM it can have non-SM effects such as lepton flavour violation (which can occur if we include off-diagonal couplings in the matrix Δ_l in the FA2HDM or Π_l in the general 2HDM) and Higgs alignment. To make sure that we are only including BSM contributions we subtract off the SM-like Higgs contributions that would be included in the SM prediction.

The 2HDM's state-of-the-art two-loop contributions in GM2Ca1c are the taken from [75]. The two-loop contributions are divided into fermionic and bosonic parts

$$a_{\mu}^{2\ell} = a_{\mu}^{\mathrm{F}} + a_{\mu}^{\mathrm{B}}.\tag{8}$$

The fermionic contributions are shown in Fig. 2, and defined in Eq. (50) of [1]. In GM2Ca1c2 we allow for CKM mixing, so in the middle and right Barr-Zee diagrams in the case of f = u, d the fermion loops may have two $SU(2)_L$ partners from different generations. Again, just as for the one-loop contributions we must remember to subtract off contributions from the SM-like Higgs to avoid double counting. The bosonic contributions shown in Figs. 3 and 4 are defined in Eq. (66) of [1], and can be divided into Barr-Zee and three boson diagrams respectively. These contributions have been extended compared to their original mention in [75] to allow for a non-zero $\lambda_{6,7}$ in the general scalar potential.

GM2Calc is available for download from a git [https://github.com/GM2Calc/GM2Calc] and a hepforge [https://gm2calc.hepforge.org] repository. Its requirements have been kept to a minimum, only requiring a C++14 or a C11 compiler as well as the Boost [76] (version 1.37.0 from [http://eigen.tuxfamily.org]) and Eigen (version 3.1 from [http://www.boost.org]) libraries. To build GM2Calc enter the below commands in the directory where GM2Calc was downloaded

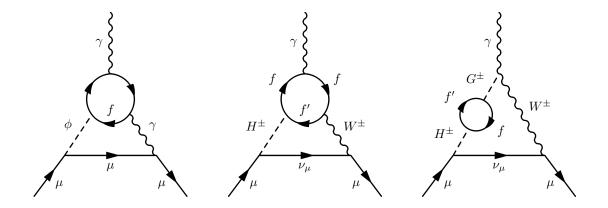


Figure 2: Two-loop fermionic contribution included within GM2Calc, where $\phi = h, H, A, f = u, d, l$, and f' is the $SU(2)_L$ partner of f. We can replace the photon in the left diagram with a Z boson, although these contributions are suppressed.

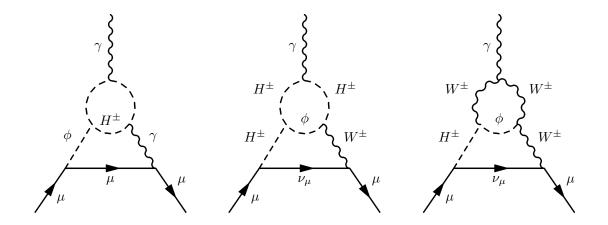


Figure 3: Two-loop bosonic Barr-Zee contribution included within GM2Ca1c, where $\phi = h, H, A$. We can replace the photon in the left diagram with a Z boson, although these contributions are suppressed.

Running GM2Calc can be done straight from the command-line. Inputs are given through an SLHA-like input file. Using the provided example file, one can run the command

```
bin/gm2calc.x --thdm-input-file=../input/example.thdm
```

or equivalently replace example.thdm with the users own input file. Alternatively one can use one of GM2Calc's interfaces. The C, C++, and Mathematica [77] interfaces which worked for the MSSM

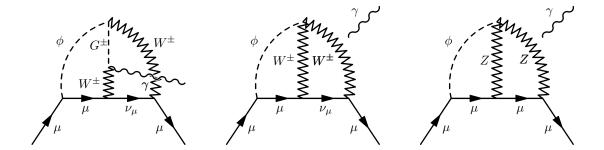


Figure 4: Two-loop bosonic three boson contribution included within GM2Calc, where $\phi = h, H, A$. In the middle and right diagrams the photon can couple to either of the vector bosons. Also in the right diagram the neutral Higgs can be swap its position with one of the Z bosons.

work just as well for the 2HDM. New in GM2Calc version 2 are the Python 2 or Python 3 [78] interfaces, which requires the package cppyy [79] from [https://pypi.org/project/cppyy/], and attaching the flag -DBUILD_SHARED_LIBS=ON to the cmake build step.

3. Examples

In this section we examine some examples of using GM2Calc2 to calculation the contributions to $a_{\mu}^{\rm BSM}$ in the 2HDM. All of these examples are present in Ref. [1], however we use different interfaces compare to those in the original work. Each of the examples also uses a scenario taken from the literature, allowing comparison of GM2Calc2's capabilities with existing tools and techniques.

The first example follows from Ref. [80] and is a scan over $\tan \beta$ and m_A in the types-II and X 2HDM. Below we show the code of the Python interface used for the example

```
#!/usr/bin/env python
1
2
3
         __future__ import print_function
4
5
   from gm2_python_interface import *
6
   cppyy.include(os.path.join("gm2calc", "gm2_1loop.hpp"))
7
   cppyy.include(os.path.join("gm2calc","gm2_2loop.hpp"))
8
   cppyy.include(os.path.join("gm2calc","gm2_uncertainty.hpp"))
9
   cppyy.include(os.path.join("gm2calc","gm2_error.hpp"))
10
   cppyy.include(os.path.join("gm2calc","THDM.hpp"))
11
12
13
   cppyy.load_library("libgm2calc")
14
15
   # Load data types
16
   from cppyy.gbl import std
17
   from cppyy.gbl import Eigen
18
   from cppyy.gbl import gm2calc
19
   from cppyy.gbl.gm2calc import SM
  from cppyy.gbl.gm2calc import THDM
```

```
21
   from cppyy.gbl.gm2calc import Error
23
   # Based on arxiv:1409.3199, examining the mA-tan(beta) plane
24
   def calc_amu(mA, tb, yukawa_type):
25
            sm = gm2calc.SM()
26
            sm.set_alpha_em_mz(1.0/128.94579)
27
            sm.set_mu(2,173.34)
28
            sm.set_mu(1,1.28)
29
            sm.set_md(2,4.18)
30
            sm.set_ml(2,1.77684)
31
32
            vev = sm.get_v()
33
            lambda_max = 3.5449077018110321 # Sqrt[4 Pi[]]
34
            mh = 126.
35
            mH = 200.
36
            basis = gm2calc.thdm.Mass_basis()
37
            basis.yukawa_type = gm2calc.thdm.Yukawa_type.type_2
38
39
            basis.mh = mh
40
            basis.mH = mH
41
            basis.mA = mA
42
            basis.mHp = mH
43
            basis.sin_beta_minus_alpha = 1.
44
            basis.lambda_6 = 0.
45
            basis.lambda_7 = 0.
46
            basis.tan beta = tb
            basis.m122 = mH*mH/tb + (mh*mh - \
47
     lambda_max*sm.get_v()*sm.get_v())/(tb*tb*tb);
48
            basis.zeta_u = 0.
49
            basis.zeta_d = 0.
50
            basis.zeta_1 = 0.
51
            basis.Delta_u = Eigen.Matrix3d().setZero()
52
            basis.Delta_d = Eigen.Matrix3d().setZero()
            basis.Delta_l = Eigen.Matrix3d().setZero()
53
54
            basis.Pi_u = Eigen.Matrix3d().setZero()
55
            basis.Pi_d = Eigen.Matrix3d().setZero()
56
            basis.Pi_l = Eigen.Matrix3d().setZero()
57
58
            config = gm2calc.thdm.Config()
59
            config.force_output = False
60
            config.running_couplings = True
61
62
            amu = None
63
64
            try:
65
                    model = gm2calc.THDM(basis,sm,config)
                    amu = gm2calc.calculate_amu_1loop(model) + \
66
     gm2calc.calculate_amu_2loop(model)
67
            except gm2calc.Error as e:
68
                    pass
69
            return amu
```

```
71
72
73
   mA_start = 1
74
   tb\_start = 1
75
   mA\_stop = 100
76
   tb\_stop = 100
77
   N_steps = 198
78
79
   print("# mA/GeV
                                                           " "# amu(II)
                                 ',"# tan(beta)
     ","# amu(X)
80
81
   for i in range(0, N_steps+1):
82
            for j in range(0, N_steps+1):
83
                     tb = tb_start + i*(tb_stop - tb_start) / N_steps
84
                     mA = mA\_start + j*(mA\_stop - mA\_start) / N\_steps
85
                     type_2 = calc_amu(mA, tb, gm2calc.thdm.Yukawa_type.type_2)
                     type_X = calc_amu(mA, tb, gm2calc.thdm.Yukawa_type.type_X)
86
87
88
                     print("{0:>20.8e} {1:>20.8e} {2:>20.8e} \
     {3:>20.8e}".format(tb,mA,type_2,type_X))
```

The first 5 lines setup the above Python script so that it may be used by both Python2 and Python3, and imports the interface module gm2_python_interface, which is a convenient script built with GM2Calc which loads the necessary libraries for GM2Calc to work in Python. Lines 7-11 include the header files needed to run the 2HDM in Python, while line 13 loads the source code of GM2Calc. Next, lines 16-21 load the needed namespaces and classes. After that is the function calc_amu which calculates and returns the value of a_{μ}^{BSM} , given the inputs m_A , $\tan(\beta)$ and the 2HDM type. Lines 25-30 fix the masses of the SM fermions and the electroweak constant. Next, lines 32-35 set the needed values to correctly calculate m_{12}^2 . Lines 37-56 set up the basis object, and in this particular example we use the mass basis. The parameters are set to $m_H = m_{H^{\pm}} = 200$ GeV, $\beta - \alpha = \pi/2$ and are taken from Fig. 3 in Ref. [80], and on line 47 the value of m_{12}^2 is set according to Eq. (14) of Ref. [80]. Since in this example we will be using the types-II and X 2HDM we do not need to input values for ζ_f , Δ_f , and Π_f , as they are ignored, however we show how to input to them for completeness. Next lines 58-60 set the configuration options, where we choose to use running couplings for the fermion masses. Finally lines 64-68 calculate the contributions to $a_{\mu}^{\rm BSM}$ given the above inputs. Next in lines 73-77 the parameters of the scan are set. Then in lines 81-86 the script loops over the values of m_A and $\tan \beta$, calculating the contributions to $a_{\mu}^{\rm BSM}$ using the function calc_amu, and finally in line 88 it prints the contribution to $a_{\mu}^{\rm BSM}$ in the types-II and X 2HDM. The results of the scan in the above code are shown in Fig. 5.

In the next example we compare the size of the bosonic and fermionic two-loop contributions in the type-II and FA2HDM. This example can be run in Mathematica using Mathlink, and the below source code shows the type-II part of the example

```
Install["bin/gm2calc.mx"];

CalcAmu2[mA_] :=
4 {amu2LF, amu2LB} /. GM2CalcAmuTHDMMassBasis[
```

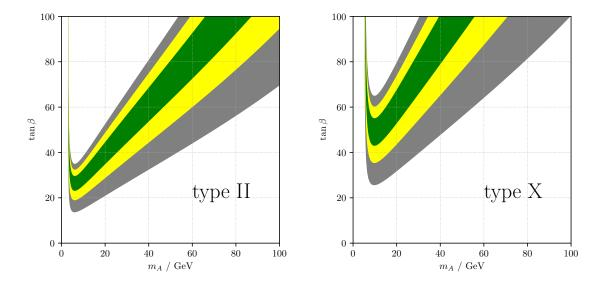


Figure 5: Prediction of the two-loop contributions to $a_{\mu}^{\rm BSM}$ from the types-II and X 2HDM shown in the left plots and right plot respectively. The contributions are a function of $\tan{(\beta)}$ and m_A with $m_h=126\,{\rm GeV}$, $m_H=m_{H^\pm}=200\,{\rm GeV}$, $\sin(\beta-\alpha)=1$, $\lambda_6=\lambda_7=0$, $m_{12}^2=m_H^2/\tan{(\beta)}+(m_h^2-\lambda_1v^2)/\tan{(\beta)}^3$ (see Eq. (14) in [80]) and $\lambda_1=\sqrt{4\pi}$. The green, yellow, and grey regions show point which can explain the a_{μ} anomaly in Eq. (3) within 1, 2, and 3σ respectively.

```
5
   yukawaType
                       -> 2,
6
   Mhh
                        -> { 125, 400 },
7
   MAh
                        -> mA,
8
                       -> 440,
9
   sinBetaMinusAlpha
                          0.999,
10
   lambda6
   lambda7
11
12
   TB
                          3,
13
   m\,1\,2\,2
                        -> 200^2
14
   ];
15
   (* mA values in [130,500] GeV *)
16
   mAValues = Subdivide[130, 500, 200];
17
18
19
   (* calculation w/ running couplings *)
20
   GM2CalcSetFlags[runningCouplings -> True];
21
   type2values = CalcAmu2 /@ mAValues;
22
23
   data2 = { mAValues, type2values[[All,1]], type2values[[All,2]] };
24
   Export["type2.txt", N @ Transpose @ data2, "Table"];
```

In the above code line 1 loads the MathLink executable which is built by GM2Ca1c in its build step. Lines 3-14 constructs the function Ca1cAmu2 which takes m_A as input, and returns the individual one-loop, two-loop fermionic and two-loop bosonic contributions. The parameter choices of $m_H = 400$ GeV, $m_{H^\pm} = 440$ GeV, $\tan{(\beta)} = 3$, $\sin{(\beta - \alpha)} = 0.999$, and $m_{12}^2 = 40000$ GeV² are

taken from Ref. [81]. The range of m_A is specified on line 17. We choose to use running masses for the SM fermions, and then calculate the contributions to $a_{\mu}^{\rm BSM}$ on lines 20-21. Finally in lines 23-25 the data is assembled and outputted. The results of this scan are shown in the left plot of Fig. 6.

The source code for the flavour-aligned part of the example is shown below

```
Install["bin/gm2calc.mx"];
2
3
   CalcAmuFA[mA_] :=
   {amu1L, amu2LF, amu2LB} /. GM2CalcAmuTHDMMassBasis[
                       -> 5,
5
   yukawaType
6
   Mhh
                       -> { 125, 150 },
7
   MAh
                       -> mA,
8
   MHp
                       -> 150,
   sinBetaMinusAlpha -> 0.999,
10
   lambda6
                       -> 0,
11
   lambda7
12
   TB
                       -> 2.
                       \rightarrow 3187.3 + mA*(3.27803 + 0.0165557*mA),
13
   m122
14
   zetau
                       -> -0.1,
15
   zetad
                       -> -0.1,
   zetal
                       -> 50
16
17
   ];
18
    (* mA values in [20,60] GeV *)
19
   mAValues = Subdivide[20, 60, 200];
20
21
   (* calculation w/ running couplings *)
22
23
   GM2CalcSetFlags[runningCouplings -> True];
24
    favalues = CalcAmuFA /@ mAValues;
25
   datafa = { mAValues, favalues[[All,1]], favalues[[All,2]], \
     favalues[[All,3]] };
27
   Export["flavouraligned.txt", N @ Transpose @ datafa, "Table"];
```

The parameter choices for the above example are taken from Ref. [82], and are chosen to show a region of the 2HDM's parameter space where it is possible to explain the value of $a_{\mu}^{\rm BSM}$ in Eq. (3). In the function CalcAmuFA on lines 3-17, we set the parameters to $m_H = m_{H^{\pm}} = 150$ GeV, $\zeta_u = \zeta_d = -0.1$, $\zeta_l = 50$, $\tan{(\beta)} = 2$, $\sin{(\beta - \alpha)} = 0.999$. We also fix $m_{12}^2 = 3187.3 + m_A * (3.27803 + 0.0165557 * <math>m_A$) (in GeV²) so there are no signals from $h \to AA$ decays, using Eq. (12) from [82]. The scan for this scenario is over $m_A \in [20, 60]$ GeV, and the rest of the script goes similarly to the previous example. The results of this scan can be seen in the right panel of Fig. 6. The shaded purple right region on the left indicate that for low values of $m_A \sim 20$ GeV we can explain the a_{μ} anomaly in the FA2HDM.

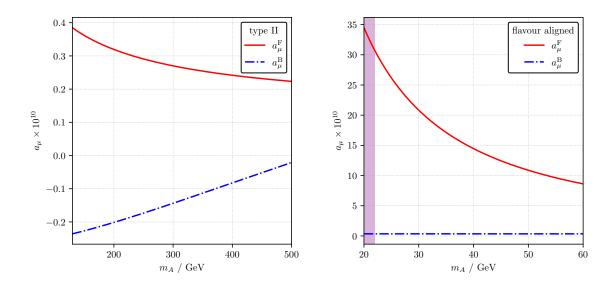


Figure 6: Comparison of the bosonic and fermionic two-loop contributions to $a_{\mu}^{\rm BSM}$ in the 2HDM, which correspond to the red and blue dashed lines respectively. The left panel shows a scenario from the type-II 2HDM from Ref. [81], with the parameters $m_H = 400$ GeV, $m_{H^\pm} = 440$ GeV, $\tan{(\beta)} = 3$, and $m_{12}^2 = 40000$ GeV². The right panel shows a scenario in the FA2HDM from Figure 10 in Ref. [82], which uses the parameters $m_H = m_{H^\pm} = 150$ GeV, $\zeta_u = \zeta_d = -0.1$, $\zeta_l = 50$, $\tan{(\beta)} = 2$ and $\sin{(\beta - \alpha)} = 0.999$, and fixes m_{12}^2 to avoid $h \to AA$ decays. Also shown in the right panel is a shaded purple region which indicates when the combine one-loop, two-loop fermionic and two-loop bosonic contributions can explain the value of the a_{μ} anomaly in Eq. (3).

4. Conclusions

The 2HDM has been shown to be adept at explaining many of the outstanding anomalies of particle physics, including the a_{μ} anomaly. GM2Ca1c2 provides an easy-to-use and powerful tool which can calculate the contributions to $a_{\mu}^{\rm BSM}$ in the types-I, II, X, Y, flavour-aligned, and general 2HDM. GM2Ca1c2 includes contributions at up to the two-loop level, features CKM mixing, lepton flavour violation, and complex Yukawa couplings, utilizing and building on the calculations done by [75]. We have provided an overview of the code, and given examples of its usage, based on the scenarios from Refs. [80–82]. Further details can be found in the original work [1] and on the GM2Ca1c GitHub page.

Acknowledgments

We would like to thank the original authors of version 1 of GM2Ca1c, including M. Bach, H. G. Fargnoli, C. Gnendiger, R. Greifenhagen, J. Park, and S. Paßehr. The research position of D.J. for this work was supported by the Australian Government Research Training Program (RTP) Scholarship and the Deutscher Akademischer Austauschdienst (DAAD) One-Year Research Grant. The work of P.A. was supported by the Australian Research Council Future Fellowship grant FT160100274. The work of P.A. and C.B. was also supported with the Australian Research Council Discovery Project grant DP180102209. This project was undertaken with the assistance of

resources and services from the National Computational Infrastructure, which is supported by the Australian Government. We thank Astronomy Australia Limited for financial support of computing resources.

References

- [1] P. Athron, C. Balazs, A. Cherchiglia, D. H. J. Jacob, D. Stöckinger, H. Stöckinger-Kim, and A. Voigt, "Two-loop Prediction of the Anomalous Magnetic Moment of the Muon in the Two-Higgs Doublet Model with GM2Calc 2," 10 2021.
- [2] B. Abi *et al.*, "Measurement of the positive muon anomalous magnetic moment to 0.46 ppm," *Phys. Rev. Lett.*, vol. 126, p. 141801, Apr 2021.
- [3] M. Tanabashi et al., "Review of particle physics," Phys. Rev. D, vol. 98, p. 030001, Aug 2018.
- [4] T. Aoyama *et al.*, "The anomalous magnetic moment of the muon in the standard model," *Phys. Rept.*, vol. 887, pp. 1–166, 2020.
- [5] A. Czarnecki, W. J. Marciano, and A. Vainshtein, "Refinements in electroweak contributions to the muon anomalous magnetic moment," *Phys. Rev.*, vol. D67, p. 073006, 2003. [Erratum: Phys. Rev. D73, 119901 (2006)].
- [6] C. Gnendiger, D. Stöckinger, and H. Stöckinger-Kim, "The electroweak contributions to $(g-2)_{\mu}$ after the Higgs boson mass measurement," *Phys. Rev.*, vol. D88, p. 053005, 2013.
- [7] M. Davier, A. Hoecker, B. Malaescu, and Z. Zhang, "Reevaluation of the hadronic vacuum polarisation contributions to the Standard Model predictions of the muon g-2 and $\alpha(m_Z^2)$ using newest hadronic cross-section data," *Eur. Phys. J.*, vol. C77, no. 12, p. 827, 2017.
- [8] A. Keshavarzi, D. Nomura, and T. Teubner, "Muon g-2 and $\alpha(M_Z^2)$: a new data-based analysis," *Phys. Rev.*, vol. D97, no. 11, p. 114025, 2018.
- [9] G. Colangelo, M. Hoferichter, and P. Stoffer, "Two-pion contribution to hadronic vacuum polarization," *JHEP*, vol. 02, p. 006, 2019.
- [10] M. Hoferichter, B.-L. Hoid, and B. Kubis, "Three-pion contribution to hadronic vacuum polarization," *JHEP*, vol. 08, p. 137, 2019.
- [11] M. Davier, A. Hoecker, B. Malaescu, and Z. Zhang, "A new evaluation of the hadronic vacuum polarisation contributions to the muon anomalous magnetic moment and to $\alpha(\mathbf{m}_{\mathbf{Z}}^2)$," *Eur. Phys. J.*, vol. C80, no. 3, p. 241, 2020.
- [12] A. Keshavarzi, D. Nomura, and T. Teubner, "The g-2 of charged leptons, $\alpha(M_Z^2)$ and the hyperfine splitting of muonium," *Phys. Rev.*, vol. D101, p. 014029, 2020.
- [13] A. Kurz, T. Liu, P. Marquard, and M. Steinhauser, "Hadronic contribution to the muon anomalous magnetic moment to next-to-next-to-leading order," *Phys. Lett.*, vol. B734, pp. 144– 147, 2014.

- [14] K. Melnikov and A. Vainshtein, "Hadronic light-by-light scattering contribution to the muon anomalous magnetic moment revisited," *Phys. Rev.*, vol. D70, p. 113006, 2004.
- [15] P. Masjuan and P. Sánchez-Puertas, "Pseudoscalar-pole contribution to the $(g_{\mu}-2)$: a rational approach," *Phys. Rev.*, vol. D95, no. 5, p. 054026, 2017.
- [16] G. Colangelo, M. Hoferichter, M. Procura, and P. Stoffer, "Dispersion relation for hadronic light-by-light scattering: two-pion contributions," *JHEP*, vol. 04, p. 161, 2017.
- [17] M. Hoferichter, B.-L. Hoid, B. Kubis, S. Leupold, and S. P. Schneider, "Dispersion relation for hadronic light-by-light scattering: pion pole," *JHEP*, vol. 10, p. 141, 2018.
- [18] A. Gérardin, H. B. Meyer, and A. Nyffeler, "Lattice calculation of the pion transition form factor with $N_f = 2 + 1$ Wilson quarks," *Phys. Rev.*, vol. D100, no. 3, p. 034520, 2019.
- [19] J. Bijnens, N. Hermansson-Truedsson, and A. Rodríguez-Sánchez, "Short-distance constraints for the HLbL contribution to the muon anomalous magnetic moment," *Phys. Lett.*, vol. B798, p. 134994, 2019.
- [20] G. Colangelo, F. Hagelstein, M. Hoferichter, L. Laub, and P. Stoffer, "Longitudinal short-distance constraints for the hadronic light-by-light contribution to $(g-2)_{\mu}$ with large- N_c Regge models," *JHEP*, vol. 03, p. 101, 2020.
- [21] V. Pauk and M. Vanderhaeghen, "Single meson contributions to the muon's anomalous magnetic moment," *Eur. Phys. J.*, vol. C74, no. 8, p. 3008, 2014.
- [22] I. Danilkin and M. Vanderhaeghen, "Light-by-light scattering sum rules in light of new data," *Phys. Rev.*, vol. D95, no. 1, p. 014019, 2017.
- [23] F. Jegerlehner, "The Anomalous Magnetic Moment of the Muon," *Springer Tracts Mod. Phys.*, vol. 274, pp. 1–693, 2017.
- [24] M. Knecht, S. Narison, A. Rabemananjara, and D. Rabetiarivony, "Scalar meson contributions to a_{μ} from hadronic light-by-light scattering," *Phys. Lett.*, vol. B787, pp. 111–123, 2018.
- [25] G. Eichmann, C. S. Fischer, and R. Williams, "Kaon-box contribution to the anomalous magnetic moment of the muon," *Phys. Rev.*, vol. D101, no. 5, p. 054015, 2020.
- [26] P. Roig and P. Sánchez-Puertas, "Axial-vector exchange contribution to the hadronic light-by-light piece of the muon anomalous magnetic moment," *Phys. Rev.*, vol. D101, no. 7, p. 074019, 2020.
- [27] T. Blum, N. Christ, M. Hayakawa, T. Izubuchi, L. Jin, C. Jung, and C. Lehner, "The hadronic light-by-light scattering contribution to the muon anomalous magnetic moment from lattice QCD," *Phys. Rev. Lett.*, vol. 124, no. 13, p. 132002, 2020.
- [28] G. Colangelo, M. Hoferichter, A. Nyffeler, M. Passera, and P. Stoffer, "Remarks on higher-order hadronic corrections to the muon g-2," *Phys. Lett.*, vol. B735, pp. 90–91, 2014.

- [29] A. Czarnecki and W. J. Marciano, "Muon anomalous magnetic moment: A harbinger for "new physics"," *Phys. Rev. D*, vol. 64, p. 013014, Jun 2001.
- [30] P. Athron, C. Balázs, D. H. J. Jacob, W. Kotlarski, D. Stöckinger, and H. Stöckinger-Kim, "New physics explanations of a_μ in light of the FNAL muon g – 2 measurement," *Journal of High Energy Physics*, vol. 2021, p. 80, Sept. 2021.
- [31] S. P. Martin, "A Supersymmetry primer," pp. 1–98, 1997. [Adv. Ser. Direct. High Energy Phys.18,1(1998)].
- [32] P. Athron, C. Balazs, T. E. Gonzalo, D. Jacob, F. Mahmoudi, and C. Sierra, "Likelihood analysis of the flavour anomalies and g 2 in the general two Higgs doublet model," *JHEP*, vol. 01, p. 037, 2022.
- [33] H. E. Haber and O. Stål, "New LHC benchmarks for the *CP* -conserving two-Higgs-doublet model," *Eur. Phys. J. C*, vol. 75, no. 10, p. 491, 2015. [Erratum: Eur.Phys.J.C 76, 312 (2016)].
- [34] J. Baglio, O. Eberhardt, U. Nierste, and M. Wiebusch, "Benchmarks for Higgs Pair Production and Heavy Higgs boson Searches in the Two-Higgs-Doublet Model of Type II," *Phys. Rev. D*, vol. 90, no. 1, p. 015008, 2014.
- [35] O. Eberhardt, U. Nierste, and M. Wiebusch, "Status of the two-Higgs-doublet model of type II," *JHEP*, vol. 07, p. 118, 2013.
- [36] D. Chowdhury and O. Eberhardt, "Global fits of the two-loop renormalized Two-Higgs-Doublet model with soft Z₂ breaking," *JHEP*, vol. 11, p. 052, 2015.
- [37] D. Chowdhury and O. Eberhardt, "Update of Global Two-Higgs-Doublet Model Fits," *JHEP*, vol. 05, p. 161, 2018.
- [38] M. Misiak and M. Steinhauser, "Weak radiative decays of the B meson and bounds on $M_{H^{\pm}}$ in the Two-Higgs-Doublet Model," *Eur. Phys. J. C*, vol. 77, no. 3, p. 201, 2017.
- [39] Q.-Y. Hu, X.-Q. Li, and Y.-D. Yang, " $B^0 \to K^{*0} \mu^+ \mu^-$ decay in the Aligned Two-Higgs-Doublet Model," *Eur. Phys. J. C*, vol. 77, no. 3, p. 190, 2017.
- [40] X.-Q. Li, J. Lu, and A. Pich, " $B_{s,d}^0 \to \ell^+ \ell^-$ Decays in the Aligned Two-Higgs-Doublet Model," *JHEP*, vol. 06, p. 022, 2014.
- [41] T. Enomoto and R. Watanabe, "Flavor constraints on the Two Higgs Doublet Models of Z₂ symmetric and aligned types," *JHEP*, vol. 05, p. 002, 2016.
- [42] P. Arnan, D. Bečirević, F. Mescia, and O. Sumensari, "Two Higgs doublet models and $b \rightarrow s$ exclusive decays," *Eur. Phys. J. C*, vol. 77, no. 11, p. 796, 2017.
- [43] M. Krause, R. Lorenz, M. Muhlleitner, R. Santos, and H. Ziesche, "Gauge-independent Renormalization of the 2-Higgs-Doublet Model," *JHEP*, vol. 09, p. 143, 2016.

- [44] M. Krause, M. Muhlleitner, R. Santos, and H. Ziesche, "Higgs-to-Higgs boson decays in a 2HDM at next-to-leading order," *Phys. Rev. D*, vol. 95, no. 7, p. 075019, 2017.
- [45] L. Altenkamp, S. Dittmaier, and H. Rzehak, "Precision calculations for $h \to WW/ZZ \to 4$ fermions in the Two-Higgs-Doublet Model with Prophecy4f," *JHEP*, vol. 03, p. 110, 2018.
- [46] L. Altenkamp, S. Dittmaier, and H. Rzehak, "Renormalization schemes for the Two-Higgs-Doublet Model and applications to $h \to WW/ZZ \to 4$ fermions," *JHEP*, vol. 09, p. 134, 2017.
- [47] L. Altenkamp, M. Boggia, S. Dittmaier, and H. Rzehak, "Electroweak corrections in the Two-Higgs-Doublet Model and Singlet Extension of the Standard Model," *PoS*, vol. LL2018, p. 011, 2018.
- [48] A. Denner, S. Dittmaier, and J.-N. Lang, "Renormalization of mixing angles," *JHEP*, vol. 11, p. 104, 2018.
- [49] S. Kanemura, M. Kikuchi, K. Mawatari, K. Sakurai, and K. Yagyu, "Loop effects on the Higgs decay widths in extended Higgs models," *Phys. Lett. B*, vol. 783, pp. 140–149, 2018.
- [50] M. Krause and M. Mühlleitner, "Impact of Electroweak Corrections on Neutral Higgs Boson Decays in Extended Higgs Sectors," *JHEP*, vol. 04, p. 083, 2020.
- [51] M. Aiko, S. Kanemura, and K. Sakurai, "Radiative corrections to decays of charged Higgs bosons in two Higgs doublet models," 8 2021.
- [52] A. Jueid, J. Kim, S. Lee, and J. Song, "Type-X two Higgs doublet model in light of the muon $\mathbf{g} \mathbf{2}$: confronting Higgs and collider data," 4 2021.
- [53] X.-F. Han, T. Li, H.-X. Wang, L. Wang, and Y. Zhang, "Lepton-specific inert two-Higgs-doublet model confronted with the new results for muon and electron g-2 anomalies and multilepton searches at the LHC," *Phys. Rev. D*, vol. 104, no. 11, p. 115001, 2021.
- [54] A. Dey, J. Lahiri, and B. Mukhopadhyaya, "Muon g-2 and a type-X two Higgs doublet scenario: some studies in high-scale validity," 6 2021.
- [55] W.-S. Hou and G. Kumar, "Charged lepton flavor violation in light of Muon g 2," 7 2021.
- [56] W.-S. Hou, "Decadal Mission for the New Physics Higgs/Flavor Era," 9 2021.
- [57] C. Han, K.-i. Hikasa, L. Wu, J. M. Yang, and Y. Zhang, "Status of CMSSM in light of current LHC Run-2 and LUX data," *Phys. Lett. B*, vol. 769, pp. 470–476, 2017.
- [58] J. Ren, L. Wu, J. M. Yang, and J. Zhao, "Exploring supersymmetry with machine learning," Nucl. Phys. B, vol. 943, p. 114613, 2019.
- [59] M. Endo, K. Hamaguchi, S. Iwamoto, and T. Kitahara, "Muon *g*–2 vs LHC Run 2 in supersymmetric models," *JHEP*, vol. 04, p. 165, 2020.

- [60] M. Chakraborti, S. Heinemeyer, and I. Saha, "Improved $(g-2)_{\mu}$ Measurements and Supersymmetry," *Eur. Phys. J. C*, vol. 80, no. 10, p. 984, 2020.
- [61] M. Chakraborti, S. Heinemeyer, and I. Saha, "Improved $(g-2)_{\mu}$ measurements and wino/higgsino dark matter," *Eur. Phys. J. C*, vol. 81, no. 12, p. 1069, 2021.
- [62] M. Chakraborti, S. Heinemeyer, and I. Saha, "The new "MUON G-2" result and supersymmetry," *Eur. Phys. J. C*, vol. 81, no. 12, p. 1114, 2021.
- [63] F. Wang, L. Wu, Y. Xiao, J. M. Yang, and Y. Zhang, "GUT-scale constrained SUSY in light of new muon g-2 measurement," *Nucl. Phys. B*, vol. 970, p. 115486, 2021.
- [64] M. Endo, K. Hamaguchi, S. Iwamoto, and T. Kitahara, "Supersymmetric interpretation of the muon g 2 anomaly," *JHEP*, vol. 07, p. 075, 2021.
- [65] M. Ibe, S. Kobayashi, Y. Nakayama, and S. Shirai, "Muon g-2 in Gauge Mediation without SUSY CP Problem," 4 2021.
- [66] M. Van Beekveld, W. Beenakker, M. Schutten, and J. De Wit, "Dark matter, fine-tuning and $(g-2)_{\mu}$ in the pMSSM," *SciPost Phys.*, vol. 11, no. 3, p. 049, 2021.
- [67] A. Aboubrahim, M. Klasen, and P. Nath, "What the Fermilab muon g-2 experiment tells us about discovering supersymmetry at high luminosity and high energy upgrades to the LHC," *Phys. Rev. D*, vol. 104, no. 3, p. 035039, 2021.
- [68] M. Chakraborti, L. Roszkowski, and S. Trojanowski, "GUT-constrained supersymmetry and dark matter in light of the new $(g-2)_{\mu}$ determination," *JHEP*, vol. 05, p. 252, 2021.
- [69] K. S. Jeong, J. Kawamura, and C. B. Park, "Mixed modulus and anomaly mediation in light of the muon g 2 anomaly," *JHEP*, vol. 10, p. 064, 2021.
- [70] J. L. Lamborn, T. Li, J. A. Maxin, and D. V. Nanopoulos, "Resolving the $(g-2)_{\mu}$ discrepancy with \mathcal{F} -SU(5) intersecting D-branes," *JHEP*, vol. 11, p. 081, 2021.
- [71] J. M. Cornell, "Global fits of scalar singlet dark matter with GAMBIT," *PoS*, vol. ICHEP2016, p. 118, 2016.
- [72] P. Athron *et al.*, "A global fit of the MSSM with GAMBIT," *Eur. Phys. J. C*, vol. 77, no. 12, p. 879, 2017.
- [73] P. Athron *et al.*, "Global fits of GUT-scale SUSY models with GAMBIT," *Eur. Phys. J. C*, vol. 77, no. 12, p. 824, 2017.
- [74] M. Abdughani, J. Ren, L. Wu, J. M. Yang, and J. Zhao, "Supervised deep learning in high energy phenomenology: a mini review," *Commun. Theor. Phys.*, vol. 71, no. 8, p. 955, 2019.
- [75] A. Cherchiglia, P. Kneschke, D. Stöckinger, and H. Stöckinger-Kim, "The muon magnetic moment in the 2HDM: complete two-loop result," *JHEP*, vol. 01, p. 007, 2017.

- [76] G. Guennebaud, B. Jacob, et al., "Eigen v3." http://eigen.tuxfamily.org, 2010.
- [77] W. R. Inc., "Mathematica." Champaign, IL.
- [78] G. van Rossum, "Python." http://www.python.org.
- [79] W. T. Lavrijsen and A. Dutta, "High-performance Python—C++ bindings with PyPy and Cling." http://cern.ch/wlav/Cppyy_LavrijsenDutta_PyHPC16.pdf, 2018.
- [80] A. Broggio, E. J. Chun, M. Passera, K. M. Patel, and S. K. Vempati, "Limiting two-Higgs-doublet models," *JHEP*, vol. 11, p. 058, 2014.
- [81] D. Eriksson, J. Rathsman, and O. Stal, "2HDMC: Two-Higgs-Doublet Model Calculator Physics and Manual," *Comput. Phys. Commun.*, vol. 181, pp. 189–205, 2010.
- [82] A. Cherchiglia, D. Stöckinger, and H. Stöckinger-Kim, "Muon g-2 in the 2HDM: maximum results and detailed phenomenology," *Phys. Rev. D*, vol. 98, p. 035001, 2018.