

PoS

Pseudoscalar transition form factors and the hadronic light-by-light contribution to the muon g - 2

Antoine Gérardin,^a Jana N. Guenther,^b Lukas Varnhorst^b and Willem E. A. Verplanke^{a,*} for the Budapest-Marseille-Wuppertal Collaboration

^aAix-Marseille Université, Université de Toulon, CNRS, CPT, Marseille, France

^bDepartment of Physics, University of Wuppertal, D-42119 Wuppertal, Germany

E-mail: willem.verplanke@cpt.univ-mrs.fr, antoine.gerardin@cpt.univ-mrs.fr

We report on our progress toward the computation of the π^0 , η and η' transition form factors using staggered quarks on $N_f = 2 + 1 + 1$ gauge ensembles generated by the Budapest-Marseille-Wuppertal collaboration. These form factors are essential ingredients to evaluate the pseudoscalarpole contributions to the hadronic light-by-light scattering in the muon g - 2. Preliminary results for the pseudoscalar-pole contributions are presented, at finite lattice spacing, for all three light mesons.

The 39th International Symposium on Lattice Field Theory, 8th-13th August, 2022, Rheinische Friedrich-Wilhelms-Universität Bonn, Bonn, Germany

*Speaker

© Copyright owned by the author(s) under the terms of the Creative Commons Attribution-NonCommercial-NoDerivatives 4.0 International License (CC BY-NC-ND 4.0).

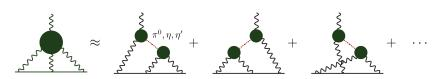


Figure 1: Hadronic light-by-light diagram and its decomposition into the dominant pseudoscalar poles. A wobbly line indicates a photon, the straight line the muon and a blob the non-perturbative hadronic interactions encoded in the pseudoscalar transition form factor.

1. Introduction

The error budget of the anomalous magnetic moment of the muon a_{μ} is dominated by two hadronic contributions: the leading order Hadronic Vacuum Polarization (HVP) and the Hadronic Lightby-Light (HLbL) scattering. In spite of the former being $O(\alpha_e^2)$ and the latter $O(\alpha_e^3)$, errors are comparable in size. Two model-independent approaches have been proposed to compute the HLbL diagram: the direct lattice computation [1, 2] and the data-driven dispersive approach [3–5]. Crucial input for the dispersive approach are the transition form factors (TFFs) for which relatively little is known from experiment. These TFFs are related to pseudoscalar-pole contributions to a_{μ}^{HLbL} through [6] (see also Figure 1)

$$a_{\mu}^{p-\text{pole}} = \left(\frac{\alpha_e}{\pi}\right)^3 \int_0^\infty dQ_1 \int_0^\infty dQ_2 \int_{-1}^1 d\tau \left[w_1(Q_1, Q_2, \tau) \mathcal{F}_{p\gamma^*\gamma^*}(-Q_1^2, -Q_3^2) \mathcal{F}_{p\gamma^*\gamma^*}(-Q_2^2, 0) + w_2(Q_1, Q_2, \tau) \mathcal{F}_{p\gamma^*\gamma^*}(-Q_1^2, -Q_2^2) \mathcal{F}_{p\gamma^*\gamma^*}(-Q_3^2, 0)\right],$$
(1)

where $Q_3^2 = Q_1^2 + Q_2^2 + 2\tau Q_1 Q_2$ and $\tau = \cos \theta$ with θ the angle between Q_1 and Q_2 . $w_i(Q_1, Q_2, \tau)$ are analytically known weight functions peaked at low spacelike Q^2 . The $a_{\mu}^{p-\text{pole}}$ receives contributions from three pseudoscalar mesons: the π^0 , η and η' . The π^0 -pole contribution has been determined on the lattice in [7, 8], preliminarily in [9] and in the data-driven dispersive framwork [10]. The two different methods yield compatible results for this contribution. For the η , η' mesons there is neither a lattice nor a dispersive result yet (though preliminary results have been shown in [11–13]). The challenges for lattice QCD regarding these observables are the mixing between the η , η' and noisy, sizable disconnected diagrams. As the weight functions are peaked at low spacelike Q^2 , information about the TFFs in this regime is crucial for a precise determination of the $a_{\mu}^{p-\text{pole}}$ contributions.

1.1 Experimental Data

We know that the normalization of the TFF of a pseudoscalar meson is related to a partial decay width $\Gamma(p \rightarrow \gamma \gamma)$,

$$\Gamma(p \to \gamma \gamma) = \frac{\pi \alpha_e^2 m_p^3}{4} \mathcal{F}_{p \gamma^* \gamma^*}(0, 0), \qquad (2)$$

where m_p is the mass of the meson. Current values are $\Gamma(\pi^0 \to \gamma\gamma) = 7.80(12)$ eV [14], $\Gamma(\eta \to \gamma\gamma) = 0.516(18)$ keV [15], $\Gamma(\eta' \to \gamma\gamma) = 4.28(19)$ keV [15]. The two-photon decay widths have been measured with a relative precision of a few percent and can be used to constrain the lattice data. Such a constraint has already been tested in [8] and showed a reduction in the error on $a_u^{\pi^0-\text{pole}}$ by more than 30%.

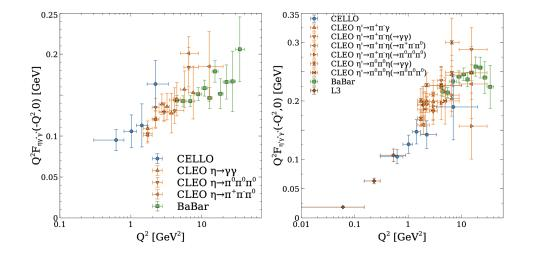


Figure 2: Experimental data on the spacelike TFFs of the η (left) and η' (right) mesons. BABAR [16] (green boxes), CELLO [17] (blue circles), CLEO [18] (yellow triangles) and L3 data [19] (brown crosses) are plotted. Figure extracted from [20].

There is also a large amount of experimental data available in the spacelike regime of the TFF for the singly virtual case (one real photon) as shown in Figure 2, but at $Q^2 \gtrsim 1 \text{ GeV}^2$. When both photons are virtual (doubly virtual), there is no data avalaible below 6 GeV². The absence of precise data at low Q^2 is crucial, as aforementioned, because this is the important regime for $a_{\mu}^{p-\text{pole}}$. Here lattice QCD jumps in, and can provide valuable low Q^2 data that is typically challenging to obtain in experiment. Then, a combination of the lattice and experimental data could provide an interesting comparison with the pure lattice result.

1.2 Simulation details

We use $N_f = 2 + 1 + 1$ dynamical staggered fermions with four steps of stout smearing generated by the Budapest-Marseille-Wuppertal collaboration [21]. These gauge ensembles are at nearly physical pion and kaon mass. We plan to exploit up to six different lattice spacings in the range [0.0640-0.1315] fm and consider L = 3, 4 and 6 fm boxes for finite-size effect studies. Simulations are performed in the isospin limit where $m_u = m_d \equiv m_\ell$. In Table 1 we summarize the two ensembles that are considered in this preliminary study for the π^0 and η, η' TFFs.

	β	<i>a</i> [fm]	$L/a \times T/a$
			96 × 144
η, η' TFF	3.7000	0.1315	32×64

Table 1: Summary of two ensemble's parameters used for this preliminary result.

2. Transition Form Factor on the Lattice

The TFF of a pseudoscalar meson is defined by the matrix elements $M_{\mu\nu}$

$$M_{\mu\nu}(p,q_1) = i \int d^4x \, e^{iq_1 \cdot x} \, \langle \Omega | \, T\{J_\mu(x)J_\nu(0)\} \, |P(\vec{p})\rangle = \epsilon_{\mu\nu\alpha\beta} q_1^{\,\alpha} q_2^{\,\beta} \mathcal{F}_{P\gamma^*\gamma^*}(q_1^2,q_2^2) \tag{3}$$

where q_1 and q_2 are the photon 4-momenta, J_{μ} is the hadronic component of the electromagnetic (EM) current and $\epsilon_{\mu\nu\alpha\beta}$ is the 4-rank Levi-Civita tensor. These matrix elements $M_{\mu\nu}$ are related to a three-point correlation function $C_{\mu\nu}^{(3)}$ that is computed on the lattice [7, 22]

$$C^{(3)}_{\mu\nu}(\tau,t_P) = a^6 \sum_{\vec{x},\vec{z}} \langle J_{\mu}(\vec{z},t_i) J_{\nu}(\vec{0},t_f) P^{\dagger}(\vec{x},t_0) \rangle e^{i\vec{p}\cdot\vec{x}} e^{-i\vec{q}_1\cdot\vec{z}}$$
(4)

where $t_P = min(t_f - t_0, t_i - t_0)$ is the minimal time separation between the pseudoscalar density and the vector currents and $\tau = t_i - t_f$ is the time-separation between the two EM currents. In the Euclidean:

$$M_{\mu\nu}^{E} = \frac{2E_{P}}{Z_{P}} \int_{-\infty}^{\infty} d\tau \, e^{\omega_{1}\tau} \tilde{A}_{\mu\nu}(\tau) \tag{5}$$

where

$$\tilde{A}_{\mu\nu}(\tau) \equiv \lim_{t_P \to \infty} e^{E_P(t_f - t_0)} C^{(3)}_{\mu\nu}(\tau, t_P).$$
(6)

 E_P is the energy of the pseudoscalar and Z_P is the overlap factor of the meson with our choice of interpolating operator; they are extracted from two-point correlations functions (for details on the two-point function analysis see [12]). The momenta are $q_1 = (\omega_1, \vec{q}_1)$ and $q_2 = (E_P - \omega_1, \vec{p} - \vec{q}_1)$, where ω_1 is a free parameter that determines what virtuality regime of the TFF is considered.

The correlation function $C_{\mu\nu}^{(3)}(\tau, t_P)$ receives potential contributions from four Wick contractions, shown in Figure 5c. From top to bottom we refer to them as PVV, P-VV, PV-V and P-V-V. In the case of π^0 , our pseudoscalar interpolator is $P_{\pi^0} = \frac{1}{\sqrt{2}} \left(\overline{u} \gamma_5 u(x) - \overline{d} \gamma_5 d(x) \right)$. Since we work in the isospin limit, diagrams P-VV and P-V-V do not contribute. Furthermore, the remaining disconnected contribution, PV-V, has been shown to be small [8] and is not included in this preliminary analysis. For the the η, η' mesons the pseudoscalar interpolators take the form

$$P_{\eta_8}(x) = \frac{1}{\sqrt{6}} \left(\overline{u} \gamma_5 u(x) + \overline{d} \gamma_5 d(x) - 2\overline{s} \gamma_5 s(x) \right),$$

$$P_{\eta_0}(x) = \frac{1}{\sqrt{3}} \left(\overline{u} \gamma_5 u(x) + \overline{d} \gamma_5 d(x) + \overline{s} \gamma_5 s(x) \right).$$

As a consequence, all four possible Wick contractions contribute to $C_{\mu\nu}^{(3)}(\tau, t_P)$. Especially P-VV has a large and noisy contribution, that spoils the signal quality. On top of that, the η_8 and η_0 mix to create the physical η, η' and this needs to be taken into account when computing the TFFs.

3. Pion Transition Form Factor

We first consider the pion TFF, that is simpler to compute on the lattice than the η , η' , and can be cross-checked with previous computations on the lattice [7, 8]. In Figure 3 we plot our result for the TFF in the doubly virtual regime. First, we find a good agreement between the two reference frames

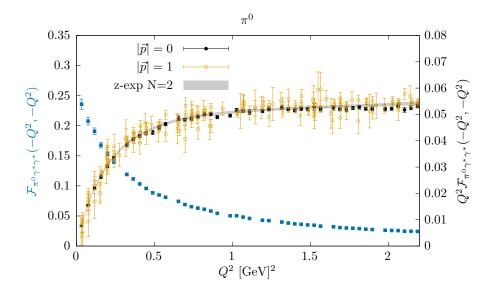


Figure 3: TFF in the doubly virtual regime. Right y-axis: $\vec{p} = \vec{0}$ frame (black filled circles) and $\vec{p} = \frac{2\pi}{L}(0,0,1)$ frame (yellow open circles); left y-axis: Frame $\vec{p} = \vec{0}$ (blue filled squares). Grey band indicates the result of a *z*-expansion fit with N = 2 over all kinematical regimes.

of the pion at $\vec{p} = \vec{0}$ and $\vec{p} = \frac{2\pi}{L}(0, 0, 1)$. We also observe a plateau for $Q^2 \mathcal{F}_{\pi^0 \gamma^* \gamma^*}(-Q^2, -Q^2)$ at large Q^2 as predicted by the OPE at short distances [23, 24]. Additionally, looking at $\mathcal{F}_{\pi^0 \gamma^* \gamma^*}(-Q^2, -Q^2)$ we see that the error of the TFF grows quickly with decreasing Q^2 . This illustrates the challenge for a precise determination of $a_{\mu}^{p-\text{pole}}$, keeping in mind that the weight functions in Eq. (1) are peaked at low Q^2 . To obtain a continuous description of the TFF in the whole kinematical range, that can used to evaluate Eq. (1), we fit out data using a modified *z*-expansion [7]

$$P(Q_1^2, Q_2^2) \mathcal{F}_{\pi^0 \gamma^* \gamma^*}(-Q_1^2, -Q_2^2) = \sum_{n,m=0}^N c_{nm} \left(z_1^n + (-1)^{N+n} \frac{n}{N+1} z_1^{N+1} \right) \cdot \left(z_2^m + (-1)^{N+m} \frac{m}{N+1} z_2^{N+1} \right),$$
(7)

where z_k are conformal variables

$$z_k = \frac{\sqrt{t_c + Q_k^2} - \sqrt{t_c - t_0}}{\sqrt{t_c + Q_k^2} + \sqrt{t_c - t_0}}, \quad k = 1, 2,$$

 c_{nm} are symmetric coefficients, $t_c = 4m_{\pi}^2$ maps the branch cut of TFF onto the unit circle $|z_k| = 1$ and t_0 is a free parameter (chosen such that the maximum value of $|z_k|$ is diminished in the given momentum range); $P(Q_1^2, Q_2^2)$ imposes short-distance constraints to aid the fit at large Q^2 . The clear advantage of this expansion is that the fit is model-independent, the only systematic being the choice of N in the sum.

Performing a z-expansion with N = 2 gives a preliminary value $a_{\mu}^{\pi^0 - \text{pole}} = 63.3(2.9) \cdot 10^{-11}$, where the error is purely statistical. This value, obtained at a single lattice spacing, is comparable in magniture to the Mainz result [8] and with a competitive precision.

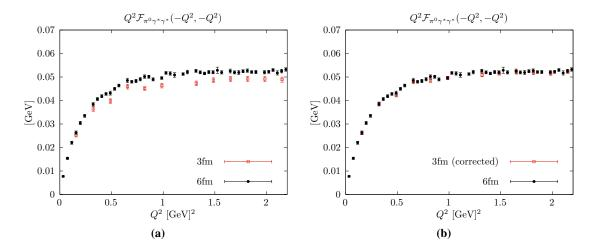


Figure 4: Pion TFF in the doubly virtual regime at two different volumes (L = 3, 6 fm). Before (left) and after (right) correcting for backward propagating pion.

4. Study of Finite-size Effects

The pion TFF has been computed on L = 6 fm boxes at each value of the lattice spacing as quoted in [21]. This is possible since relatively few diagrams need to be computed here, and therefore the simulation cost does not become prohibitively expensive on these large boxes. In the case of the η, η' TFFs the noise/signal ratio increases rapidly due to large disconnected contributions. So it would be useful to use smaller volumes for this observable to be able to generate more statistics. To do so, however, we need to ensure that finite-size effects (FSE) do not play an important role for our observables.

To test this possibility, we study the FSE for the π^0 , for which a high precision has been achieved. In Figure 4a we plot the TFF in the doubly virtual regime for L = 6 fm and L = 3 fm boxes. Here, we have not yet taken into account possible significant effects of backward propagating pions as noted and demonstrated in [7]. In fact, when one corrects for this effect¹, the data for the two different box sizes agree well as can be seen in Figure 4b. Since the η , η' are even heavier mesons, we decide to also use 3fm and 4fm boxes to compute the η , η' TFFs.

5. η, η' Transition Form Factors

As mentioned before, in the case of the η , η' TFFs, we have four contributing diagrams and the mixing between the unphysical η_8 and η_0 to create the η , η' states. Moreover, the noisy P-VV contribution is large and of opposite sign as compared to the PVV contribution, which complicates a precise determination of the TFFs. The use of smaller volumes allows us to generate a lot of statistics and improve our signal/noise ratio. Further, as presented in [13], we apply analysis techniques, alongside the brute force increase of statistics, to improve our signal.

¹Note that this correction depends exponentially on the energy of the pseudoscalar meson. Since we work with taste-singlet pions, the correction is the largest at finest lattice spacing, where the taste-singlet pion is lighter and volume effects are more likely to be apparent.

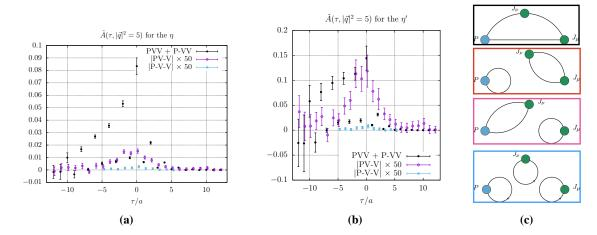


Figure 5: Left: Integrand of the η TFF. Points have been shifted in the horizontal direction for clarity. Middle: Integrand of the η' TFF. Right: Different possible contractions contributing to the three-point function $C^{(3)}_{\mu\nu}(\tau, t_P)$.

The result for the integrands of the η , η' TFFs are shown in Figure 5. The leading contribution is the sum of the PVV and P-VV diagrams; the PV-V and P-V-V are comparably smaller. A preliminary calculation of the TFFs yields results presented in Figures 6 and 7. There is a good agreement between the two reference frames of the η , η' with $\vec{p} = \vec{0} \& \vec{p} = \frac{2\pi}{L}(0, 0, 1)$. Errors are larger than for the π^0 precisely because of the difficulties mentioned before. We also see that the signal looks promising in the two different kinematical frames, particularly important for the singly virtual regime since it enters directly into the formula for $a_{\mu}^{p-\text{pole}}$. A preliminary *z*-expansion fit on the data leads to $a_{\mu}^{\eta-\text{pole}} = 28(5) \cdot 10^{-11}$ and $a_{\mu}^{\eta'-\text{pole}} = 30(10) \cdot 10^{-11}$, where the error is purely statistical. The results are relatively large compared to other estimates [25–27], but we stress that values are computed at our coarsest lattice spacing, and a dedicated continuum extrapolation still needs to be performed.

6. Acknowledgements

This publication received funding from the Excellence Initiative of Aix-Marseille University - A*MIDEX, a French "Investissements d'Avenir" programme, AMX-18-ACE-005 and from the French National Research Agency under the contract ANR-20-CE31-0016. This work was granted access to the HPC resources of TGCC under the allocation 2022-A0120511504 made by GENCI. Center de Calcul Intensif d'Aix-Marseille is acknowledged for granting access to its high performance computing resources.

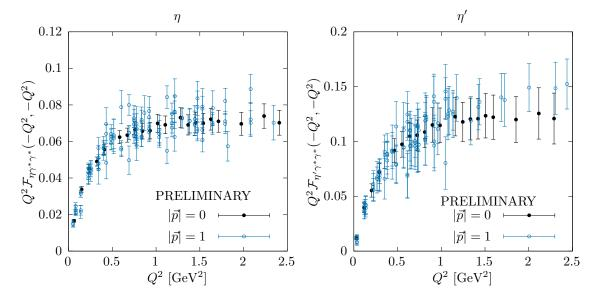


Figure 6: TFF of the η (left), η' (right) in the doubly virtual regime. Black filled circles and blue open circles indicate respectively $\vec{p} = \vec{0}$ and $\vec{p} = \frac{2\pi}{L}(0, 0, 1)$.

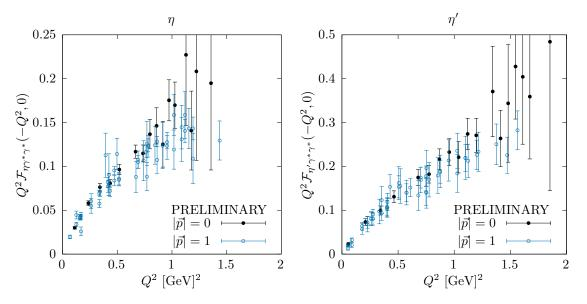


Figure 7: TFF of the η (left), η' (right) in the singly virtual regime. Black filled circles and blue open circles indicate respectively $\vec{p} = \vec{0}$ and $\vec{p} = \frac{2\pi}{L}(0, 0, 1)$.

References

- E.-H. Chao, R.J. Hudspith, A. Gérardin, J.R. Green, H.B. Meyer and K. Ottnad, *Hadronic light-by-light contribution to* (g 2)_μ from lattice QCD: a complete calculation, Eur. Phys. J. C 81 (2021) 651 [2104.02632].
- [2] T. Blum, N. Christ, M. Hayakawa, T. Izubuchi, L. Jin, C. Jung et al., Hadronic light-by-light scattering contribution to the muon anomalous magnetic moment from lattice QCD, Physical Review Letters 124 (2020).

- [3] G. Colangelo, M. Hoferichter, M. Procura and P. Stoffer, *Dispersive approach to hadronic light-by-light scattering*, *JHEP* 09 (2014) 091 [1402.7081].
- [4] G. Colangelo, M. Hoferichter, B. Kubis, M. Procura and P. Stoffer, *Towards a data-driven analysis of hadronic light-by-light scattering*, *Phys. Lett. B* 738 (2014) 6 [1408.2517].
- [5] G. Colangelo, M. Hoferichter, M. Procura and P. Stoffer, *Dispersion relation for hadronic light-by-light scattering: theoretical foundations*, *JHEP* 09 (2015) 074 [1506.01386].
- [6] M. Knecht and A. Nyffeler, *Hadronic light-by-light corrections to the muon g 2: The pion-pole contribution, Physical Review D* 65 (2002).
- [7] A. Gérardin, H.B. Meyer and A. Nyffeler, *Lattice calculation of the pion transition form factor* $\pi^0 \rightarrow \gamma^* \gamma^*$, *Phys. Rev. D* **94** (2016) 074507 [1607.08174].
- [8] A. Gérardin, H.B. Meyer and A. Nyffeler, *Lattice calculation of the pion transition form factor with* $N_f = 2 + 1$ Wilson quarks, *Phys. Rev. D* **100** (2019) 034520 [1903.09471].
- [9] S.A. Burri et al., *Pion-pole contribution to HLbL from twisted mass lattice QCD at the physical point*, *PoS* LATTICE2021 (2022) 519 [2112.03586].
- [10] M. Hoferichter, B.-L. Hoid, B. Kubis, S. Leupold and S.P. Schneider, Dispersion relation for hadronic light-by-light scattering: pion pole, Journal of High Energy Physics 2018 (2018).
- [11] S. Burri, Pseudoscalar pole contributions to HLbL from lattice QCD with physical quark masses, Fifth Plenary Workshop of the Muon g – 2 Theory Initiative, Edinburgh (2022).
- [12] BUDAPEST-MARSEILLE-WUPPERTAL collaboration, Pseudoscalar transition form factors and the hadronic light-by-light contribution to the muon g - 2, PoS LATTICE2021 (2022) 592 [2112.08101].
- [13] W. Verplanke, Pseudoscalar Transition Form Factors and the Hadronic Light-by-Light Contribution to a_{μ} , Fifth Plenary Workshop of the Muon g 2 Theory Initiative, Edinburgh (2022).
- [14] PRIMEX-II collaboration, Precision measurement of the neutral pion lifetime, Science 368 (2020) 506.
- [15] PARTICLE DATA GROUP collaboration, Review of Particle Physics, PTEP 2020 (2020) 083C01.
- [16] P. del Amo Sanchez, J.P. Lees, V. Poireau, E. Prencipe, V. Tisserand, J.G. Tico et al., *Measurement of* the $\gamma\gamma^* \rightarrow \eta$ and $\gamma\gamma^* \rightarrow \eta'$ transition form factors, *Physical Review D* 84 (2011).
- [17] CELLO collaboration, A Measurement of the π^0 , η and η' electromagnetic form-factors, Z. Phys. C 49 (1991) 401.
- [18] J. Gronberg, T.S. Hill, R. Kutschke, D.J. Lange, S. Menary, R.J. Morrison et al., Measurements of the meson-photon transition form factors of light pseudoscalar mesons at large momentum transfer, Physical Review D 57 (1998) 33.
- [19] M. Acciarri, O. Adriani, M. Aguilar-Benitez, S. Ahlen, J. Alcaraz, G. Alemanni et al., *Measurement of* $\eta'(958)$ formation in two-photon collisions at LEP1, Physics Letters B **418** (1998) 399.
- [20] T. Aoyama et al., The anomalous magnetic moment of the muon in the Standard Model, Phys. Rept. 887 (2020) 1 [2006.04822].
- [21] S. Borsanyi et al., Leading hadronic contribution to the muon magnetic moment from lattice QCD, Nature 593 (2021) 51 [2002.12347].
- [22] X. Ji and C. Jung, Studying hadronic structure of the photon in lattice QCD, Physical Review Letters 86 (2001) 208–211.
- [23] V. Nesterenko and A. Radyushkin, Comparison of the QCD sum rules methods and perturbation QCD approach for the $\gamma^*\gamma^* \to \pi^0$, Yadernaya Fizika **38** (1983) 476.
- [24] V. Novikov, M.A. Shifman, A. Vainshtein, M. Voloshin and V.I. Zakharov, Use and misuse of QCD sum rules, factorization and related topics, Nuclear Physics B 237 (1984) 525.

- [25] P. Masjuan and P. Sanchez-Puertas, *Pseudoscalar-pole contribution to the* $(g_{\mu} 2)$: *a rational approach*, *Phys. Rev. D* **95** (2017) 054026 [1701.05829].
- [26] G. Eichmann, C.S. Fischer, E. Weil and R. Williams, Single pseudoscalar meson pole and pion box contributions to the anomalous magnetic moment of the muon, Physics Letters B 797 (2019) 134855.
- [27] K. Raya, A. Bashir and P. Roig, Contribution of neutral pseudoscalar mesons to a_{μ}^{hlbl} within a Schwinger-Dyson equations approach to QCD, Physical Review D 101 (2020).