

Multiplicity of TeV muons in extensive air showers detected with IceTop and IceCube

The IceCube Collaboration

(a complete list of authors can be found at the end of the proceedings)

E-mail: verpoest@udel.edu

We report on an analysis of the high-energy muon component in near-vertical extensive air showers detected by the surface array IceTop in coincidence with the in-ice array of the IceCube Neutrino Observatory. In the coincidence measurement, the predominantly electromagnetic signal measured by IceTop is used to estimate the cosmic-ray primary energy, and the energy loss of the muon bundle in the deep in-ice array is used to estimate the number of muons in the shower with energies above 500 GeV ("TeV muons"). The average multiplicity of these TeV muons is determined for cosmic-ray energies between 2.5 PeV and 100 PeV assuming three different hadronic interaction models: Sibyll 2.1, QGSJet-II.04, and EPOS-LHC. For all models considered, the results are found to be in good agreement with the expectations from simulations. A tension exists, however, between the high-energy muon multiplicity and other observables; most importantly the density of GeV muons measured by IceTop using QGSJet-II.04 and EPOS-LHC.

Corresponding authors: Stef Verpoest^{1*}

¹ Bartol Research Institute, Dept. of Physics and Astronomy University of Delaware, Newark, DE 19716, USA

The 38th International Cosmic Ray Conference (ICRC2023) 26 July – 3 August, 2023 Nagoya, Japan



^{*} Presenter

1. Introduction

Cosmic rays with energies above 100 TeV are studied indirectly through the extensive air showers (EAS) they initiate in the Earth's atmosphere. The interpretation of the measurements in terms of the mass of the primary nucleus relies on detailed simulations of the EAS development. A discrepancy between the predicted and observed number of muons in EAS has been reported by several experiments [1], and is generally attributed to an incomplete description of high-energy hadronic interactions [2]. The uncertainties in the description of EAS development prevent an accurate determination of the cosmic-ray mass composition, an important part of the puzzle of understanding the sources of cosmic rays.

The IceCube Neutrino Observatory [3] can perform unique tests of muon production in EAS with its combination of a surface air-shower array and a deep in-ice detector, detecting muons from two different kinematic regimes. The surface detector, IceTop, measures muons with energies mostly around 1 GeV [4]. The in-ice detector, hereafter referred to as IceCube, can only be reached by muons with energies above several hundred GeV. Previous studies have demonstrated inconsistencies between air-shower observables in different hadronic interaction models [5, 6].

In this work, a measurement of the highenergy muon component, referred to as TeV muons, in near-vertical air showers observed in coincidence between IceTop and IceCube is

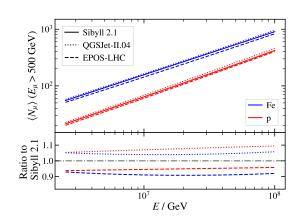


Figure 1: Average multiplicity of muons with an energy above 500 GeV in near-vertical EAS obtained from simulations for proton and iron nuclei and different hadronic models.

presented. More specifically, we reconstruct the average number of muons, $\langle N_{\mu} \rangle$, with an energy above 500 GeV in EAS as a function of the primary cosmic-ray energy. Predictions obtained from CORSIKA [7] simulations for $\langle N_{\mu} \rangle$ in the considered primary energy range of 2.5 PeV to 100 PeV are shown in Fig. 1. The analysis is performed using the hadronic interaction models Sibyll 2.1 [8], QGSJet-II.04 [9], and EPOS-LHC [10].

2. IceTop & IceCube

The IceCube Neutrino Observatory is a multi-purpose detector located at the geographical South Pole. IceTop is the surface component of the observatory and it is situated at an altitude of about 2.8 km a.s.l., corresponding to an average atmospheric depth of ~690 g cm⁻² [11]. It consists of 81 stations, each comprising two ice-Cherenkov tanks, deployed on a triangular grid with a spacing of about 125 m. Each tank contains two Digital Optical Modules (DOMs) which detect Cherenkov photons produced by particles traversing the ice inside the tanks. IceCube consists of about 5000 DOMs inside the Antarctic ice between depths of 1450 m and 2450 m [3]. The DOMs

are deployed on vertical strings following approximately the same grid as the stations at the surface, instrumenting a total volume of about one cubic kilometer.

IceTop detects EAS with primary energies typically between 1 PeV and 1 EeV. IceTop detects EAS with primary energies typically between 1 PeV and 1 EeV. Due to the high altitude of the array, vertical EAS are detected close to the shower maximum. IceTop signals are dominated by the electromagnetic shower component, except for several hundred meters away from the shower axis, where muons are more prominent. Snow accumulation on top of the detectors absorbs a fraction of the particles and moves the trigger threshold up in energy over time. Muons with an energy over several hundred GeV can penetrate deeply into the ice and can be observed in coincidence in IceCube if the shower axis intersects it.

3. Muon multiplicity analysis

3.1 Event selection and reconstruction

A standard air-shower reconstruction is applied to events passing the IceTop trigger, reconstructing the direction of the shower axis, the shower core position, and the shower size [11] using only information from IceTop. This is done by fitting the measured signal sizes and times with a lateral distribution function (LDF) and shower front model respectively. The shower size S_{125} is the signal obtained from the LDF fit at a distance of 125 m from the shower axis. The attenuation of the expected signal as a result of snow accumulation on the surface is accounted for in the reconstruction. Events are furthermore required to have an in-ice trigger which coincides with the expected arrival time of the high-energy muon bundle in the deep detector. The recorded in-ice signals are used to reconstruct the combined energy loss of the muons in the bundle. The reconstruction algorithm fits the deposited energy in segments of 20 m along a seed track [12], for which the reconstructed shower axis from the IceTop reconstruction is used.

Several quality cuts developed for previous analyses are applied (see Ref. [13] for details). The IceTop selection ensures that the events have a well-reconstructed direction and shower size, with their core position contained within the boundaries of the IceTop array. The IceCube selection ensures that a muon bundle signal with a successful energy-loss reconstruction is detected in IceCube. The analysis is further restricted to near-vertical showers with the reconstructed zenith angle $\cos \theta < 0.95$ or $\theta \lesssim 18^{\circ}$.

This analysis uses data recorded between May 15, 2012 and May 5, 2013. For the snow coverage of this period, the selection reaches full efficiency for primary cosmic rays with energies above 2.5 PeV, which is therefore chosen as the low-energy threshold of the analysis. At high energies, the analysis is limited to 100 PeV. A total of 1216154 events passing the selection criteria are included in the analysis.

3.2 Neural network

A neural network is used to reconstruct two quantities for every event: the primary cosmic-ray energy, E, and the multiplicity of muons with energy above 500 GeV in the shower, N_{μ} , counted at the South Pole surface level. The neural network takes inputs from IceTop and IceCube. The segmented energy-loss reconstruction of the muon bundle is used as an input to a recurrent neural

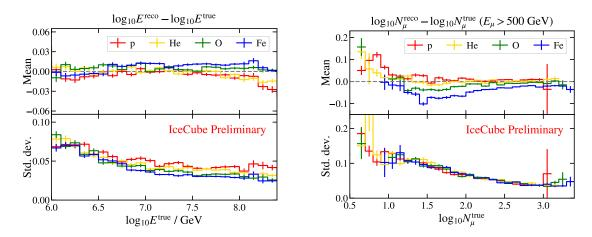


Figure 2: Bias and resolution of the neural network trained in this analysis, defined as the mean and standard deviation of the difference between the logarithms of the reconstructed and true values. Left: Primary energy E. Right: Muon multiplicity N_{μ} (for $E_{\mu} > 500 \,\text{GeV}$).

network layer. The output of this layer is combined with the shower size S_{125} and zenith angle θ from the air-shower reconstruction as an input to a number of dense layers which finally return E and N_{μ} . S_{125} is known to be a good estimator for E, while the energy loss of the bundle is strongly correlated with the number of high-energy muons in the shower [13].

The neural network was trained on Monte Carlo simulations produced with CORSIKA v7.7300, using Sibyll 2.1 as the high-energy hadronic model. The atmospheric model describes the average South Pole atmosphere in April, which is close to the yearly average. The training data includes four primary nuclei (p, He, O, Fe) and has undergone full detector simulation and processing identical to the experimental data.

Fig. 2 shows the performance of the neural network reconstructions of E and N_{μ} in terms of bias and resolution as a function of the true values for the different primary nuclei, defined as the mean and standard deviation of a Gaussian fit to the difference between the \log_{10} of true and reconstructed values.

3.3 Mean muon number: MC correction

The average muon multiplicity as function of primary energy is estimated by binning events in the neural-network reconstructed E and calculating the mean reconstructed N_{μ} . The accuracy of the method can be obtained by performing it on simulation and comparing to the true mean N_{μ} in bins of true E. Such a comparison is shown in Fig. 3 (left). Although there is good agreement in the general behavior, systematic biases are present. The magnitude of the bias depends on both energy and mass. The ratio of the true and reconstructed values is fitted with quadratic functions, as shown in Fig. 3 (right). These fits are used as correction factors which will be applied to the results obtained from data.

One complication is the mass dependence of the correction factors. To handle this without having to assume a specific mass composition model, an iterative method is used. It takes advantage of the approximately linear dependence of the correction factors on $\ln A$, where A is the mass number of the nucleus, visible as the approximate equidistance of the four fits at each energy in the right

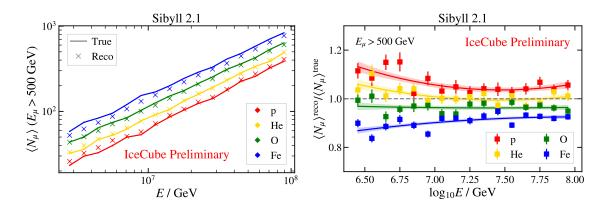


Figure 3: Left: Comparison of the average reconstructed high-energy muon multiplicity $\langle N_{\mu} \rangle$ in bins of reconstructed cosmic-ray energy E and the true values in simulation for four different primary types. Right: Ratio of the reconstructed and true $\langle N_{\mu} \rangle$ from the left panel. Biases of about $\pm 15\%$ depending on the primary are observed. The ratios are fitted with quadratic functions, which are used further in the analysis as multiplicative correction factors.

panel of Fig. 3. To accomplish this, the average $\langle N_{\mu} \rangle$ obtained in an energy bin is compared to predictions for proton and iron simulation using

$$z = \frac{\ln\langle N_{\mu}\rangle - \ln\langle N_{\mu}\rangle_{p}}{\ln\langle N_{\mu}\rangle_{Fe} - \ln\langle N_{\mu}\rangle_{p}},\tag{1}$$

also referred to as "z-scale" [1]. The Heitler-Matthews model and the superposition principle predict that a muon measurement corresponds to an estimate of the mass composition, $z \approx \ln A/\ln 56$ [14]. The fitted correction factors of Fig. 3 for proton and iron, C_p and C_{Fe} , are linearly interpolated to find the correction factor corresponding to the reconstructed z,

$$C(\ln A) = C_p + \frac{C_{\text{Fe}} - C_p}{\ln 56} \ln A.$$
 (2)

The correction factor obtained in this way is then applied to the initial $\langle N_{\mu} \rangle$. With the updated estimate of $\langle N_{\mu} \rangle$, a new correction factor can be constructed. This process is repeated until the values of $\langle N_{\mu} \rangle$ converge. An example of this iterative correction procedure applied to simulations is shown in Fig. 4. It has been tested that this approach successfully obtains $\langle N_{\mu} \rangle$ values compatible with true values, regardless of the underlying mass composition. Note that because of how the correction factors are derived, they also implicitly correct for biases which result from events migrating to different energy bins. In addition to the correction factors derived from Sibyll 2.1 simulations, correction factors were also derived by applying the neural network to QGSJet-II.04 and EPOS-LHC simulations. In this way, results can be derived from experimental data under different model assumptions.

3.4 Systematic uncertainties

The systematic uncertainties in this analysis arise from several sources. The detector uncertainties are those described in Ref. [13], however, with a more conservative value of 10% for the uncertainty on the DOM efficiency. Other uncertainties relevant for the in-ice detector are related

to the scattering and absorption of Cherenkov photons in the Antarctic ice. These are the dominant uncertainties on the final result. For IceTop, the uncertainties are related to the snow accumulation on the detector and the calibration of the charge unit (vertical equivalent muon or VEM).

The statistical uncertainties derived on the correction factors (see Fig. 3) are also included as a systematic uncertainty on the final result.

4. Results

The average multiplicity of muons above 500 GeV, derived from one year of experimental data under the assumption of the hadronic interaction models Sibyll 2.1, QGSJet-II.04, and EPOS-LHC, is presented in Fig. 5 (left). The results for each model are shown together with predictions from simulations based on the corresponding model. In order to visualize the composition implied by the measurements in more detail, they are plotted by scaling them according to the predictions, follwing Eq. (1). This is shown in Fig. 5 (right), compared to expectations from the cosmic-ray flux models GSF [15], GST [16], and H3a [17]. Although the result obtained using EPOS-LHC indicates

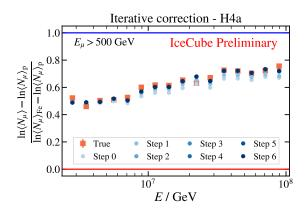


Figure 4: Example of the iterative correction procedure applied to simulation weighted according to the H4a composition model. "Step 0" shows $\langle N_{\mu} \rangle$ obtained after applying the neural network reconstructions and obtaining the average value in each bin. After several steps of applying the correction, updating the correction factor in each step as described in Section 3.3, $\langle N_{\mu} \rangle$ can be seen to converge to values consistent with the true values in the simulation.

a composition which is consistently heavier than those obtained with Sibyll 2.1 and QGSJet-II.04, all results are in agreement with expectations from simulations within uncertainties.

It is of interest to compare the high-energy muon result presented here to the GeV muon density measurement performed with IceTop alone in the same primary energy range, as presented in Ref. [4]. The composition interpretation of the GeV and TeV muon results should be consistent if the simulations give an accurate description of EAS. This is the case for the results obtained with Sibyll 2.1. For the post-LHC models QGSJet-II.04 and EPOS-LHC, however, a tension is observed as a result of their increased number of GeV muons compared to Sibyll 2.1, indicating a very light mass composition. In addition, indications of a discrepancy between the muon measurements for Sibyll 2.1 and a shower observable related to the IceTop LDF have been observed in Ref. [5].

5. Conclusion

We have presented a first measurement of the multiplicity of TeV muons in near-vertical EAS with energies ranging from 2.5 PeV to 100 PeV with the IceTop and IceCube detectors. The results agree within uncertainties with predictions from simulations for all hadronic interaction models considered, i.e. Sibyll 2.1, QGSJet-II.04, and EPOS-LHC. Discrepancies are observed with the measurement of the GeV muon density with IceTop for QGSJet-II.04 and EPOS-LHC, suggesting these models do not adequately describe the experimental data in this energy range.

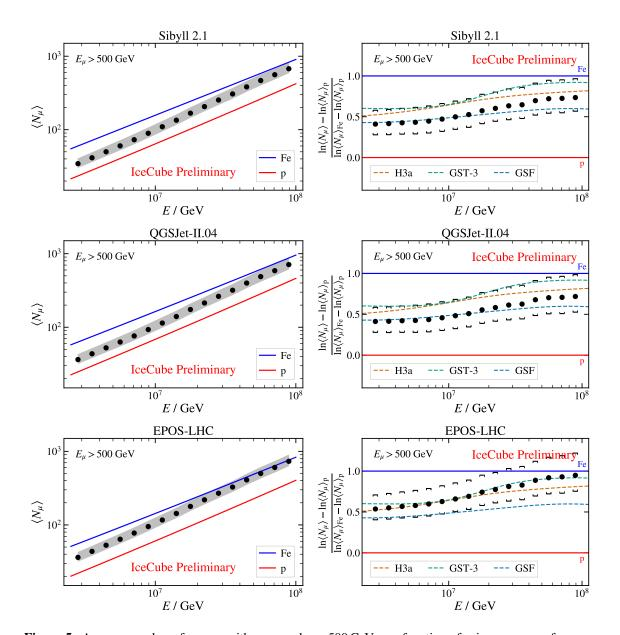


Figure 5: Average number of muons with energy above 500 GeV as a function of primary energy for near-vertical EAS, obtained from experimental data using the hadronic interaction models Sibyll 2.1, QGSJet-II.04, and EPOS-LHC. Plots also show predictions from proton and iron simulations based on the same models. The figures on the right show the corresponding z-values (Eq. (1)), with expectations from cosmic-ray flux models for comparison. Bands and brackets indicate the total systematic uncertainty, error bars are plotted for the statistical uncertainties but are smaller than the marker size.

Future improvements in this analysis will decrease the systematic uncertainties related to the ice model [18] and push the analysis to higher primary energies. Together with improvements in low-energy muon measurements, such as the event-by-event approach explored in Ref. [19], the spectral information obtained from combined muon measurements with IceTop and IceCube will be able to provide even more stringent constraints on muon production in EAS [20]. An improved description of high-energy hadronic interactions is not only crucial for the interpretation of cosmic-ray measurements, but also benefits other domains of particle astrophysics, such as measurements of astrophysical neutrinos and gamma rays [21].

References

- [1] EAS-MSU, IceCube, KASCADE-Grande, NEVOD-DECOR, Pierre Auger, SUGAR, Telescope Array, Yakutsk EAS Array Collaborations, H.P. Dembinski et al. EPJ Web Conf. 210 (2019) 02004.
- [2] J. Albrecht et al. Astrophys. Space Sci. 367 no. 3, (2022) 27.
- [3] IceCube Collaboration, M. G. Aartsen et al. JINST 12 no. 03, (2017) P03012.
- [4] IceCube Collaboration, R. Abbasi et al. Phys. Rev. D 106 no. 3, (2022) 032010.
- [5] **IceCube** Collaboration, S. Verpoest et al. PoS **ICRC2021** (2021) 357.
- [6] IceCube Collaboration, S. Verpoest PoS ECRS (2023) 074.
- [7] D. Heck, J. Knapp, J. N. Capdevielle, G. Schatz, and T. Thouw.
- [8] E.-J. Ahn, R. Engel, T. K. Gaisser, P. Lipari, and T. Stanev *Phys. Rev. D* **80** (2009) 094003.
- [9] S. Ostapchenko *Phys. Rev. D* **83** (2011) 014018.
- [10] T. Pierog, I. Karpenko, J. M. Katzy, E. Yatsenko, and K. Werner *Phys. Rev. C* 92 no. 3, (2015) 034906.
- [11] IceCube Collaboration, R. Abbasi et al. Nucl. Instrum. Meth. A 700 (2013) 188–220.
- [12] **IceCube** Collaboration, M. G. Aartsen *et al. JINST* **9** (2014) P03009.
- [13] **IceCube** Collaboration, M. G. Aartsen et al. Phys. Rev. D **100** no. 8, (2019) 082002.
- [14] J. Matthews Astropart. Phys. 22 (2005) 387–397.
- [15] H. P. Dembinski, R. Engel, A. Fedynitch, T. Gaisser, F. Riehn, and T. Stanev *PoS* ICRC2017 (2018) 533.
- [16] T. K. Gaisser, T. Stanev, and S. Tilav Front. Phys. (Beijing) 8 (2013) 748–758.
- [17] T. K. Gaisser Astropart. Phys. 35 (2012) 801–806.
- [18] IceCube Collaboration, M. Rongen and D. Chirkin JINST 16 no. 09, (2021) C09014.
- [19] **IceCube** Collaboration, M. Weyrauch *PoS* **ICRC2023** (these proceedings) 357.
- [20] F. Riehn, R. Engel, A. Fedynitch, T. K. Gaisser, and T. Stanev *Phys. Rev. D* 102 no. 6, (2020) 063002.
- [21] A. Coleman et al. Astropart. Phys. 149 (2023) 102819.

Full Author List: IceCube Collaboration

R. Abbasi¹⁷, M. Ackermann⁶³, J. Adams¹⁸, S. K. Agarwalla⁴⁰, ⁶⁴, J. A. Aguilar¹², M. Ahlers²², J.M. Alameddine²³, N. M. Amin⁴⁴, K. Andeen⁴², G. Anton²⁶, C. Argüelles¹⁴, Y. Ashida⁵³, S. Athanasiadou⁶³, S. N. Axani⁴⁴, X. Bai⁵⁰, A. Balagopal V.⁴⁰, M. Baricevic⁴⁰, S. W. Barwick³⁰, V. Basu⁴⁰, R. Bay⁸, J. J. Beatty²⁰, ²¹, J. Becker Tjus¹¹, ⁶⁵, J. Beise⁶¹, C. Bellenghi²⁷, C. Benning¹, S. BenZvi⁵², D. Berley¹⁹, E. Bernardini⁴⁸, D. Z. Besson³⁶, E. Blaufuss¹⁹, S. Blot⁶³, F. Bontempo³¹, J. Y. Book¹⁴, C. Boscolo Meneguolo⁴⁸, S. Böser⁴¹, O. Botner⁶¹, J. Böttcher¹, E. Bourbeau²², J. Braun⁴⁰, B. Brinson⁶, J. Brostean-Kaiser⁶³, R. T. Burley², R. S. Busse⁴³, D. Butterfield⁴⁰, M. A. Campana⁴⁹, K. Carloni¹⁴, E. G. Carnie-Bronca², S. Chattopadhyay^{40, 64}, N. Chau¹², C. Chen⁶, Z. Chen⁵⁵, D. Chirkin⁴⁰, S. Choi⁵⁶, B. A. Clark¹⁹, L. Classen⁴³, A. Coleman⁶¹, G. H. Collin¹⁵, A. Connolly²⁰, ²¹, J. M. Conrad¹⁵, P. Coppin¹³, P. Correa¹³, D. F. Cowen⁵⁹, ⁶⁰, P. Dave⁶, C. De Clercq¹³, J. J. DeLaunay⁵⁸, D. Delgado¹⁴, S. Deng¹, K. Deoskar⁵⁴, A. Desai⁴⁰, P. Desiati⁴⁰, K. D. de Vries¹³, G. de Wasseige³⁷, T. DeYoung²⁴, A. Diaz¹⁵, J. C. Díaz-Vélez⁴⁰, M. Dittmer⁴³, A. Domi²⁶, H. Dujmovic⁴⁰, M. A. DuVernois⁴⁰, T. Ehrhardt⁴¹, P. Eller²⁷, E. Ellinger⁶², S. El Mentawi¹, D. Elsässer²³, R. Engel^{31, 32}, H. Erpenbeck⁴⁰, J. Evans¹⁹, P. A. Evenson⁴⁴, K. L. Fan¹⁹, K. Fang⁴⁰, K. Farrag¹⁶, A. R. Fazely⁷, A. Fedynitch⁵⁷, N. Feigl¹⁰, S. Fiedlschuster²⁶, C. Finley⁵⁴, L. Fischer⁶³, D. Fox⁵⁹, A. Franckowiak¹¹, A. Fritz⁴¹, P. Fürst¹, J. Gallagher³⁹, E. Ganster¹, A. Garcia¹⁴, L. Gerhardt⁹, A. Ghadimi⁵⁸, C. Glaser⁶¹, T. Glauch²⁷, T. Glüsenkamp^{26, 61}, N. Goehlke³², J. G. Gonzalez⁴⁴, S. Goswami⁵⁸, D. Grant²⁴, S. J. Gray¹⁹, O. Gries¹, S. Griffin⁴⁰, S. Griswold⁵², K. M. Groth²², C. Günther¹, P. Gutjahr²³, C. Haack²⁶, A. Hallgren⁶¹, R. Halliday²⁴, L. Halve¹, F. Halzen⁴⁰, H. Hamdaoui⁵⁵, M. Ha Minh²⁷, K. Hanson⁴⁰, J. Hardin¹⁵, A. A. Harnisch²⁴, P. Hatch³³, A. Haungs³¹, K. Helbing⁶², J. Hellrung¹¹, F. Henningsen²⁷, L. Heuermann¹, N. Heyer⁶¹, S. Hickford⁶², A. Hidvegi⁵⁴, C. Hill¹⁶, G. C. Hill², K. D. Hoffman¹⁹, S. Hori⁴⁰, K. Hoshina^{40, 66}, W. Hou³¹, T. Huber³¹, K. Hultqvist⁵⁴, M. Hünnefeld²³, R. Hussain⁴⁰, K. Hymon²³, S. In⁵⁶, A. Ishihara¹⁶, M. Jacquart⁴⁰, O. Janik¹, M. Jansson⁵⁴, G. S. Japaridze⁵, M. Jeong⁵⁶, M. Jin¹⁴, B. J. P. Jones⁴, D. Kang³¹, W. Kang⁵⁶, X. Kang⁴⁹, A. Kappes⁴³, D. Kappesser⁴¹, L. Kardum²³, T. Karg⁶³, M. Karl²⁷, A. Karle⁴⁰, U. Katz²⁶, M. Kauer⁴⁰, J. L. Kelley⁴⁰, A. Khatee Zathul⁴⁰, A. Kheirandish^{34, 35}, J. Kiryluk⁵⁵, S. R. Klein^{8, 9}, A. Kochocki²⁴, R. Koirala⁴⁴, H. Kolanoski¹⁰, T. Kontrimas²⁷, L. Köpke⁴¹, C. Kopper²⁶, D. J. Koskinen²², P. Koundal³¹, M. Kovacevich⁴⁹, M. Kowalski^{10, 63}, T. Kozynets²², J. Krishnamoorthi^{40, 64}, K. Kruiswijk³⁷, E. Krupczak²⁴, A. Kumar⁶³, E. Kun¹¹, N. Kurahashi⁴⁹, N. Lad⁶³, C. Lagunas Gualda⁶³, M. Lamoureux³⁷, M. J. Larson¹⁹, S. Latseva¹, F. Lauber⁶², J. P. Lazar^{14, 40}, J. W. Lee⁵⁶, K. Leonard DeHolton⁶⁰, A. Leszczyńska⁴⁴, M. Lincetto¹¹, Q. R. Liu⁴⁰, M. Liubarska²⁵, E. Lohfink⁴¹, C. Love⁴⁹, C. J. Lozano Mariscal⁴³, L. Lu⁴⁰, F. Lucarelli²⁸, W. Luszczak^{20, 21}, Y. Lyu^{8, 9}, J. Madsen⁴⁰, K. B. M. Mahn²⁴, Y. Makino⁴⁰, E. Manao²⁷, S. Mancina^{40, 48}, W. Marie Sainte⁴⁰, I. C. Mariş¹², S. Marka⁴⁶, Z. Marka⁴⁶, M. Marsee⁵⁸, I. Martinez-Soler¹⁴, R. Maruyama⁴⁵, F. Mayhew²⁴, T. McElroy²⁵, F. McNally³⁸, J. V. Mead²², K. Meagher⁴⁰, S. Mechbal⁶³, A. Medina²¹, M. Meier¹⁶, Y. Merckx¹³, L. Merten¹¹, J. Micallef²⁴, J. Mitchell⁷, T. Montaruli²⁸, R. W. Moore²⁵, Y. Morii¹⁶, R. Morse⁴⁰, M. Moulai⁴⁰, T. Mukherjee³¹, R. Naab⁶³, R. Nagai¹⁶, M. Nakos⁴⁰, U. Naumann⁶², J. Necker⁶³, A. Negi⁴, M. Neumann⁴³, H. Niederhausen²⁴, M. U. Nisa²⁴, A. Noell¹, A. Novikov⁴⁴, S. C. Nowicki²⁴, A. Obertacke Pollmann¹⁶, V. O'Dell⁴⁰, M. Oehler³¹, B. Oeyen²⁹, A. Olivas¹⁹, R. Ørsøe²⁷, J. Osborn⁴⁰, E. O'Sullivan⁶¹, H. Pandya⁴⁴, N. Park³³, G. K. Parker⁴, E. N. Paudel⁴⁴, L. Paul^{42, 50}, C. Pérez de los Heros⁶¹, J. Peterson⁴⁰, S. Philippen¹, A. Pizzuto⁴⁰, M. Plum⁵⁰, A. Pontén⁶¹, Y. Popovych⁴¹, M. Prado Rodriguez⁴⁰, B. Pries²⁴, R. Procter-Murphy¹⁹, G. T. Przybylski⁹, C. Raab³⁷, J. Rack-Helleis⁴¹, K. Rawlins³, Z. Rechav⁴⁰, A. Rehman⁴⁴, P. Reichherzer¹¹, G. Renzi¹², E. Resconi²⁷, S. Reusch⁶³, W. Rhode²³, B. Riedel⁴⁰, A. Rifaie¹, E. J. Roberts², S. Robertson⁸, 9, S. Rodan⁵⁶, G. Roellinghoff⁵⁶, M. Rongen²⁶, C. Rott⁵³, 56, T. Ruhe²³, L. Ruohan²⁷, D. Ryckbosch²⁹, I. Safa¹⁴, ⁴⁰, J. Saffer³², D. Salazar-Gallegos²⁴, P. Sampathkumar³¹, S. E. Sanchez Herrera²⁴, A. Sandrock⁶², M. Santander⁵⁸, S. Sarkar²⁵, S. Sarkar⁴⁷, J. Savelberg¹, P. Savina⁴⁰, M. Schaufel¹, H. Schieler³¹, S. Schindler²⁶, L. Schlickmann¹, B. Schlüter⁴³, F. Schlüter¹², N. Schmeisser⁶², T. Schmidt¹⁹, J. Schneider²⁶, F. G. Schröder³¹, ⁴⁴, L. Schumacher²⁶, G. Schwefer¹, S. Sclafani¹⁹, D. Seckel⁴⁴, M. Seikh³⁶, S. Seunarine⁵¹, R. Shah⁴⁹, A. Sharma⁶¹, S. Shefali³², N. Shimizu¹⁶, M. Silva⁴⁰, B. Skrzypek¹⁴, B. Smithers⁴, R. Snihur⁴⁰, J. Soedingrekso²³, A. Søgaard²², D. Soldin³², P. Soldin¹, G. Sommani¹¹, C. Spannfellner²⁷, G. M. Spiczak⁵¹, C. Spiering⁶³, M. Stamatikos²¹, T. Stanev⁴⁴, T. Stezelberger⁹, T. Stürwald⁶², T. Stuttard²², G. W. Sullivan¹⁹, I. Taboada⁶, S. Ter-Antonyan⁷, M. Thiesmeyer¹, W. G. Thompson¹⁴, J. Thwaites⁴⁰, S. Tilav⁴⁴, K. Tollefson²⁴, C. Tönnis⁵⁶, S. Toscano¹², D. Tosi⁴⁰, A. Trettin⁶³, C. F. Tung⁶, R. Turcotte³¹, J. P. Twagirayezu²⁴, B. Ty⁴⁰, M. A. Unland Elorrieta⁴³, A. K. Upadhyay^{40, 64}, K. Upshaw⁷, N. Valtonen-Mattila⁶¹, J. Vandenbroucke⁴⁰, N. van Eijndhoven¹³, D. Vannerom¹⁵, J. van Santen⁶³, J. Vara⁴³, J. Veitch-Michaelis⁴⁰, M. Venugopal³¹, M. Vereecken³⁷, S. Verpoest⁴⁴, D. Veske⁴⁶, A. Vijai¹⁹, C. Walck⁵⁴, C. Weaver²⁴, P. Weigel¹⁵, A. Weindl³¹, J. Weldert⁶⁰, C. Wendt⁴⁰, J. Werthebach²³, M. Weyrauch³¹, N. Whitehorn²⁴, C. H. Wiebusch¹, N. Willey²⁴, D. R. Williams⁵⁸, L. Witthaus²³, A. Wolf¹, M. Wolf²⁷, G. Wrede²⁶, X. W. Xu⁷, J. P. Yanez²⁵, E. Yildizci⁴⁰, S. Yoshida¹⁶, R. Young³⁶, F. Yul⁴, S. Yu²⁴, T. Yuan⁴⁰, Z. Zhang⁵⁵, P. Zhelnin¹⁴, M. Zimmerman⁴⁰

¹ III. Physikalisches Institut, RWTH Aachen University, D-52056 Aachen, Germany

² Department of Physics, University of Adelaide, Adelaide, 5005, Australia

³ Dept. of Physics and Astronomy, University of Alaska Anchorage, 3211 Providence Dr., Anchorage, AK 99508, USA

⁴ Dept. of Physics, University of Texas at Arlington, 502 Yates St., Science Hall Rm 108, Box 19059, Arlington, TX 76019, USA

⁵ CTSPS, Clark-Atlanta University, Atlanta, GA 30314, USA

⁶ School of Physics and Center for Relativistic Astrophysics, Georgia Institute of Technology, Atlanta, GA 30332, USA

⁷ Dept. of Physics, Southern University, Baton Rouge, LA 70813, USA

⁸ Dept. of Physics, University of California, Berkeley, CA 94720, USA

⁹ Lawrence Berkeley National Laboratory, Berkeley, CA 94720, USA

 $^{^{\}rm 10}$ Institut für Physik, Humboldt-Universität zu Berlin, D-12489 Berlin, Germany

¹¹ Fakultät für Physik & Astronomie, Ruhr-Universität Bochum, D-44780 Bochum, Germany

¹² Université Libre de Bruxelles, Science Faculty CP230, B-1050 Brussels, Belgium

- ¹³ Vrije Universiteit Brussel (VUB), Dienst ELEM, B-1050 Brussels, Belgium
- ¹⁴ Department of Physics and Laboratory for Particle Physics and Cosmology, Harvard University, Cambridge, MA 02138, USA
- ¹⁵ Dept. of Physics, Massachusetts Institute of Technology, Cambridge, MA 02139, USA
- ¹⁶ Dept. of Physics and The International Center for Hadron Astrophysics, Chiba University, Chiba 263-8522, Japan
- ¹⁷ Department of Physics, Loyola University Chicago, Chicago, IL 60660, USA
- ¹⁸ Dept. of Physics and Astronomy, University of Canterbury, Private Bag 4800, Christchurch, New Zealand
- ¹⁹ Dept. of Physics, University of Maryland, College Park, MD 20742, USA
- ²⁰ Dept. of Astronomy, Ohio State University, Columbus, OH 43210, USA
- ²¹ Dept. of Physics and Center for Cosmology and Astro-Particle Physics, Ohio State University, Columbus, OH 43210, USA
- ²² Niels Bohr Institute, University of Copenhagen, DK-2100 Copenhagen, Denmark
- ²³ Dept. of Physics, TU Dortmund University, D-44221 Dortmund, Germany
- ²⁴ Dept. of Physics and Astronomy, Michigan State University, East Lansing, MI 48824, USA
- ²⁵ Dept. of Physics, University of Alberta, Edmonton, Alberta, Canada T6G 2E1
- ²⁶ Erlangen Centre for Astroparticle Physics, Friedrich-Alexander-Universität Erlangen-Nürnberg, D-91058 Erlangen, Germany
- ²⁷ Technical University of Munich, TUM School of Natural Sciences, Department of Physics, D-85748 Garching bei München, Germany
- ²⁸ Département de physique nucléaire et corpusculaire, Université de Genève, CH-1211 Genève, Switzerland
- ²⁹ Dept. of Physics and Astronomy, University of Gent, B-9000 Gent, Belgium
- ³⁰ Dept. of Physics and Astronomy, University of California, Irvine, CA 92697, USA
- ³¹ Karlsruhe Institute of Technology, Institute for Astroparticle Physics, D-76021 Karlsruhe, Germany
- ³² Karlsruhe Institute of Technology, Institute of Experimental Particle Physics, D-76021 Karlsruhe, Germany
- ³³ Dept. of Physics, Engineering Physics, and Astronomy, Queen's University, Kingston, ON K7L 3N6, Canada
- ³⁴ Department of Physics & Astronomy, University of Nevada, Las Vegas, NV, 89154, USA
- ³⁵ Nevada Center for Astrophysics, University of Nevada, Las Vegas, NV 89154, USA
- ³⁶ Dept. of Physics and Astronomy, University of Kansas, Lawrence, KS 66045, USA
- ³⁷ Centre for Cosmology, Particle Physics and Phenomenology CP3, Université catholique de Louvain, Louvain-la-Neuve, Belgium
- ³⁸ Department of Physics, Mercer University, Macon, GA 31207-0001, USA
- ³⁹ Dept. of Astronomy, University of Wisconsin-Madison, Madison, WI 53706, USA
- ⁴⁰ Dept. of Physics and Wisconsin IceCube Particle Astrophysics Center, University of Wisconsin–Madison, Madison, WI 53706, USA
- ⁴¹ Institute of Physics, University of Mainz, Staudinger Weg 7, D-55099 Mainz, Germany
- ⁴² Department of Physics, Marquette University, Milwaukee, WI, 53201, USA
- ⁴³ Institut für Kernphysik, Westfälische Wilhelms-Universität Münster, D-48149 Münster, Germany
- ⁴⁴ Bartol Research Institute and Dept. of Physics and Astronomy, University of Delaware, Newark, DE 19716, USA
- ⁴⁵ Dept. of Physics, Yale University, New Haven, CT 06520, USA
- ⁴⁶ Columbia Astrophysics and Nevis Laboratories, Columbia University, New York, NY 10027, USA
- ⁴⁷ Dept. of Physics, University of Oxford, Parks Road, Oxford OX1 3PU, United Kingdom
- ⁴⁸ Dipartimento di Fisica e Astronomia Galileo Galilei, Università Degli Studi di Padova, 35122 Padova PD, Italy
- ⁴⁹ Dept. of Physics, Drexel University, 3141 Chestnut Street, Philadelphia, PA 19104, USA
- ⁵⁰ Physics Department, South Dakota School of Mines and Technology, Rapid City, SD 57701, USA
- ⁵¹ Dept. of Physics, University of Wisconsin, River Falls, WI 54022, USA
- ⁵² Dept. of Physics and Astronomy, University of Rochester, Rochester, NY 14627, USA
- ⁵³ Department of Physics and Astronomy, University of Utah, Salt Lake City, UT 84112, USA
- ⁵⁴ Oskar Klein Centre and Dept. of Physics, Stockholm University, SE-10691 Stockholm, Sweden
- ⁵⁵ Dept. of Physics and Astronomy, Stony Brook University, Stony Brook, NY 11794-3800, USA
- ⁵⁶ Dept. of Physics, Sungkyunkwan University, Suwon 16419, Korea
- ⁵⁷ Institute of Physics, Academia Sinica, Taipei, 11529, Taiwan
- ⁵⁸ Dept. of Physics and Astronomy, University of Alabama, Tuscaloosa, AL 35487, USA
- ⁵⁹ Dept. of Astronomy and Astrophysics, Pennsylvania State University, University Park, PA 16802, USA
- ⁶⁰ Dept. of Physics, Pennsylvania State University, University Park, PA 16802, USA
- ⁶¹ Dept. of Physics and Astronomy, Uppsala University, Box 516, S-75120 Uppsala, Sweden
- ⁶² Dept. of Physics, University of Wuppertal, D-42119 Wuppertal, Germany
- ⁶³ Deutsches Elektronen-Synchrotron DESY, Platanenallee 6, 15738 Zeuthen, Germany
- ⁶⁴ Institute of Physics, Sachivalaya Marg, Sainik School Post, Bhubaneswar 751005, India
- ⁶⁵ Department of Space, Earth and Environment, Chalmers University of Technology, 412 96 Gothenburg, Sweden
- ⁶⁶ Earthquake Research Institute, University of Tokyo, Bunkyo, Tokyo 113-0032, Japan

Acknowledgements

The authors gratefully acknowledge the support from the following agencies and institutions: USA – U.S. National Science Foundation-Office of Polar Programs, U.S. National Science Foundation-Physics Division, U.S. National Science Foundation-EPSCoR, Wisconsin Alumni Research Foundation, Center for High Throughput Computing (CHTC) at the University of Wisconsin–Madison, Open Science

Grid (OSG), Advanced Cyberinfrastructure Coordination Ecosystem: Services & Support (ACCESS), Frontera computing project at the Texas Advanced Computing Center, U.S. Department of Energy-National Energy Research Scientific Computing Center, Particle astrophysics research computing center at the University of Maryland, Institute for Cyber-Enabled Research at Michigan State University, and Astroparticle physics computational facility at Marquette University; Belgium – Funds for Scientific Research (FRS-FNRS and FWO), FWO Odysseus and Big Science programmes, and Belgian Federal Science Policy Office (Belspo); Germany – Bundesministerium für Bildung und Forschung (BMBF), Deutsche Forschungsgemeinschaft (DFG), Helmholtz Alliance for Astroparticle Physics (HAP), Initiative and Networking Fund of the Helmholtz Association, Deutsches Elektronen Synchrotron (DESY), and High Performance Computing cluster of the RWTH Aachen; Sweden – Swedish Research Council, Swedish Polar Research Secretariat, Swedish National Infrastructure for Computing (SNIC), and Knut and Alice Wallenberg Foundation; European Union – EGI Advanced Computing for research; Australia – Australian Research Council; Canada – Natural Sciences and Engineering Research Council of Canada, Calcul Québec, Compute Ontario, Canada Foundation for Innovation, WestGrid, and Compute Canada; Denmark – Villum Fonden, Carlsberg Foundation, and European Commission; New Zealand – Marsden Fund; Japan – Japan Society for Promotion of Science (JSPS) and Institute for Global Prominent Research (IGPR) of Chiba University; Korea – National Research Foundation of Korea (NRF); Switzerland – Swiss National Science Foundation (SNSF); United Kingdom – Department of Physics, University of Oxford.